Pecyn Dogfennau



sirgar.llyw.cymru carmarthenshire.gov.wales

DYDD MERCHER, 27 MEDI 2023

AT: HOLL AELODAU Y PWYLLGOR CRAFFU IECHYD A GWASANAETHAU CYMDEITHASOL

YR WYF DRWY HYN YN EICH GALW I FYNYCHU CYFARFOD O'R PWYLLGOR CRAFFU IECHYD A GWASANAETHAU CYMDEITHASOL A GYNHELIR YN SIAMBR - NEUADD Y SIR, CAERFYRDDIN. SA31 1JP AC O BELL AM 10.00 YB DYDD MERCHER, 4YDD HYDREF, 2023 ER MWYN CYFLAWNI'R MATERION A AMLINELLIR AR YR AGENDA SYDD YNGHLWM

Wendy Walters

PRIF WEITHREDWR

wyddog Democrataidd: Emma Bryer		
Ffôn (llinell uniongyrchol):	ôn (Ilinell uniongyrchol): 01267 224029	
E-Bost: ebryer@sirgar.gov.uk		
Cyfarfod aml-leoliad yw hwn. Gall aelodau'r pwyllgor fynychu'n bersonol yn y lleoliad a nodir uchod neu o bell drwy'r ddolen Zoom a ddarperir ar wahân.		
Gellir gwylio'r cyfarfod ar wefan y cyngor drwy'r ddolen canlynol:-		
https://carmarthenshire.public-i.tv/core/portal/home		

Wendy Walters Prif Weithredwr, Chief Executive, Neuadd y Sir, Caerfyrddin. SA31 1JP County Hall, Carmarthen. SA31 1JP

PWYLLGOR CRAFFU IECHYD A GWASANAETHAU CYMDEITHASOL

GRŴP PLAID CYMRU- 7 Members

Cyng. Gareth John (Cadeirydd)

Cyng. Bryan Davies

Cyng. Karen Davies

Cyng. Alex Evans

Cyng. Meinir James

Cyng. Hefin Jones

Cyng. Denise Owen

GRŴP LLAFUR - 4 Members

Cyng. Michelle Donoghue

Cyng. Rob Evans

Cyng. Philip Warlow

Cyng. Janet Williams

GRŴP ANNIBYNNOL - 2 Members

Cyng. Louvain Roberts (Is-Gadeirydd)

Cyng. Fiona Walters

HEB GYSYLLTIAD 1 Members

Cyng. John Jenkins

AGENDA

1.	AMDDIHERKIADAR AM ARSENOLDER	
2.	DATGANIADAU O FUDDIANNAU PERSONOL GAN GYNNWYS UNRHYW CHWIPIAU PLEIDIAU A RODDIR MEWN YMATEB I UNRHYW EITEM AR YR AGENDA	
3.	CWESTIYNAU GAN Y CYHOEDD (NID OEDD DIM WEDI DOD I LAW)	
4.	ADRODDIAD BLYNYDDOL CYFARWYDDWR STATUDOL Y GWASANAETHAU CYMDEITHASOL 2022/23	5 - 40
5.	ADRODDIAD ALLDRO CYLLIDEB REFENIW 2022/23	41 - 56
6.	ADRODDIAD MONITRO CYLLIDEB CYFALAF A REFENIW 2023/24	57 - 78
7.	EITEMAU AR GYFER Y DYFODOL	79 - 102
8.	LLOFNODI YN GOFNOD CYWIR COFNODION Y CYFARFOD A	103 - 106

GYNHALIWYD AR 5ED GORFFENNAF, 2023



Eitem Rhif 4 PWYLLGOR CRAFFU – IECHYD A GWASANAETHAU CYMDEITHASOL

4 HYDREF 2023

PWNC:

ADRODDIAD BLYNYDDOL CYFARWYDDWR STATUDOL Y GWASANAETHAU CYMDEITHASOL 2022/23

Y Pwrpas:

Mae'n ofynnol yn statudol i'r Cyfarwyddwr Gwasanaethau Cymdeithasol adrodd yn flynyddol wrth y Cyngor ar berfformiad yr ystod gyfan o Wasanaethau Cymdeithasol a'r modd y cânt eu darparu, yn ogystal â chynlluniau ar gyfer eu gwella.

Hwn yw'r adroddiad blynyddol gan Gyfarwyddwr y Gwasanaethau Cymdeithasol ynghylch perfformiad ein Gwasanaethau Gofal Cymdeithasol yn y sir.

Mae'r adroddiad hwn yn rhoi cyfle i Aelodau gwestiynu'r cynnwys ac mae'n rhoi cyfle i'r Cyfarwyddwr Statudol ystyried unrhyw sylwadau a allai fod gan Aelodau etholedig ar gyfer y dyfodol. Dylid nodi mai adroddiad drafft yw hwn o hyd a bydd yn cael ei brawf ddarllen a'i ddiwygio ymhellach cyn ei gwblhau.

Ystyried y materion canlynol a chyflwyno sylwadau arnynt:

Adolygu ac asesu'r wybodaeth sydd yn yr Adroddiad er mwyn i'r Cyfarwyddwr Statudol y Gwasanaethau Cymdeithasol ystyried eu barn.

Y rhesymau:

Mae'r Cyfarwyddwr o'r farn bod craffu ar yr adroddiad hwn yn wleidyddol yn elfen bwysig yn y broses ddatblygu a bydd yn cael ei ddiwygio drwy gydol y gwahanol gamau cyn cyhoeddi'r adroddiad hwn yn derfynol yn ystod haf 2023.

Llunio barn am faterion sydd i'w cyflwyno gerbron y Cabinet / Cyngor i'w hystyried.

YR AELOD O'R BWRDD GWEITHREDOL SY'N GYFRIFOL AM Y PORTFFOLIO:-Y Cynghorydd J. Tremlett (Deiliad y Portffolio Iechyd a Gwasanaethau Cymdeithasol)

Y Gyfarwyddiaeth: Swyddi: Ffôn: 01267 224698

Cymunedau Cyfarwyddwr y Cyfeiriadau E-bost:

Gwasanaethau JakeMorgan@sirgar.gov.uk

Enw Pennaeth v Cymunedol

Gwasanaeth: Cymunedol (Cyfarwyddwr Statudol

Jake Morgan y Gwasanaethau Cymunedol)



EXECUTIVE SUMMARY

STATUTORY DIRECTOR OF SOCIAL CARE SERVICES' ANNUAL REPORT 2022/23

The Annual Report examines each Service area within Social Care and shows how service strategies, actions, targets and service risks will be addressed and delivered operationally by the service this year based on the approved budget.

The Annual Report (attached) comprises an overview provided by the Director of Social Services, which provides information on how we have performed in 2022/23 and an assessment on the future, together with our strategic priorities for 2023/24.

The Report links closely with the Directorate Business Plans for Community Services and Education & Children's Services departments.

Following publication of the report to the public (after it has been presented to full Council), Care Inspectorate Wales (CIW) and Welsh Government will complete their analysis and review of the report. There will be a formal meeting with CIW in October to discuss their analysis and proposed plan. This will be followed by an Annual Letter to Council in late November/early December, confirming their analysis and inspection plan. The process will link in closely with the Wales Programme for Improvement and the Annual Letter from the Wales Audit Office.

DETAILED REPORT ATTACHED?	YES



IMPLICATIONS

I confirm that other than those implications which have been agreed with the appropriate Directors / Heads of Service and are referred to in detail below, there are no other implications associated with this report:

Signed: Jake Morgan Director of Social Services

Policy, Crime & Disorder and Equalities	Legal	Finance	ICT	Risk Management Issues	Staffing Implications	Physical Assets
YES	YES	YES	YES	YES	YES	YES

1. Policy, Crime & Disorder and Equalities

The Annual Report will be an important contribution to the Council's Improvement Plan.

2. Legal

The Annual Report forms an important part of the statutory duties of the Director of Social Services:

"The Director will present to Council, publish and report on an annual statement of plans for performance and improvement"

3. Finance

There are no financial implications in the report. However, the report highlights some budget pressures which wil need to be considered in the budget setting process for 2024/2025.

4. ICT

The PIMS system will be used to provide evidence of the Annual Report. Comment is made in the body of the report as to the need to better integrate Health & Social Care IT.

5. Risk Management Issues

Key risks have been addressed in this report with a link to the departmental and corporate risk register.



6. Physical Assets

Physical assets are included in this report in relation to service delivery.

7. Staffing Implications

Staffing implications are included in this report.

CABINET MEMBER PORTFOLIO HOLDER(S) AWARE/CONSULTED

Include any observations here

YES

Section 100D Local Government Act, 1972 – Access to Information List of Background Papers used in the preparation of this report:

THERE ARE NONE.

Title of Document	File Ref No.	Locations that the papers are available for public inspection



Statutory Director of Social Services Annual Report

DRAFT 2022/23

Updated 04/09/23 -SS



sirgar.llyw.cymru carmarthenshire.gov.wales



Contents

Introduction	3
Overview	4
Adult Services	4
Children & Family Services	11
Direct Care Provision/Commissioned Care	19
Complaints and Compliments	23
Workforce	24
Welsh Language	29
Next Steps	30
Department's Management Structure	32

Dates of Officers and Political meetings

05/09/2023	DMT
07/09/2023	CMT
02/10/2023	PRE-Cabinet
04/10/2023	Scrutiny
16/10/2023	Pre Cabinet
30/10/2023	Cabinet
06/12/2023	Council

Introduction



This is my **tenth** annual report as Statutory Director of Social Services. Social Services is only a part of my corporate role. There is a statutory requirement for me to report on the performance annually to demonstrate the improvements and the significant challenges we faced during 2022/23. I also set our priorities for the current year 2023/24.

I am grateful for the council's support and commitment to Social Services as we face unprecedented workforce and demand pressures.

The inability to recruit sufficient Homecare, Residential Care and Social Work Staff reached a critical point in late 2022. In common with almost all authorities this led to long waiting lists for assessment and care. Since then, workforce initiatives including a care Academi, increased degree sponsorship and improving some terms and conditions have improved and stabilised the position in all areas. However, at the time of writing, we still face significant gaps in Homecare and Social Work.

The council faced significant financial pressures in 2022/23, we needed to deliver against a robust efficiency programme in Adult Services. Children & Family Services were well protected corporately albeit increased demand and costs create a significant challenge for the council this year as the number of looked after children continue to rise. Our prevention and demand management work along with many other initiatives in supporting us to work as efficiently as possible whilst we continue to strive to improve service user outcomes. The position for 2024/25 looks more challenging and key decisions may need to be made by the council to meet need in different ways.

Despite this performance remains good in most areas despite unprecedented levels of demand. In particular: We still have the lowest number of looked after children for our population in Wales; Our development of Supportive Living resources for adults with Mental Health and a learning disability is really transforming lives as this programme gathers pace; our Home-first service is reducing those needing long term care at pace and our development of in house resources to rebalance the market is on the cusp of delivering a range of new and innovative resources.

I would like to say a huge thank you to all Council staff who have worked incredibly hard throughout the year to deliver the services highlighted in this report. I have been so impressed by their dedication, patience and professionalism in the way they have risen to the huge challenges. I also want to express our sincere thanks to all our statutory partners, third sector and volunteers who have contributed so much to ensuring better outcomes for those who need our help most.

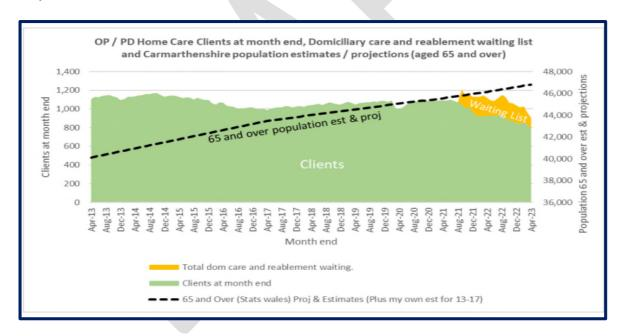
Jake Morgan, Statutory Director of Social Services

Overview

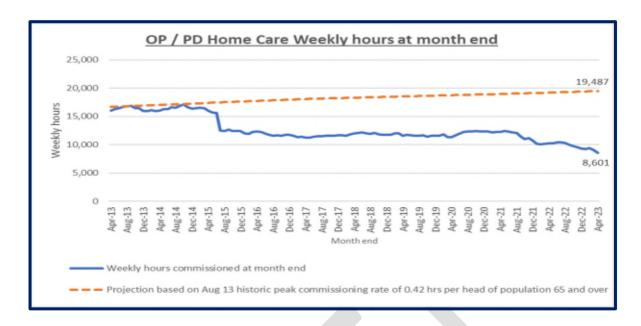
Adult Services

The last year has continued to present ongoing challenges for Adult Services. Similarly, to all Councils across the UK we have been grappling with the dual challenge of increased demand and complexity of those people who need our support as well as decreasing capacity to support them linked to the ongoing social care workforce crisis. In simple terms, we do not have enough social workers or Homecare staff to firstly assess all of those that require assessment and secondly support them once they have been assessed.

Homecare delivery has reduced to just over 9,000 hours a week due to the ongoing difficulties in recruiting and retaining sufficient numbers of care workers across sectors. This has inevitably led to waits for care with risk managed through careful triage and monitoring of people's needs. Greater emphasis on reablement, therapy led step down provision and supporting people in different ways such as Direct payments has led to a significant reduction in demand when considered against the growth in the number of older people in the county. The graph below illustrates the likely demand for homecare if we had continued with the same model of care:



Our efforts of smarter commissioning and contracting, a greater emphasis on early intervention, utilising technology and workforce better, more effective reablement and the introduction of direct payments has led to a striking long-term trend of halving the number of hours of homecare that has enabled us to stay manage provision whilst maintain a stable number of residential placements and retaining a sustainable budget. From being amongst the highest providers in Wales for Homecare we are now average when considered against our population. The graph below illustrates the 10 year trend of provision:

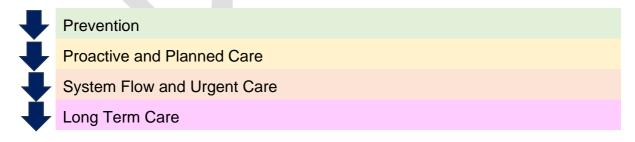


Note-The drop in 2015 reflected a new contracting model and a drop in the number of paid for hours not a drop in the number of care hours delivered.

Despite these efforts there is still a considerable waiting list of more than 100 people. However, had we not made these radical reforms over the last 10 years then we would have a waiting list of 500 people and spend of an additional £20,000,000 annually. This clearly illustrates how managing demand in this area is central to the overall financial health of the authority.

In *Older People and Physical Disability services* it has been demonstrated that working in partnership within our integrated management structure between Carmarthenshire County Council and the Local Health Board has been key. This partnership extends to Delta Wellbeing and our third sector partners who are critical to developing and delivering community preventative services as well as long-term care services.

Our strategic plan to manage demand is aligned to the development of pathways as follows:



Our priority has been to redesign these pathways of care to allow us to ensure our services are aligned to best support the population of Carmarthenshire as the population changes and the need grows at least at 3% a year.

Our key priority has been on keeping safe those waiting for care. This has been a strength of the service over the last year. We have maintained our robust approach

to triaging all referrals for social work assessments and prioritising those in greatest need. We continue to review those waiting for care, to ensure that needs have not changed and people remain safe through regular keeping in touch calls by dedicated Care and Support Coordinators in the teams. We also work with families to consider all options and are creative around how to meet support needs at home through a combination of informal and formal support.

We also continue to make best use of the care capacity we have by using the releasing time to care methodology to actively reduce care packages where appropriate and release hours to support others. The support of our Occupational Therapists in doing this is critical in using their expert knowledge to reduce the number of carers needed from 2 to 1. As part of the annual budget savings proposals, it was agreed that we would look to increase the capacity within the review team on an invest to save basis. This is allowing us to increase the pace at which we can do reviews, and consequently release more care hours to support others.

A dedicated meeting now takes place fortnightly to review all long hospital waits. This allows us to challenge and review and ensure that all options have been considered. This has had a considerable impact on reducing those with a long wait in hospital. In addition, there are twice weekly hospital escalation panels where all difficult cases are escalated and discussed. Waits for care in hospital remain in line with the long-term average with less than 10% of hospital capacity used for people waiting for care despite approximately 70% of the capacity of hospitals used for frail and elderly people. Whilst there is still more, we can do preventing admissions and reducing the length of stay will be key if we are to create more long bed capacity for planned hospital care. With record deficits in Health board budgets across Wales there is a very real risk that this could destabilise the implementation of initiatives that deliver medium- and long-term benefits in favour of short-term cost cutting.

To improve flow and reduce demand we have also recently changed our approach to how we deal with referrals when they come through Delta Wellbeing, our single point of access to community health and social care. All referrals are now being centrally triaged by a multi-disciplinary team of professionals, rather than being triaged in the 3 separate localities by individual professional teams. Whilst it is early days, this approach is starting to reduce the number of those waiting for social work assessment both by ensuring that referrals are directed to the correct place first and through identification of preventative/early intervention services which allow us to close down the referral at information and advice. At the time of writing the report the overall number of people waiting for assessment had reduced from a post pandemic peak of 450 to 200 and we were cautiously optimistic that this change in approach would effectively help us to manage demand. The numbers of people waiting for domiciliary care had also significantly decreased from just over 250 at its peak to just over 100 most of who are in the community.

Despite the challenges, there are a number of key achievements. Phase 1 of the Integrated Services Restructure is now complete, all Senior Managers are in post with only the Senior Delivery Manager for Prevention in the process of being recruited. This structure, the first for 9 years will provide the platform to deal with the continued challenges. This prevention post will support the Carmarthenshire

Prevention Board in clarifying its strategic intent in relation to prevention and help us to develop an action plan to address key gaps and ensure we retain a focus on long term goals as we navigate budget pressures in Health and the County Council.

Our award-winning Home First pilot whereby we triage all new referrals is helping to inform Phase 2 of the restructure. As a result, we are re- aligning our teams under the Senior Manager posts. We anticipate that Phase 2 will be complete by mid-Autumn. The Intermediate Care element of the Home First team is now fully embedded and is supporting people to leave hospital more quickly and starting to support people in crisis in the community to help keep them at home rather than admitted to hospital. This element of our changes is receiving national recognition.

Aligned to this service is Ty Pili Pala, our 14 bedded reablement unit within Llys Y Bryn Care Home which is providing excellent outcomes with 70% of those that use the service returning home with no formal ongoing care. We have also launched our integrated reablement service in partnership with Hywel Dda University Health Board. Whilst recruitment has been a challenge, 90% of those supported are now leaving the service with no long-term care arrangements needed. This is an outstanding example of a service improvement that improves outcomes and reduces costs that could not be delivered without such a strong integrated approach across health and social care.

Our day services for older people are now back up and running, following the enforced closure during the pandemic, and we are slowly growing the service to ensure that we can keep pace with demand. As people chose different models of care and support, we will reshape these services to reflect need.

This model of continuous improvement leaves me cautiously optimistic that the latest set of data continues to demonstrate that our innovative approaches are having the impact that we need to ensure that residents in Carmarthenshire who need it are supported at home in as timely a way as possible within a budget that is manageable in the short term. However, as the population grows it will be impossible to continue to absorb inflation in the sector (above 10% for most commissioned care) and the frail population growing annually by nearly 3% without substantial and sustained national investment in the care of older people.

Mental Health and Learning Disability services have continued their drive to develop a range of supported accommodation to reduce the reliance on expensive residential care. This improves outcomes and enable choice for individuals and promote their independence as more vulnerable people are able to live in our communities. This programme of work also impacts positively on the budget, by reducing over provision and cost in some cases. This ambitious programme of change slowed during the pandemic but is now progressing at pace. Several housing schemes have been opened with more to follow this year and approximately 20 individuals have stepped down from residential care.

Whilst the last year has been challenging, it has also brought opportunities, such as in day opportunities where we have had to adapt, provide less building based services with resources reshaped and remodelled to deliver care in the communities that people live.

Whilst the last year has been challenging, It has also brought opportunities, such as in day opportunities where we have had to adapt and provide less building-based services and provide activities and support people in different ways. This was always our intention. We have also been successful in increasing the use of technology to stay connected with people and this has proved very successful. We have developed several innovative projects to provide day opportunities for people with a Learning Disability including activities in collaboration with leisure. Moving forward we are also establishing a skills hub in Crosshands which will offer skill development and accredited training.

Last year the Council provided a significant investment in Mental Health Services, which will enable us to develop and deliver improved services. Unfortunately, despite the investment, we have been unable to recruit to the social work posts, so we are embarking on an ambitious programme to "grow our own", linked with development pathways for social care staff. More information is provided in the Workforce section of this report. We have however established a wellbeing pathway in the mental health teams with a dedicated resource focussing on early intervention and prevention. Whilst this is in its infancy it is already producing positive outcomes for individuals.

Demand for substance misuse services has increased since the pandemic. We have seen an increase in those presenting with Alcohol Related Brain Damage, so we are collaborating with colleagues in the Health Board and third sector to develop support pathways for individuals with this profile. This is also the case for individuals who have mental health and substance misuse issues.

Over the last year, similarly to older adults and physical disabilities, increased demand and complexity has been a consistent feature in all the Social Work teams. This includes our Learning Disability Teams who are responding to the impact of the pandemic on individuals and their families and our Substance Misuse Team who have seen increased complexities related to increased substance misuse.

In order to manage demand going forward it will be essential to ensure that we have a robust prevention strategy to provide advice, information, assistance, early intervention and rapid response to those in crisis. This will allow us to, wherever possible, help people to maintain their independence for as long as possible, and prevent unnecessary admissions to hospital and residential care. Person centred practice will be at the heart of everything we do, as well as supporting carers to continue in their caring role. We also work collaborating with our health partners, third sector and those who use services and their carers. We have carers champions in all teams withing Adult Social care, and all teams have either achieved or working towards their Investors in carers Awards. This collaborative approach is key in delivering our service objectives. Getting this right must be the services key focus in 2023/24.

These services are facing increasing demand that result in delays to providing the care people need when they need it. However strong professional leadership in the service leaves me confident that the service is managing the risk and developing the pathways of care to keep people safe and future proofing our services in times of increasing demand. However, the pace of delivery will need to increase if we are to

keep pace with rising demand and deliver a net decrease in the number of people with mental Health and Learning disabilities in residential care.

In relation to **Safeguarding of Adults**, we have seen an increase in safeguarding activity and an increase in the complexity of referrals, but performance is consistent, and we continue to deliver and continue to be held in high regard in relation to safeguarding and lead on many of the regional projects.

Carmarthenshire continues to lead regionally on strategic developments in relation to Violence Against Women, Domestic Abuse and Sexual Violence (VAWDASV)

Suicide and Self harm prevention is now a priority for the Safeguarding Board and Carmarthenshire Safeguarding Operational Group as we have seen incidents of suicide rise across the region. A regional group chaired by the Head of Adult Social Care continues to pilot an immediate multi agency response to suicide, this is being progressed on a local authority footprint to ensure we do all we can to respond to those in crisis.

I can confirm there is a robust process in place for responding to and managing professional concerns.

Corporate Safeguarding remains a priority. Corporate safeguarding are the areas outside of the core safeguarding work with vulnerable children and adults. In this area where work slowed during the pandemic key work has been developed by human resources to improve recruitment arrangements ensuring full compliance with our policy. Schools have been a priority area with new guidance and direction issued by the Director for Education and Children. A new policy will be launched in 2023 to ensure that corporate governance and reporting arrangements are strengthened. Moving forward Corporate Safeguarding will be contained in a dedicated annual report published in parallel with this annual report.

Technology Enabled Care

Supporting people at home with technology based care. The County Council's award winning arms length company Llesiant Delta Wellbeing is central in our approach to maximise the benefits and respond to fast developing approaches in health and social care monitoring and technology.

This distinctive time limited service puts the health and wellbeing of people at the centre of its multi-disciplinary operation. People, their relatives and health and social care professionals greatly value the care and support provided from a committed and knowledgeable manager and staff team.

Whilst the service delivers out of hours switchboard services for the council this is a tiny part of a service that has expanded from 45 members of staff to more than 150. Whilst it supplies a range of services to most counties in Wales its primary growth area in recent years has been to the people of Carmarthenshire and West Wales.

Delta provides our Information, Advice and Assistance service for adult social care providing a single point of contact for all enquiries. This year it is projected to handle

more than 20,000 calls through qualified call handlers. Performance has improved at effective preventative advice with more than 40% of calls now diverted.

In addition, DELTA makes more than 40,000 proactive monitoring calls to isolated and vulnerable people across West Wales. This is an increase of more than 25% on last year as more vulnerable people are found to benefit from the CONNECT programme of support. The CONNECT programme is also able to offer a responder service preventing ambulance calls and unnecessary admissions to hospital. The service is expected to deliver 5000 emergency calls in the next year with less than 8% of calls needing emergency service intervention. This service has further supported hospital discharge pathways by offering a bridging and monitoring service for up to 7 days following discharge. Over the next year we anticipate more than 600 discharges will be supported in this way.

All these functions are underpinned by monitoring technology that is fitted in people's homes. Carmarthenshire has been recognised as a UK leader in delivering technology enabled proactive care. Whilst we already support the monitoring of a range of health needs in the community, I am of the view that this area will expand and we are seeing growing interest and investment from the health sector. Through a partnership with the private sector I believe Delta will be amongst the first in Wales to digitise the technology in people's homes and will be well placed to support the health sector in the application of artificial intelligence in the delivery of diagnostics and treatment.

Case Study 2

Intermediate Care Multi-Disciplinary Team (Home First Team and Delta):

Mrs N is a 99 year old lady who lives alone, she is very independent albeit a little shaky on her feet when mobilising, otherwise does very well at home. During the early hours of a Wednesday morning her bed sensor was activated after 30 minutes of absence. The Community Response team were alerted and dispatched within 7 minutes of the activation coming through. The Response team arrived at the property 15 minutes later to find Mrs N on the floor in her bedroom.

After completing the ISTUMBLE assessment and taking the clinical observations, Mrs N was lifted from the floor. Mrs N experienced a bump to her head, but she refused for an ambulance to be called. Responders ensured she had her lifeline to hand, should she need assistance or if anything was to change and assisted Mrs N back to bed. The following morning the GP was notified of the fall and a home visit was arranged. The GP visited Mrs N and suggested she goes into hospital for a CT Scan to check her head injury, so contacted the Welsh Ambulance Service to arrange an ambulance. This was then picked up by the Community Response Manager at Delta Wellbeing and the Paramedic via the ICMDT (Home first team) and transport was arranged with Delta Wellbeing to take Mrs N into A&E. When Mrs N was ready to go home, A&E Discharge Teams contacted Delta Wellbeing to collect Mrs N and take her home. Community Responders then settled Mrs N in, made her comfortable and ensured she had her lifeline to hand, should she need any assistance.

Over the following 7 days, a welfare visit was arranged with Mrs N to ensure that she was coping well following her fall. Any concerns are then reported to the 'Home First' team for further triaging.

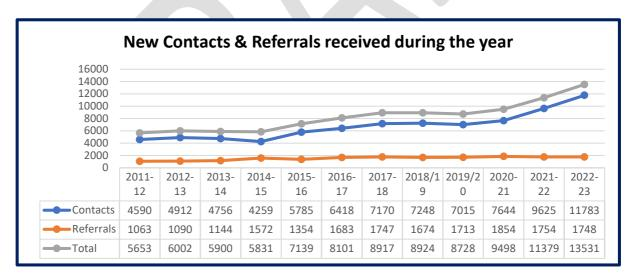
Tudalen 18

Children & Family Services

During 2022/23 Children & Family Services has seen a number of changes including a new Head of Children & Family Services Jan Coles who started in September 2022. This is only our fourth Head of Children's services in the last 28 years! 2023 will see also see most of the 3rd tier in the service retiring. This is something we have prepared for, and we anticipate a new structure will implemented in the Autumn of 2023 with new senior managers in place across much of the service.

We are rightly proud of our children and family services and the new team will retain our focus on ensuring our children are safe, keeping our looked after children numbers low and cared for locally whilst providing comprehensive family support and early intervention services.

As the service moves on from the COVID dominated years there are unprecedented pressures on the service. Our teams are increasingly seeing families who struggled during COVID and are now facing real hardship as the cost-of-living crisis hits the poorest families the hardest. As a result we have seen an increasing demand for our services and support and the number of contacts to the department continuing to rise. We ae dealing with more than 70% more referrals than we were 10 years ago and since the pandemic we have seen a huge rise in activity reported to the initial assessment teams and recorded as contacts in the graph below. This increase coupled with on-gong difficulties in recruiting social workers has all added to the challenges faced by Children & Family services teams.



Children & Family Services continue to embed a **relationship based systemic approach to delivering social work** in order to improve partnership working with families and increased engagement through assessment and in the provision of support, which in turn improves the well-being of children. The approach is also underpinned by Signs of Safety which allows the department to set goals in partnership with families which are achievable by them. The systemic approach is being introduced to more Teams across Children & Family services including the Child Assessment Teams. Feedback from families highlight these approaches help them feel valued and listened to. Training has been provided to newly recruited

social workers along with refresher training for more experienced staff to ensure we continue to strengthen our relationship based approach.

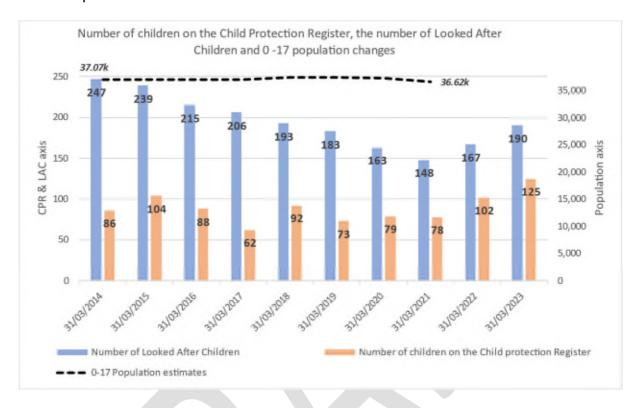
The Senior team report that the **Auditing of assessments and plans of care and support** has continued throughout the year to ensure they are developed in partnership with children and families. There is good evidence of direct work with children and the child's wishes and feelings regards their lived experiences and the support they are receiving. The assessments are also audited to ensure they reflect the five principles of the SSWBA, that families have a voice and control over intervention, focus on wellbeing, assessments and plans are co-produced with families and has a multi-agency approach. In addition, that families are provided with early intervention and preventative support to ensure they are supported earlier.

83% of new assessments completed during the year were completed within statutory timescales (within 42 working days). Although we have not met our internal target of 91% it is an acceptable result based on an approximate 'all Wales average figure' of 79% during 2021/22. Assessments are also dependent on the availability of relevant multi-agency professionals and family members which can result in some being completed outside of timescales. Assessments may require a longer period of time ensuring quality and meaningfulness to achieve better outcomes for the child. The continuous monitoring and auditing of Assessments allows feedback to teams on what improvements can be made and highlight any training needs for the service. The inability to fill social worker posts have also inevitably had an impact on our overall capacity. However, despite these added pressures we have continued to perform well.

The regional threshold and multi-agency child protection arrangements are continuing to work effectively ensuring early intervention and utilisation of preventative services to reduce the need for statutory involvement wherever possible. A regional Development Day was held in May last year facilitated by Gladys White OBE which was an opportunity for staff to consider legislation, guidance, and child protection practice across the region to ensure risks are understood and consistently applied. The day was well received as it enabled an opportunity for participants to consider best practice, understand the importance of effective risk assessments and a rich debate on how thresholds and risks are understood and applied and the roles of different agencies in contributing to assessing risks. Feedback highlighted the benefit of having time to reflect on the procedures and best practice examples, work alongside colleagues from different agencies, and provided assurance that arrangements are working effectively across the region. Threshold meetings continue to be held quarterly. The 'Right Help at the Right Time' framework launched in December. It includes a directory containing up to date, accessible information on the range of services available at various levels of need to assist professionals when deciding whether to refer to preventative or statutory services. It is available on the FIS website

Measure

Number of Looked After Children Number of children on the Child protection Register 0-17 Population estimates



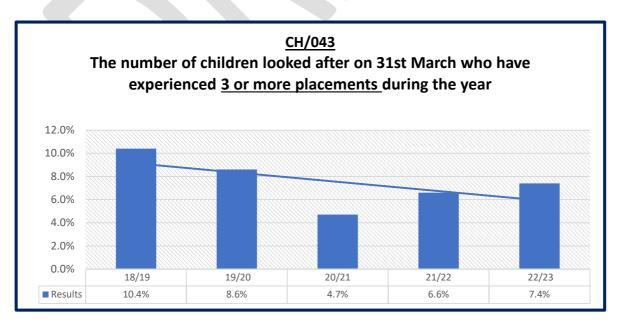
The number of children on the Child Protection Register has seen a significant rise this year (an increase of 22.5% since last year) and have continued to rise in 2023. Recent times have been particularly challenging for families whilst every effort has been made to maintain children at home for as long as possible where risks remain a concern through a robust child protection plan. Of those children placed on the Child Protection Register during the year, the number of children that were previously on the register in the last 12 months was low at 5.9% (9/153) and we are pleased to have performed better than our target of 7.8%. De-registrations and registrations are subject to multi-disciplinary case conferences. Children are subject to child protection planning and cases are closely monitored particularly where child protection concerns remain high. Early intervention is key to practice and the involvement of preventative services to reduce the need for children being subject to child protection plans. Childcare teams are supported by the Integrated Family Support Team (IFST), Edge of Care Team (EOC), and Family Intervention Team (FIT) who provide additional intensive support. Figures are scrutinised at the Audit and Evaluation Group. Further work will be completed this year to ensure we are operating with the optimum levels on the CP register. If these numbers are sustained then more capacity in Social Work teams will need to be considered.

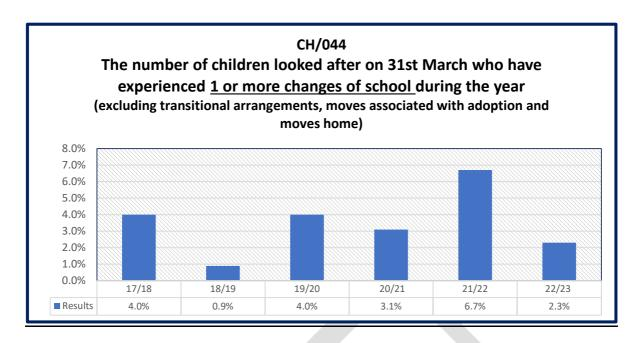
We have done all we can during the year to try and reduce the number of children becoming looked after, but despite this we have seen a sharp increase in the number of **looked after children**. Families have struggled in the aftermath of the pandemic compounded by the cost-of-living crisis which has added stress on families, issues

arising increasing risks in relation to abuse and neglect, and mental health. We continue to monitor and review all children where requests are made for accommodation through our accommodation panel and try to ensure alternative support options to care are considered through Edge of Care, IFST and Family Intervention Service and other preventative services. We are developing our parenting programmes to assist families and maintain children at home or rehabilitate them home following a period of foster care. We are in the process of reviewing our service in Edge of Care and IFST to develop further support to front line teams to ensure the right help at the right time is received to support families within the local community.

However, despite this work numbers have continued to rise above 200 and whilst this is still the lowest rate in Wales this is creating pressure on the budget and staffing resources which is a significant concern. Further work will be undertaken to consider what the detailed reasons are for this to ensure the can be addressed.

Education stability of children looked after remains excellent with only 3 children needing to move which has been down to the hard work of social workers, schools, foster carers and other professionals (one move was the young person's choice, one due to a change in circumstances of the young person and the other due to the distance involved). However, maintaining children in the same school has placed additional pressure on our transport service where costs have risen due to taxi services needing to be used in our rural communities. A review on how this is commissioned is underway as the individual cost of some trips seem disproportionate. The number of children experiencing 3 or more placement moves during the year has seen an increase, however we have only just missed our target and there have been many successful outcomes for those children and young people despite the number of moves. The focus remains on increasing foster placement choice by recruiting more foster carers with the skills and experience to manage children who have more complex needs. If we are to manage the budget effectively the recruitment of more foster cares will be essential.





The **Fostering service** continue to drive our recruitment campaign and have close links with Foster Wales and our regional marketing officer to enable us to focus priority on recruiting more foster carers. During the year Carmarthenshire has approved and recruited 14 new foster carer households and it has been important to offer intensive support to these new carers to manage the children under a care and support plan. We have continued to provide a range of support to foster carers including 24 hrs out of hours support from the fostering service. We have a peer mentoring service of experienced foster carers also supporting all our foster carers. The uplift in fostering allowances has taken place and is a more generous offer to retain and recruit more foster carers and assists towards the cost-of-living crisis that many carers themselves have experienced.

The fostering service continue to have responsibility for around 100 **special guardianship carers** who require to be reviewed for support both practically and financially on an annual basis subject to good practice guidance from Welsh Government. This work is progressing but staffing to cover this role has been difficult during the year and access to funding a fostering support worker on a permanent basis to work alongside a social worker from the fostering team has now been achieved through Welsh Government funding. This is an area of growth which will require careful monitoring in the future as many special guardianship families have experienced more hardship due to cost-of-living difficulties which is impacting on their family circumstances, and we need to support such children living in these permanent places with their extended family to avoid placement breakdown.

Children & Family Services has worked in partnership with the Housing Department, Youth Service and Commissioning to devise, develop and commission new **supported accommodation for young people aged 16-25** including children with disabilities. The new service is already providing improved accommodation and increasing support to young people in supported housing. One aim of the service was to move away from grouping large numbers of young people together in accommodation settings who had similar needs and experienced similar challenges. The new service comprises of smaller supported houses staffed with support workers and based around the three main towns of Ammanford, Llanelli and

Carmarthen. This will allow more young people in need of accommodation to be supported in the areas they have lived through their childhoods which has the advantage of allowing them to live near extended family who are often the young people's support network. Children & Family Services continue to collaborate with our colleagues in the Housing Department and in Youth Support Services to ensure the developments in respect of accommodation are underpinned by the Care Leavers Accommodation Framework. The new In-House Supported Lodgings Service has already approved eight supported lodgings providers who are providing supportive placements to 10 young people aged 16-18 years. The Service works in partnership with Fostering and the Housing Department to enable more choice and increased capacity of placements for our young people aged 16-21 years, who are homeless or at risk of homelessness, or others who wish to move onto more independence. The service provides high quality placements which support young people to meet their needs and promotes their pathways into further education, training, and work. It has increased capacity for young people who need accommodation to ensure they receive the best care and support to help give every young person the best start in life and improve their early life experiences. In addition, high quality carers are providing significant levels of support to young people who experience complex needs who have experienced homelessness.

Mid and West Wales Regional Adoption Service (MWAS) is an integral part of the National Adoption Service (NAS) and the Voluntary Adoption Agencies in Wales to continually develop by embedding the four NAS Good Practice Guides into practice. In accordance with the guides, MWAS has already improved transitional work when children are moving to adoptive placements to ensure children and adopters are more effectively supported through the process. In addition, MWAS is also taking steps to improve support to birth parents by working with our partner Reflect to support birth parents at earlier stages in the Adoption Process. MWAS is providing a significant level of support to children and adopters to ensure the right support is provided at the right time. The service has experienced Adoption Social Workers, Support Workers and an Adoption Psychologist who work with children and families to ensure the appropriate therapy/direct work can be provided to adoptive families to create stability for adopted children and prevent disruptions. The region is working in partnership with NAS to embed Welsh Early Permanence into its service. This will ensure children experience less loss and separation if there is a need for them to be placed with adopters which will improve their emotional well-being and outcomes as they develop through their childhood. Carmarthenshire continues to have very few children waiting for an adoption placement and has an abundance of adopters waiting for a child therefore is in a strong position to enable choice of adopters for children to ensure the match is right for the child. Through effective marketing the service continues to attract enquiries from the public who are interested in adoption.

There are currently 4.26% of **Electively Home Educated** children who have not had a visit in the last 12 months. Last year this figure was 11.13%, reflecting a significant increase in number of visits completed. Many visits were cancelled due to illness in families (including Strep A and Scarlet fever during the last few months). Out of all visits completed, the child was spoken to in 64.97% of visits. Group work has continued to be funded by the EHE grant with workshops in Welsh, English, science, maths, outdoor learning, horticulture, art, mindfulness, and drama. Currently 14 EHE learners are being supported to complete their Art GCSEs this year. The team held a

community-based wellbeing event for home educated learners which was attended by approximately 50 children. The local authority continues to work towards the Welsh Government's core offer for all EHE learners. This is being discussed at the strategic focus group for inclusion and engagement.

Team Around the Family (TAF) is fully staffed with an increased budget for 2023/25 to expand the direct work and prevent family breakdown. The annual parenting programme is being delivered providing support in terms of nurture based parenting and specific parenting for children with neurodiversity. There are no waiting lists. Where parents are unable to attend group work, the team continue to provide one-one support. The Team continues to link in with schools, health colleagues and community resources within the 3rd sector and their input is well received. Entering a new year, the team are looking at reviewing the paperwork and publicity materials. The Co-ordinators ensure that there is extensive local community knowledge and engagement and the team continue to focus on early intervention and support for families in their local communities.

The new membership has been established for the **Corporate Parenting Panel**. The new guidance has been provided by WG and there is a workshop planned to develop a new corporate parenting strategy to be compliant with the expectations of this. New targets for 2023/24 will be set and there will be an increased focus on accountability from all departments across the council and councillor leads for key areas to ensure that the excellent outcomes previously attained for children looked after and care leavers in Carmarthenshire is maintained. There is increased demand across services with some children looked after not receiving all that they are entitled to in terms of full-time education, and this will be addressed as a priority. There is a strategic development plan in place to recruit and retain more foster carers ensuring our children's care needs can be met locally, develop residential care options in line with eliminate (removing profit from care) and extend the level of well-being and community support available to our looked after children and care leavers.

There is now a small team of 3 staff within the Corporate Parenting Team who are supporting **Trauma Informed Practice and Attachment Awareness** training and professional practice in terms of children looked after by Carmarthenshire. Trauma informed practice and restorative models is now embedded in the 4 phase inclusive behavioural model. A senior Educational Psychologist leads on training and support for schools. There are staff trained in trauma informed practice in every school in Carmarthenshire and in every department across Education and Children's Services.

Awareness raising about the implementation of the **Code of Practice for Autism** has been a key priority this year. Ensuring that managers, commissioners and Learning and Development are aware of their responsibilities under the Code has been a crucial step to ensure individual duties are being met. This has been achieved through training and information sessions, and publicised on staff bulletins, websites and via social media. Our recent Autism Support Services Event was attended by over 300 people and contributed to ensuring that we are compliant with many of the duties within the Code. Specifically, relating to awareness raising of the diagnostic, support services and carers services available to autistic people and their families. We are part of the Regional Strategic and Task and Finish Groups collaborating with the Local Authorities and Health Board to ensure a consistent

approach and best practice sharing as well as with Welsh Government commissioned 'People at Work' to ensure a shared understanding of the duty's requirements.

Family Information Service (FIS) have ensured families and professionals have received updated information on services, resources, and developments. FIS continue to link in with different services to provide and share information to parents/carers to support them through a variety of different methods. FIS Facebook page has 1,195 followers and 34,390 website hits. There has been continuous promotion of the new **Childcare Offer National Digital Service** to ensure eligible parents are familiar with the application process. Training and on-going support through the process has been provided to childcare providers. 522 parent applications were received and processed between 1st January to 31st March 2023 and 149 childcare providers have completed their on-line registration. £1,694,077.50 has been paid to local childcare providers in Carmarthenshire to eligible children during the year (1st April 2022 – 28th February 2023 *March figures not available until July 2023). The small grants scheme has also enabled childcare settings improve their settings (48 applications were successful total awarded £388,750.49).

Summer of Fun / Winter of Well-being a Welsh Government funding enabled a significant package of support to be provided designed to help children, young people and their families recover from the pandemic to ensure no child was left behind. Several organisations received funding including family and children's centres, youth service, Actif, Menter, Pembrey Country Park and theatres where children and young people were able to access free activities and workshops.

15, 000 children and young people across the county from 0-25 years benefitted from these activities.

Carmarthenshire's **local offer** is an electronic information hub to provide disabled children and their families an easily accessible platform to source information and support within their area. Consultation with Parents and carers has taken place to ensure it is accessible for all. The web page is set up for different age groups (0-5 years, 5-11 years, 11-16 years and 16 -25 years) with sub sections that can be accessed by 'One Click' to support such as - *Health and Wellbeing, Social Care, Education, Financial Support and Housing.* On-going training is being provided to the core staff who will manage the updates of the website to ensure it remains current. The webpage was finalised and went live on 25th November 2022.

Flying Start case management discussion meetings which are now aligned to the statutory services' Pods and systemic practice which are working well in identifying support to meet the needs of the families. Delivery has been impacted by the lack of childcare staff. The Flying Start App is integral in reaching families, especially during the Flying Start expansion, providing key messages, such as health, language and play, safety messages, information, and links to the support services. The App has developed to reach families so that they can now book onto a course and have updates on their child when in childcare. FS team has needed to expand to meet the additional demands of the FS phase 1 expansion and prepare for phase 2 childcare

expansion. The parenting team are developing services to meet the changing needs of families within the community. Staff training has taken place, especially around trauma based and systemic practice which has enabled upskilling and has built their confidence in delivering services and supporting families. Families are re-engaging with face-to-face services, with our language and play groups being oversubscribed, resulting in additional groups being run. The health visitors have continued to run clinics from the Integrated Children's Centres and the Early Years Centre in Trimsaran.

Families First have continued to develop early intervention support services (0-25) for disadvantaged children, young people, and families across the county in line with the Family Support Strategy, utilising opportunities for integrated services across the children and Communities Grant and Housing Support Grants, and all programmes have been successfully delivered. Action for Children were successful in their bid for delivering the Families First (FF) parenting project for the next four years. Challenges including staff vacancies, sickness, and rising demand of services have led to small waiting lists for support in some projects.

During 2022-23 outcomes and outputs for families have been positive in this family support programme:

- √ 9230 individuals have been supported from the Families First (FF) programme, of which 6011 (65%) were new individuals.
- √ 4621 families have been supported from the FF programme, of which 2881 (62%) were new families.
- √ 798 single agency JAFFs were closed with a positive forward movement of 749 (94%) on the distance travelled tool.
- √ 145 cases were stepped down from statutory social services to FF programme, and 25 cases were stepped up to Social Services.

Direct Care Provision/Commissioned Care

External Commissioning and Support

Carmarthenshire purchases most of its residential care for children and adults from the private sector. Approximately 36% of homecare is provided in house with the remainder purchased from the private sector through a specialist framework. During the pandemic we saw market failures across the private sector with the in-house provision increasingly seen as a provider of last resort to vulnerable people. Thus, it is crucial that we maintain an appropriate balance of in-house and externally purchased care and that no single provider monopolizes provision and prices in the county. As the market for care consolidates this is becoming increasingly challenging to manage and in some areas, we are seeing significant profits generated as the sector is under supplied to meet growing demand.

The last year has continued to be a challenging one, with ongoing covid related issues and market stability concerns. We have and continue to support the sector through our ongoing responsibility, for example the coordination and distribution of PPE, additional payments to the sector, and supporting Covid outbreaks. Market

pressures continue in relation to workforce recruitment and retention of care staff both in-house and externally and this remains a key area of concern. This was especially evidenced in the domiciliary care sector where during 2022 we experienced our highest waiting lists for care and support at home. We are, however, cautiously optimistic that we are now seeing a downward trend and the sector appears to be more stable. We have also experienced two care home closures which were particularly complex from a legal and financial perspective which have led to contract terminations and the difficult transition of residents to alternative care homes.

Provision of residential care for children is problematic across Wales with huge costs for a very few children. There is some evidence the Welsh Government's strategy to take the profit out of the care market has reduced new investment in the sector as providers see little opportunity to make profit or expand further. Whilst I am wholly supportive of the approach we are in a difficult transition period with a severe under supply in the market for children.

There are some notable areas of progress during 2022/23. This includes the publication of the Market Stability Report which has identified a number of key recommendations to ensure market stability and sufficiency of supply. We have also developed the West Wales Adult Advocacy Strategy and regional commissioning arrangements linked to this. We have recommissioned the third sector spend and developed five community/preventative hubs across the county as part of our strategic preventative approach to reducing demand on statutory services and supporting people to live well in their local communities. This has strengthened our strategic approach to prevention.

We have developed and published the Housing Support Programme Strategy and continue to strengthen links with housing and accommodation, but still recognise there is much to do in this area. Following bringing our direct payment support service in-house, we have developed a much-improved approach to the management of direct payments which provides greater assurance both for those that use them and the Council.

In-house Residential Care

We continue to maintain our in-house residential care provision to support residents in Carmarthenshire. We have started to remodel this provision to help meet some of the market gaps identified in the Market Stability Report and this will be an ongoing journey over the forthcoming years. As explained above, the investment in Ty Pili-Pala, a wing of Llys Y Bryn Care Home, as a 14-bedded step-down unit is proving hugely beneficial to those leaving hospital in reducing their long-term care needs. Recruitment remains a challenge in our in-house homes, but we continue to proactively market our vacancies to fill gaps as and when they emerge. We have advanced plans to expand an existing home or purchase a suitable site to further rebalance the market in the county.

In Children's Residential care we are maintaining our provision on 3 sites for children with disabilities whilst considering a new build to replace some respite provision linked to the Heol Goffa school development in Llanelli. We have developed a

specialist Childrens home in Carmarthen and anticipate this will be completed by late Autumn 2024. Further developments of smaller longer term homes are under consideration to ensure we can meet need locally and in a way that is cost effective and keeps children local.

In-house Home Care

The impact of the pandemic has taken its toll on our social care workforce, and this undoubtedly has been our greatest challenge over the last year. We have continued to have trouble recruiting Homecare staff. Within this context, our Homecare Team have shown great resilience in continuing to provide care in people's homes demonstrated through a very positive inspection from the CIW.

A new Senior Manager for the service was appointed in 2021 and is tasked with building an efficient, strong and sustainable in-house service. This will include enhancing the in-house provision and redeveloping the reablement services. We have successfully established a triage arrangement for intermediate care with health colleagues and this is already having an impact on hospital flow and reducing waiting lists. We have also progressed an aggressive recruitment campaign, streamlined our recruitment processes, introduced additional capacity to support recruitment and improved the grading structure for home care staff, which now means that our rate of pay is amongst the best in Wales.

Currently the in-house home care service provides approximately 37% of the overall domiciliary care market in Carmarthenshire. The service is focussing on strategies that promote expansion, but recruitment and retention challenges in the care sector has impacted on this objective. Our aspiration going forward, is to grow the in-house service to provide 50% of the market over the next year which will include supporting those with more complex needs. This strategy will ensure that we are able to have greater resilience within the domiciliary care market.

Key to developing our in house service is to increase its productivity so that it is more cost effective. Work is underway to address this and close the cost gap with the private sector. Hourly pay rates and travel reimbursement are not now dissimilar between the public and private sector in Carmarthenshire. The biggest differential that impacts on cost is now sick pay and pension both of which are significantly better in the County Council.

"People and their relatives speak highly about the care and support they receive. Care records are person centred and reflect people's individual needs. Care staff are well trained, have a good knowledge of the people they care for and are enthusiastic about working in the service. Dedicated and knowledgeable managers who are well supported by the Responsible Individual (RI) lead the service. The managers are accessible and well respected by all involved. The RI has good oversight of the service and there are robust systems in place to support this. The leadership team have good working relationships and a clear vision about the service."

^{*}CIW Inspection report 2023 on the In house Domiciliary care service.

"Overall conclusion following the inspection is that West Wales Shared Lives endeavours to support people to maintain their independence. The staff team are enthusiastic and want to make a positive difference to people's lives. Carers are focused on the person's needs, to positively impact on their well-being. People say their placements and carers support them well. Many carers feel well supported by the Responsible Individual (RI) and the management team overall, although some feel there is little or no support. Good communication channels are evident throughout the service; however, some people feel the communication is poor. There are robust systems in place to monitor the quality of care provided. It was noted that some elements of communication could be improved as well as ensuring all carers are supported and these are key priorities going forward."

*CIW Inspection report 2023 on Shared Lives – inspection April 22

"People staying in Tir Einon respite service benefit from the care and support they receive through the knowledgeable and caring staff team. Promotion of people's individual health and wellbeing underpins the aim of the service. Care and support plans are detailed and provide a good sense of the individual, their complex needs and how best to support them. External professionals are actively involved in the support people receive. A dedicated and enthusiastic manager leads the ethos of the service. Staff respect and value the manager who is well supported by the Responsible Individual (RI). There are a range of monitoring and audit processes in place, and the RI has good oversight of the service"

*CIW Inspection report 2023 on Tir Einon Respite Centre – Inspection August 22

What Other Say.

A Care and Support survey was undertaken in March 2023 with users of the services.



Complaints and Compliments

Adults & Children

We have continued to learn lessons from complaints and ensure that any learning points that emerge are addressed and embedded across the service.

A new Resolution and Complaints Manager commenced in post in October 2022 with the responsibility of coordinating processes relating to complaints and undertaking preventative work. The purpose of this is to increase learning within teams to improve the quality of the service provided and to reduce the volume of complaints received.

In March 2023, the team underwent an internal audit and some initial recommendations have been made including the production of a procedural document which will be a priority going forward.

Further to this, a complaints training programme has been developed, which will be rolled out in the coming months to include:

- Complaints awareness training for all staff
- Training for staff undertaking Stage 1 complaints resolutions.
- Complaints training for providers

There will also be a focus on preventative work to increase learning from complaints within the teams.

A total of 82 complaints were recorded at either Stage 1 or 2 in relation to Adult Services in 2022/23 of which 65 were investigated at the Local Resolution Stage 1 and 20 under the Formal Investigation of Stage 2. A further 41 complaints were dealt with by the department and recorded either as redirects, no further action, on hold pending safeguarding/ legal proceedings or other.

In the same period three complaints have been escalated to the Public Services Ombudsman for Wales following completion of a Stage 2 investigation. The Ombudsman has not accepted any of these complaints and no further investigation has taken place.

If there are any recommendations made following the completion of the Stage 1 or Stage 2 process, the team log these on an action plan which is sent out to relevant managers to follow up. Trends and learning opportunities will be identified from these recommendations and are brought to Process and Practice Board and subsequently disseminated in team meetings on a quarterly basis by the Resolution and Complaints Manager. In terms of governance, the Complaints Audit Group continues to meet on a quarterly basis.

The team have also been working on increasing the pool of Independent Investigating Officers and over the last year, 3 new investigators have been

commissioned. Going forward more work will be done to ensure a robust selection process whilst ensuring impartiality.

The Resolution and Complaints Manager links in regularly with her counterparts both regionally and nationally to share ideas and ensure a consistent approach across Wales.

Compliments

A total of 153 compliments were received and recorded in 2022/23.

Gair byr i ddweud bod Mam wedi trosglwyddo o Ysbyty [I'r gartref]. Mae hi'n hapus yno ar hyn o bryd a byddwn yn parhau i'w chefnogi i setlo. Diolch i ti am dy gyngor a help dros y blynyddoedd diwethaf. Mae'r gwasanaeth gofal o dan bwysau aruthrol ond mae yna bobl dda iawn yn cynnal y gwasanaeth a gallwn ddweud heb amheuaeth dy fod yn un o'r rheiny. Diolch."

I would like to say thank you to all the girls who have looked after me the last few months. My family and I are really grateful for the wonderful nursing that I have had. They have been caring encouraging and very professional. Please pass on my grateful thanks. I shall miss their visits and little chats".

Workforce

Our workforce is our most valuable asset. A combination of post pandemic fatigue, workforce shortages and a year on year real terms reduction in pay has made this our biggest challenge. We carefully monitor how our staff perceive us as an employer and hold engagement events to ensure they feel they have a voice. Significant regrading of Homecare and residential staff within our job evaluation scheme have ensured these low paid staff members are some of the few staff to have received a real terms increase in pay over the last 10 years.

We asked all staff in the Department if they would "Rate Their Division as an Employer." Using this national methodology it helps us to understand their experience working in the department and each division. Instead of asking hundreds of survey questions, we ask one key question:



How likely would you be to recommend your division as an employer to someone you know?

1 = Not at all likely and 10 = Extremely likely.



Our overall score for the Department result is:



Workforce remains our biggest challenge in terms of recruiting and retaining sufficient numbers of social workers as well as Homecare workers. This issue is not in any way unique to Carmarthenshire. Locally we have made good progress in residential care recruitment but continue to have gaps in Social Work and Homecare.

In order to address the challenge, we established a Social Care Recruitment and Retention Group which I chair, to ensure that we have the focus that we need on the workforce challenges.

From a social work perspective, we have created 10 new social work trainee posts across both Adult and Children & Family Services to allow us to grow our own social workers. We have also recruited 2 overseas social workers who have now started in post and are working to recruit more. This strategy overall is allowing us to fill our vacancies and provides us with a long-term solution to social work capacity. We are also supporting 2 of our Occupational Therapy Assistants to do their degree with a view to becoming qualified Occupational Therapists following the launch of the new degree programme at Swansea University.

We held a joint Social Work Professional Development event back in March 2023 across Children and Adult services 350 Social workers were invited to the event. Total of 191 Social Worker attended and was well received.

Using a NPS scoring, the event NPS Score came out as 'Great' A further Social work development session is now planned for October 2023



During the event we celebrated the fantastic job many of our social workers do and asked them to reflect on examples that were magic for them. Examples of magic moments captured included:

- Doing last care and support visit with long term service user and seeing her do well with new-born baby having formed positive relationships with everyone.
- Upholding rights and promoting choices to stay in own home with his dog, despite visit from Fire Brigade.
- Working hard to get the right package of care for adult to stay at home, which was what they wanted and deserved.
- It is a privilege to sit in people's homes and be able to speak to both adults and children at the most difficult times in their lives, about the difficulties, strengths and to build relationships with them.
- Working with families in a way that restores their faith in SW. Empowers them
 to make positive changes, helping them to change their mindset on how to raise
 their children and manage challenges. Being told that she will tell others about
 her support from Social Services and how it has changed her family situation,
 when she had previously been worried about having Social Services involved.

From a care worker perspective, we have established a Care Academi which provides individuals with the opportunity to work in care settings and gain qualifications as part of a pathway to Social Work or management. Currently we have 10 people on this programme, and we are about to embark on a third stage of recruitment. We have had active recruitment campaigns to attract care workers to come to work in Carmarthenshire.

We have also supported the sector in recruitment and retention initiatives. Additional funding was allocated to local domiciliary care providers to lead on a recruitment and retention plan. The intentions being for local providers to work together to agree targeted initiatives that will raise the profile of care and to also develop/stimulate the market.

A project board was set up by providers to manage the allocation of monies and to agree priority areas. The project focused on the following areas:

- Social Care Champions: Each provider nominated a staff member to represent the role of a carer, visiting schools, colleges and attending events.
- Marketing: The group set up a web-based platform to post encouraging information to raise the profile of a career in care. This was not used to advertise jobs for care providers but had links to We Care Wales.
- Carmarthenshire Carers Awards: The group arranged a Carers Awards evening in the Stradey Park Hotel to recognise and promote the excellent work of care

staff. Providers worked together to plan the event, which was a great success and which had a positive impact on staff morale.

The group continue to work on the project and are currently developing a care apprenticeship pathway for 16 to 18 year olds.

We are also building on the developments in Pembrokeshire and now extending the development of micro enterprises into Carmarthenshire. We have recruited a local Catalyst which is hosted by PLANED and will work closely with CAVS and other partners.

We have tried very hard to continue to support staff wellbeing and encouraged staff across the department to come forward as Wellbeing Champions to represent their teams as part of the Communities Wellbeing Group. This group is leading the way on taking a departmental approach to sharing good practice and also feeding through ideas of how we can support wellbeing such as better use of teams and diaries to give staff the space they need to work.

In the context of the huge challenges that they have faced, staff have continued to show determination, commitment and the highest levels of professionalism in supporting Carmarthenshire residents. They often go above and beyond what is expected of them. Testament to this is the high level of compliments that the service continues to receive as outlined above, as well as the awards that have been received over the course of the year. We are hugely grateful to our staff, but mindful that we need to support staff in every way we can to ensure that they can keep resilient and happy and productive in their work. Focussing on how we support staff and celebrate success is key to maintaining a healthy workforce This can include external recognition which has included a range of awards:

- The success of our Home First approach was recognised through 2 NHS Wales Awards for Delivery Person Centred Care and Outstanding Contribution to the Transformation of Health and Care.

 The team was also recognised as finalists in the UK Public Sector Transformation Awards.
- TSA ITEC Awards 2023
 - Partnerships in TEC Award (Telehealth with Hywel Dda University Health Board) WINNER
 - Transformation Award (Delta CONNECT) Finalist
- At the first Regional Safeguarding
 Award ceremony, Senior Manager
 for Safeguarding, Cathy Richards, was given the Outstanding Practice
 Demonstrated in the Safeguarding of Adults award.

- Adult Social Care division picked up awards at the Regional Partnership Awards:
 - Learning Disability Day Services won the innovation award for their innovative approach to day opportunities and the community groups they have set up.
 - Tir Einon respite centre and the Positive Behaviour Team were also highly commended for the team award.
 - The Regional Improving Lives Partnership Learning Disability, chaired by Sharon Frewin, Senior Manager, Community Inclusion and Dream Team a group of people with lived experience who co-chair this group were also highly commended for co-production.
 - Mark Evans, Senior Manager for Mental Health and Substance Misuse, achieved the Outstanding Contribution to Practice award for his 34-years of service.
- The Long-Term Domiciliary Care Team won the team award at the Welsh element of the British Care awards.
- Gill Grennan Jenkins, Team Manager 0-25 Service (which is across adults and children) was also highly commended for the Front-line Leadership award at this event.



In addition to the above, our Cabinet Member, Cllr Tremlett, has introduced a Team Achievement of the Month Award through which good practice is recognised internally.







Welsh Language

Within the Communities Department, we have ensured 'Active Offer' of the Welsh language remains a priority. We are confident that an active offer is provide in almost all circumstances. The service provides an 'Active Offer' of the Welsh language. It anticipates, identifies and meets the Welsh language and cultural needs of people who use, or may use, the service.

The service provides an 'Active Offer' of the Welsh language. Many of the staff are Welsh speakers, which means people are able to communicate in Welsh or English as they choose.

People are able to have their care provided in Welsh, as a good percentage of the staff are able to speak Welsh.

*CIW Inspection report on the In house Domiciliary care service.

Whilst the Welsh Language Board has not met as frequently during the year, access to training has continued and a total 22 staff have completed training.

Work is underway to ensure all staff have Welsh language attainments recorded on their training profile. Of those who have a speaking language level recorded, we know that:

- 63% are level 0-2
- 35% are level 3-5

The sustainability of the Welsh language depends on providing enough educational, cultural and social opportunities to use the language daily and this is an essential part of our workforce strategy.

A revision of our strategy will provide the opportunity for us to build on the work that has already been done in Carmarthenshire, and create the conditions that will enable the Welsh Language to thrive, to ensure it can be seen and heard in our communities and amongst our workforce. The strategy will support and contribute to the Welsh Government's vision to create a million Welsh speakers in Wales by 2050.

Next Steps

Children & Family Services

No	Action	By Who
1	Continue to provide support to keep children at home with their families and out of the care system wherever possible and better manage budget pressures in the service	
2	Invest in local efficient council run services to rebalance the market across all elements of adult and children social care enabling the service better manage budget pressures in the service.	
3	Work with the Health Board to provide readily accessible and appropriate levels of support to all with Mental Health issues with an expansion of access and support to Children and Vulnerable Adults.	
4	Support the ambition to rebalance the market and take profit out of children's care by opening a Children's Home for children with complex needs in Carmarthenshire.	
5	Further support a Care Academi giving a career pathway for care work, including professional development and training for young people leaving school. Work to double the number of staff supported to gain a Social Work degree	

Adult Social Care and Integrated Services

No	Action	By Who
1	Continue to better integrate health and care and work towards parity of recognition and reward for health and care workers.	
2	Continue to improve the support available to carers across the county	
3	Develop preventative services to meet the demands of an ageing population.	
4	To work with Hywel Dda University Health Board to deliver seamless integrated Health and Social Care wherever possible.	
5	Increase the level of supported accommodation to specifically facilitate safe discharge from hospital and/or the need for residential care for vulnerable adults.	
6	Further expand the Delta Connect service to provide proactive technology enabled care to vulnerable people within their own homes together with a package of emergency support, monitoring, and wellbeing calls	
7	Work with Welsh Government to create and define a National Care Service that delivers national standards of care with local delivery of services to meet our community's needs	
8	Continue to develop a 10 Year Social Services Vision with a short-term implementation plan that is consistently appraised.	

Department's Management Structure



PWYLLGOR CRAFFU IECHYD A GWASANAETHAU CYMDEITHASOL 4^{ydd} HYDREF 2023

Adroddiad Alldro Cyllideb Refeniw 2022/23

GOFYNNIR I'R PWYLLGOR CRAFFU:

 derbyn yr Adroddiad Alldro Cyllideb ar gyfer y Gwasanaethau lechyd a Gwasanaethau Cymdeithasol, am 2022/23.

Y Rhesymau:

• I ddatgan sefyllfa diwedd blwyddyn y gyllideb i'r Pwyllgor ynglyn â 2022/23.

AELODAU'R CABINET SY'N GYFRIFOL AM Y PORTFFOLIO:

- Cyng. Jane Tremlett (lechyd a Gwasanaethau Cymdeithasol)
- Cyng. Alun Lenny (Adnoddau)

Y Gyfarwyddiaeth: Gwasanaethau Corfforaethol	Swydd:	Rhif Ffôn / Cyfeiriad E-bost:
Enw Cyfarwyddwr y Gwasanaeth: Chris Moore	Cyfarwyddwr y Gwasanaethau Corfforaethol	01267 224120 CMoore@sirgar.gov.uk
Awdur yr adroddiad: Chris Moore		

EXECUTIVE SUMMARY

HEALTH & SOCIAL SERVICES SCRUTINY COMMITTEE 4th OCTOBER 2023

Revenue Budget Outturn Report 2022/23

The Financial Outturn Report is presented as follows:

Revenue Budgets

Appendix A

Summary position for the Health and Social Services Scrutiny Committee. Services within the Health and Social Services Scrutiny remit reported a £6,254k overspend.

Appendix B

Report on Main Variances on agreed budgets.

Appendix C

Detailed variances for information purposes only.

Appendix D

Details the Savings Monitoring position for the end of the year.

DETAILED	REPORT	ATTACHED?
----------	--------	-----------

YES – A list of the main variances is attached to this report



IMPLICATIONS

I confirm that other than those implications which have been agreed with the appropriate Directors / Heads of Service and are referred to in detail below, there are no other implications associated with this report.

Signed:	Chris Moore	Director	of Corporate	Services		
Policy, Crime & Disorder and Equalities	Legal	Finance	ICT	Risk Management Issues	Staffing Implications	Physical Assets
NONE	NONE	YES	NONE	NONE	NONE	NONE

3. Finance

Revenue

Overall, Health & Social Services shows a net variance of £6,254k against the 2022/23 approved budget.

Savings Report
At year end, £1,338k of Managerial savings against a target of £1,603k were delivered. There were no Policy savings put forward for 2022/23.

CABINET MEMBE HOLDERS AWAR YES		(Include any observations here)
	nd Papers used in the pr	2 – Access to Information eparation of this report:
Title of Document	File Ref No. / Locations tha	at the papers are available for public inspection
2022/23 Budget	Corporate Services Depa	rtment, County Hall, Carmarthen



Health & Social Services Scrutiny Report Budget Monitoring - Actual 2022/23 - Summary

		Working Budget Actual						Working Budget				Actual			EOY Actual	Feb 2023 Forecasted
Division	Expenditure £'000	Income £'000	Net non- controllable £'000	Net £'000	Expenditure £'000	Income £'000	Net non- controllable £'000	Net £'000	Variance for Year £'000	Variance for Year £'000						
Adult Services Older People	75,049	-26,448	7,922	56,522	78,490	-30,151	7,922	56,261	-261	758						
Physical Disabilities	8,919	-1,909	439	7,449	8,685	-1,824	439	7,300	-149	-394						
Learning Disabilities	43,490	-9,590	2,653	36,552	49,504	-13,092	2,653	39,064	2,512	2,212						
Mental Health	12,924	-4,309	509	9,124	12,495	-3,817	509	9,187	63	257						
Support	3,592	-5,934	3,120	778	2,812	-4,799	3,120	1,134	356	76						
Children's Services Children's Services	27,032	-8,600	5,760	24,192	33,989	-11,824	5,760	27,925	3,733	4,011						
GRAND TOTAL	171,005	-56,791	20,402	134,617	185,975	-65,507	20,402	140,870	6,254	6,920						

Feb 2023

Forecasted Variance for Year

£'000

-110 664 172

-412

444

-301 -438

486 -141

-188

1,132

465

1,894

103

-362 -0 35

Health & Social Services Scrutiny Report

Budget Monitoring - Actual 2022/23 - Main Variances

	Working	Budget	Act	tual	EOY
Division	Expenditure ೦೦	Income £'000	Expenditure 600	Income 000	Forecasted ovariance for over Year
Adult Services					
Older People					
Older People - Commissioning	4,665	-912	4,443	-814	-12
Older People - LA Homes	11,325	-4,917	11,252	-4,426	418
Older People - Direct Payments	1,338	-313	1,468	-679	-230
Older People - Enablement	2,143	-485	1,860	-489	-28
Older People - Private Day Services	239	0	77	0	-162
Older People - Other variances					13
Physical Disabilities					
Phys Dis - Private/Vol Homes	1,604	-313	1,233	-98	-150
Phys Dis - Group Homes/Supported Living	1,479	-174	904	-123	-524
Phys Dis - Private Home Care	359	-92	671	-120	28
Phys Dis - Direct Payments	3,276	-603	3,550	-500	37
Phys Dis - Other variances					-13
Learning Disabilities					
Learn Dis - Employment & Training	1,819	-141	1,640	-64	-10:
Learn Dis - Private/Vol Homes	14,092	-4,482	15,026	-4,324	1,093
Learn Dis - Direct Payments	4,677	-572	5,534	-1,532	-10
Learn Dis - Group Homes/Supported Living	11,399	-990	15,730	-3,515	1,800
Learn Dis - Adult Respite Care	1,191	-812	1,312	-812	12
Legrn Dis - Home Care Service	367	-161	398	-343	-15
Learn Dis - Private Day Services	490	-84	357	-57	-10
Learn Dis - Grants	166	125	370	-181	-10:
Learn Dis/M Health - Ssmss	-145	-138	-8	-139	130
Learn Dis - Other variances					-8

Service provision has been reconfigured post-Covid and other opportunities e.g. Direct Payments are explored. Demand for residential placements is lower than pre-pandemic. Demand levels are increasing slowly. Demand for Supported Living placements is lower than pre-pandemic. Service provision has been reconfigured post-Covid. Demand for Direct Payments remains high as an alternative to other service provision Provision of LD day services is reduced compared to pre-pandemic levels. Whilst demand for LD Residential Placements has not increased significantly, the budget has been reduced to reflect efficiency proposals. The delivery of this has beer delayed. Annual audits of Direct Payments balances has recovered significantly more income in 2022/23. Whilst demand for LD Supported Accommodation has not increased significantly, the budget has been reduced to reflect efficiency proposals. The delivery of this has beer	Notes	
2022/23 and a wide range of initiatives are being launched to increase recruitment. Cost pressures re staffing - both in year unfunded pay award and increased use of agency staff Annual audits of Direct Payments balances has recovered significantly more income in 2022/23. Demand for reablement services remains high but capacity to deliver is constrained by staff recruitment issues. A wide range of initiatives have been launched to address this. Service provision has been reconfigured post-Covid and other opportunities e.g. Direct Payments are explored. Demand for residential placements is lower than pre-pandemic. Demand levels are increasing slowly. Demand for Supported Living placements is lower than pre-pandemic. Service provision has been reconfigured post-Covid. Demand for Direct Payments remains high as an alternative to other service provision Provision of LD day services is reduced compared to pre-pandemic levels. Whilst demand for LD Residential Placements has not increased significantly, the budget has been reduced to reflect efficiency proposals. The delivery of this has beer delayed. Annual audits of Direct Payments balances has recovered significantly more income in 2022/23. Whilst demand for LD Supported Accommodation has not increased significantly, the budget has been reduced to reflect efficiency proposals. The delivery of this has beer delayed. Recruitment issues in respect of care workers has increased the reliance on Agency staff Service provision has been reconfigured post-Covid and other opportunities e.g. Direct Payments are explored. Commissioned LD day services is reduced compared to pre-pandemic levels. Utilisation of external funding to reduce pressure on core budgets		
2022/23 and a wide range of initiatives are being launched to increase recruitment. Cost pressures re staffing - both in year unfunded pay award and increased use of agency staff Annual audits of Direct Payments balances has recovered significantly more income in 2022/23. Demand for reablement services remains high but capacity to deliver is constrained by staff recruitment issues. A wide range of initiatives have been launched to address this. Service provision has been reconfigured post-Covid and other opportunities e.g. Direct Payments are explored. Demand for residential placements is lower than pre-pandemic. Demand levels are increasing slowly. Demand for Supported Living placements is lower than pre-pandemic. Service provision has been reconfigured post-Covid. Demand for Direct Payments remains high as an alternative to other service provision Demand for Direct Payments remains high as an alternative to other service provision of LD day services is reduced compared to pre-pandemic levels. Whilst demand for LD Residential Placements has not increased significantly, the budget has been reduced to reflect efficiency proposals. The delivery of this has been delayed. Annual audits of Direct Payments balances has recovered significantly more income in 2022/23. Whilst demand for LD Supported Accommodation has not increased significantly, the budget has been reduced to reflect efficiency proposals. The delivery of this has been delayed. Recruitment issues in respect of care workers has increased the reliance on Agency staff Service provision has been reconfigured post-Covid and other opportunities e.g. Direct Payments are explored. Commissioned LD day services is reduced compared to pre-pandemic levels. Utilisation of external funding to reduce pressure on core budgets		
2022/23 and a wide range of initiatives are being launched to increase recruitment. Cost pressures re staffing - both in year unfunded pay award and increased use of agency staff Annual audits of Direct Payments balances has recovered significantly more income in 2022/23. Demand for reablement services remains high but capacity to deliver is constrained by staff recruitment issues. A wide range of initiatives have been launched to address this. Service provision has been reconfigured post-Covid and other opportunities e.g. Direct Payments are explored. Demand for residential placements is lower than pre-pandemic. Demand levels are increasing slowly. Demand for Supported Living placements is lower than pre-pandemic. Service provision has been reconfigured post-Covid. Demand for Direct Payments remains high as an alternative to other service provision Provision of LD day services is reduced compared to pre-pandemic levels. Whilst demand for LD Residential Placements has not increased significantly, the budget has been reduced to reflect efficiency proposals. The delivery of this has beer delayed. Annual audits of Direct Payments balances has recovered significantly more income in 2022/23. Whilst demand for LD Supported Accommodation has not increased significantly, the budget has been reduced to reflect efficiency proposals. The delivery of this has beer delayed. Recruitment issues in respect of care workers has increased the reliance on Agency staff Service provision has been reconfigured post-Covid and other opportunities e.g. Direct Payments are explored. Commissioned LD day services is reduced compared to pre-pandemic levels. Utilisation of external funding to reduce pressure on core budgets		
Cost pressures re staffing - both in year unfunded pay award and increased use of agency staff Annual audits of Direct Payments balances has recovered significantly more income in 2022/23. Demand for reablement services remains high but capacity to deliver is constrained by staff recruitment issues. A wide range of initiatives have been launched to address this. Service provision has been reconfigured post-Covid and other opportunities e.g. Direct Payments are explored. Demand for residential placements is lower than pre-pandemic. Demand levels are increasing slowly. Demand for Supported Living placements is lower than pre-pandemic. Service provision has been reconfigured post-Covid. Demand for Direct Payments remains high as an alternative to other service provision Provision of LD day services is reduced compared to pre-pandemic levels. Whilst demand for LD Residential Placements has not increased significantly, the budget has been reduced to reflect efficiency proposals. The delivery of this has beer delayed. Annual audits of Direct Payments balances has recovered significantly more income in 2022/23. Whilst demand for LD Supported Accommodation has not increased significantly, the budget has been reduced to reflect efficiency proposals. The delivery of this has beer delayed. Whilst demand for LD Supported Accommodation has not increased significantly, the budget has been reduced to reflect efficiency proposals. The delivery of this has beer delayed. Service provision has been reconfigured post-Covid and other opportunities e.g. Direct Payments are explored. Commissioned LD day services is reduced compared to pre-pandemic levels. Utilisation of external funding to reduce pressure on core budgets	Recruitment is	sues re Social Workers. Additional budget has been allocated in
Cost pressures re staffing - both in year unfunded pay award and increased use of agency staff Annual audits of Direct Payments balances has recovered significantly more income in 2022/23. Demand for reablement services remains high but capacity to deliver is constrained by staff recruitment issues. A wide range of initiatives have been launched to address this. Service provision has been reconfigured post-Covid and other opportunities e.g. Direct Payments are explored. Demand for residential placements is lower than pre-pandemic. Demand levels are increasing slowly. Demand for Supported Living placements is lower than pre-pandemic. Service provision has been reconfigured post-Covid. Demand for Direct Payments remains high as an alternative to other service provision Provision of LD day services is reduced compared to pre-pandemic levels. Whilst demand for LD Residential Placements has not increased significantly, the budget has been reduced to reflect efficiency proposals. The delivery of this has beer delayed. Annual audits of Direct Payments balances has recovered significantly more income in 2022/23. Whilst demand for LD Supported Accommodation has not increased significantly, the budget has been reduced to reflect efficiency proposals. The delivery of this has beer delayed. Whilst demand for LD Supported Accommodation has not increased significantly, the budget has been reduced to reflect efficiency proposals. The delivery of this has beer delayed. Bervice provision has been reconfigured post-Covid and other opportunities e.g. Direct Payments are explored. Commissioned LD day services is reduced compared to pre-pandemic levels. Utilisation of external funding to reduce pressure on core budgets	2022/23 and a	wide range of initiatives are being launched to increase recruitment.
Annual audits of Direct Payments balances has recovered significantly more income in 2022/23. Demand for reablement services remains high but capacity to deliver is constrained by staff recruitment issues. A wide range of initiatives have been launched to address this. Service provision has been reconfigured post-Covid and other opportunities e.g. Direct Payments are explored. Demand for residential placements is lower than pre-pandemic. Demand levels are increasing slowly. Demand for Supported Living placements is lower than pre-pandemic. Service provision has been reconfigured post-Covid. Demand for Direct Payments remains high as an alternative to other service provision Provision of LD day services is reduced compared to pre-pandemic levels. Whilst demand for LD Residential Placements has not increased significantly, the budget has been reduced to reflect efficiency proposals. The delivery of this has been delayed. Annual audits of Direct Payments balances has recovered significantly more income in 2022/23. Whilst demand for LD Supported Accommodation has not increased significantly, the budget has been reduced to reflect efficiency proposals. The delivery of this has been delayed. Recruitment issues in respect of care workers has increased the reliance on Agency staff Service provision has been reconfigured post-Covid and other opportunities e.g. Direct Payments are explored. Commissioned LD day services is reduced compared to pre-pandemic levels. Utilisation of external funding to reduce pressure on core budgets	Cost pressure	s re staffing - both in year unfunded pay award and increased use of
in 2022/23. Demand for reablement services remains high but capacity to deliver is constrained by staff recruitment issues. A wide range of initiatives have been launched to address this. Service provision has been reconfigured post-Covid and other opportunities e.g. Direct Payments are explored. Demand for residential placements is lower than pre-pandemic. Demand levels are increasing slowly. Demand for Supported Living placements is lower than pre-pandemic. Service provision has been reconfigured post-Covid. Demand for Direct Payments remains high as an alternative to other service provision Provision of LD day services is reduced compared to pre-pandemic levels. Whilst demand for LD Residential Placements has not increased significantly, the budget has been reduced to reflect efficiency proposals. The delivery of this has beer delayed. Annual audits of Direct Payments balances has recovered significantly more income in 2022/23. Whilst demand for LD Supported Accommodation has not increased significantly, the budget has been reduced to reflect efficiency proposals. The delivery of this has beer delayed. Recruitment issues in respect of care workers has increased the reliance on Agency staff Service provision has been reconfigured post-Covid and other opportunities e.g. Direct Payments are explored. Commissioned LD day services is reduced compared to pre-pandemic levels. Utilisation of external funding to reduce pressure on core budgets	agency staff	of Direct Dayments halances has recovered significantly more income
Demand for reablement services remains high but capacity to deliver is constrained by staff recruitment issues. A wide range of initiatives have been launched to address this. Service provision has been reconfigured post-Covid and other opportunities e.g. Direct Payments are explored. Demand for residential placements is lower than pre-pandemic. Demand levels are increasing slowly. Demand for Supported Living placements is lower than pre-pandemic. Service provision has been reconfigured post-Covid. Demand for Direct Payments remains high as an alternative to other service provision Provision of LD day services is reduced compared to pre-pandemic levels. Whilst demand for LD Residential Placements has not increased significantly, the budget has been reduced to reflect efficiency proposals. The delivery of this has been delayed. Annual audits of Direct Payments balances has recovered significantly more income in 2022/23. Whilst demand for LD Supported Accommodation has not increased significantly, the budget has been reduced to reflect efficiency proposals. The delivery of this has been delayed. Recruitment issues in respect of care workers has increased the reliance on Agency staff Service provision has been reconfigured post-Covid and other opportunities e.g. Direct Payments are explored. Commissioned LD day services is reduced compared to pre-pandemic levels. Utilisation of external funding to reduce pressure on core budgets		of bilect Fayments balances has recovered significantly more income
staff recruitment issues. A wide range of initiatives have been launched to address this. Service provision has been reconfigured post-Covid and other opportunities e.g. Direct Payments are explored. Demand for residential placements is lower than pre-pandemic. Demand levels are increasing slowly. Demand for Supported Living placements is lower than pre-pandemic. Service provision has been reconfigured post-Covid. Demand for Direct Payments remains high as an alternative to other service provision Provision of LD day services is reduced compared to pre-pandemic levels. Whilst demand for LD Residential Placements has not increased significantly, the budget has been reduced to reflect efficiency proposals. The delivery of this has beer delayed. Annual audits of Direct Payments balances has recovered significantly more income in 2022/23. Whilst demand for LD Supported Accommodation has not increased significantly, the budget has been reduced to reflect efficiency proposals. The delivery of this has beer delayed. Recruitment issues in respect of care workers has increased the reliance on Agency staff Service provision has been reconfigured post-Covid and other opportunities e.g. Direct Payments are explored. Commissioned LD day services is reduced compared to pre-pandemic levels. Utilisation of external funding to reduce pressure on core budgets		ablement services remains high but capacity to deliver is constrained b
this. Service provision has been reconfigured post-Covid and other opportunities e.g. Direct Payments are explored. Demand for residential placements is lower than pre-pandemic. Demand levels are increasing slowly. Demand for Supported Living placements is lower than pre-pandemic. Service provision has been reconfigured post-Covid. Demand for Direct Payments remains high as an alternative to other service provision Provision of LD day services is reduced compared to pre-pandemic levels. Whilst demand for LD Residential Placements has not increased significantly, the budget has been reduced to reflect efficiency proposals. The delivery of this has beer delayed. Annual audits of Direct Payments balances has recovered significantly more income in 2022/23. Whilst demand for LD Supported Accommodation has not increased significantly, the budget has been reduced to reflect efficiency proposals. The delivery of this has beer delayed. Recruitment issues in respect of care workers has increased the reliance on Agency staff Service provision has been reconfigured post-Covid and other opportunities e.g. Direct Payments are explored. Commissioned LD day services is reduced compared to pre-pandemic levels. Utilisation of external funding to reduce pressure on core budgets		
Service provision has been reconfigured post-Covid and other opportunities e.g. Direct Payments are explored. Demand for residential placements is lower than pre-pandemic. Demand levels are increasing slowly. Demand for Supported Living placements is lower than pre-pandemic. Service provision has been reconfigured post-Covid. Demand for Direct Payments remains high as an alternative to other service provision Provision of LD day services is reduced compared to pre-pandemic levels. Whilst demand for LD Residential Placements has not increased significantly, the budget has been reduced to reflect efficiency proposals. The delivery of this has beer delayed. Annual audits of Direct Payments balances has recovered significantly more income in 2022/23. Whilst demand for LD Supported Accommodation has not increased significantly, the budget has been reduced to reflect efficiency proposals. The delivery of this has beer delayed. Recruitment issues in respect of care workers has increased the reliance on Agency staff Service provision has been reconfigured post-Covid and other opportunities e.g. Direct Payments are explored. Commissioned LD day services is reduced compared to pre-pandemic levels. Utilisation of external funding to reduce pressure on core budgets	this.	
Demand for residential placements is lower than pre-pandemic. Demand levels are increasing slowly. Demand for Supported Living placements is lower than pre-pandemic. Service provision has been reconfigured post-Covid. Demand for Direct Payments remains high as an alternative to other service provision Provision of LD day services is reduced compared to pre-pandemic levels. Whilst demand for LD Residential Placements has not increased significantly, the budget has been reduced to reflect efficiency proposals. The delivery of this has beer delayed. Annual audits of Direct Payments balances has recovered significantly more income in 2022/23. Whilst demand for LD Supported Accommodation has not increased significantly, the budget has been reduced to reflect efficiency proposals. The delivery of this has beer delayed. Recruitment issues in respect of care workers has increased the reliance on Agency staff Service provision has been reconfigured post-Covid and other opportunities e.g. Direct Payments are explored. Commissioned LD day services is reduced compared to pre-pandemic levels. Utilisation of external funding to reduce pressure on core budgets		ion has been reconfigured post-Covid and other opportunities e.g.
Demand for residential placements is lower than pre-pandemic. Demand levels are increasing slowly. Demand for Supported Living placements is lower than pre-pandemic. Service provision has been reconfigured post-Covid. Demand for Direct Payments remains high as an alternative to other service provision Provision of LD day services is reduced compared to pre-pandemic levels. Whilst demand for LD Residential Placements has not increased significantly, the budget has been reduced to reflect efficiency proposals. The delivery of this has beer delayed. Annual audits of Direct Payments balances has recovered significantly more income in 2022/23. Whilst demand for LD Supported Accommodation has not increased significantly, the budget has been reduced to reflect efficiency proposals. The delivery of this has beer delayed. Recruitment issues in respect of care workers has increased the reliance on Agency staff Service provision has been reconfigured post-Covid and other opportunities e.g. Direct Payments are explored. Commissioned LD day services is reduced compared to pre-pandemic levels. Utilisation of external funding to reduce pressure on core budgets	•	•
Demand for Supported Living placements is lower than pre-pandemic. Service provision has been reconfigured post-Covid. Demand for Direct Payments remains high as an alternative to other service provision Provision of LD day services is reduced compared to pre-pandemic levels. Whilst demand for LD Residential Placements has not increased significantly, the budget has been reduced to reflect efficiency proposals. The delivery of this has beer delayed. Annual audits of Direct Payments balances has recovered significantly more income in 2022/23. Whilst demand for LD Supported Accommodation has not increased significantly, the budget has been reduced to reflect efficiency proposals. The delivery of this has been delayed. Recruitment issues in respect of care workers has increased the reliance on Agency staff Service provision has been reconfigured post-Covid and other opportunities e.g. Direct Payments are explored. Commissioned LD day services is reduced compared to pre-pandemic levels. Utilisation of external funding to reduce pressure on core budgets		
Demand for Supported Living placements is lower than pre-pandemic. Service provision has been reconfigured post-Covid. Demand for Direct Payments remains high as an alternative to other service provision Provision of LD day services is reduced compared to pre-pandemic levels. Whilst demand for LD Residential Placements has not increased significantly, the budget has been reduced to reflect efficiency proposals. The delivery of this has beer delayed. Annual audits of Direct Payments balances has recovered significantly more income in 2022/23. Whilst demand for LD Supported Accommodation has not increased significantly, the budget has been reduced to reflect efficiency proposals. The delivery of this has been delayed. Recruitment issues in respect of care workers has increased the reliance on Agency staff Service provision has been reconfigured post-Covid and other opportunities e.g. Direct Payments are explored. Commissioned LD day services is reduced compared to pre-pandemic levels. Utilisation of external funding to reduce pressure on core budgets		
Demand for Supported Living placements is lower than pre-pandemic. Service provision has been reconfigured post-Covid. Demand for Direct Payments remains high as an alternative to other service provision Provision of LD day services is reduced compared to pre-pandemic levels. Whilst demand for LD Residential Placements has not increased significantly, the budget has been reduced to reflect efficiency proposals. The delivery of this has beer delayed. Annual audits of Direct Payments balances has recovered significantly more income in 2022/23. Whilst demand for LD Supported Accommodation has not increased significantly, the budget has been reduced to reflect efficiency proposals. The delivery of this has been delayed. Recruitment issues in respect of care workers has increased the reliance on Agency staff Service provision has been reconfigured post-Covid and other opportunities e.g. Direct Payments are explored. Commissioned LD day services is reduced compared to pre-pandemic levels. Utilisation of external funding to reduce pressure on core budgets	Domand for re	eidential placements is lower than pre pandemic. Demand levels are
Demand for Supported Living placements is lower than pre-pandemic. Service provision has been reconfigured post-Covid. Demand for Direct Payments remains high as an alternative to other service provision Provision of LD day services is reduced compared to pre-pandemic levels. Whilst demand for LD Residential Placements has not increased significantly, the budget has been reduced to reflect efficiency proposals. The delivery of this has beer delayed. Annual audits of Direct Payments balances has recovered significantly more income in 2022/23. Whilst demand for LD Supported Accommodation has not increased significantly, the budget has been reduced to reflect efficiency proposals. The delivery of this has been delayed. Recruitment issues in respect of care workers has increased the reliance on Agency staff Service provision has been reconfigured post-Covid and other opportunities e.g. Direct Payments are explored. Commissioned LD day services is reduced compared to pre-pandemic levels. Utilisation of external funding to reduce pressure on core budgets		sidential placements is lower than pre-paridentic. Demand levels are
Service provision has been reconfigured post-Covid. Demand for Direct Payments remains high as an alternative to other service provision Provision of LD day services is reduced compared to pre-pandemic levels. Whilst demand for LD Residential Placements has not increased significantly, the budget has been reduced to reflect efficiency proposals. The delivery of this has beer delayed. Annual audits of Direct Payments balances has recovered significantly more income in 2022/23. Whilst demand for LD Supported Accommodation has not increased significantly, the budget has been reduced to reflect efficiency proposals. The delivery of this has been delayed. Recruitment issues in respect of care workers has increased the reliance on Agency staff Service provision has been reconfigured post-Covid and other opportunities e.g. Direct Payments are explored. Commissioned LD day services is reduced compared to pre-pandemic levels. Utilisation of external funding to reduce pressure on core budgets		A/b/
Service provision has been reconfigured post-Covid. Demand for Direct Payments remains high as an alternative to other service provision Provision of LD day services is reduced compared to pre-pandemic levels. Whilst demand for LD Residential Placements has not increased significantly, the budget has been reduced to reflect efficiency proposals. The delivery of this has beer delayed. Annual audits of Direct Payments balances has recovered significantly more income in 2022/23. Whilst demand for LD Supported Accommodation has not increased significantly, the budget has been reduced to reflect efficiency proposals. The delivery of this has been delayed. Recruitment issues in respect of care workers has increased the reliance on Agency staff Service provision has been reconfigured post-Covid and other opportunities e.g. Direct Payments are explored. Commissioned LD day services is reduced compared to pre-pandemic levels. Utilisation of external funding to reduce pressure on core budgets	increasing slo	Mly.
Demand for Direct Payments remains high as an alternative to other service provision Provision of LD day services is reduced compared to pre-pandemic levels. Whilst demand for LD Residential Placements has not increased significantly, the budget has been reduced to reflect efficiency proposals. The delivery of this has beer delayed. Annual audits of Direct Payments balances has recovered significantly more income in 2022/23. Whilst demand for LD Supported Accommodation has not increased significantly, the budget has been reduced to reflect efficiency proposals. The delivery of this has beer delayed. Recruitment issues in respect of care workers has increased the reliance on Agency staff Service provision has been reconfigured post-Covid and other opportunities e.g. Direct Payments are explored. Commissioned LD day services is reduced compared to pre-pandemic levels. Utilisation of external funding to reduce pressure on core budgets		
Whilst demand for LD Residential Placements has not increased significantly, the budget has been reduced to reflect efficiency proposals. The delivery of this has been delayed. Annual audits of Direct Payments balances has recovered significantly more income in 2022/23. Whilst demand for LD Supported Accommodation has not increased significantly, the budget has been reduced to reflect efficiency proposals. The delivery of this has been delayed. Recruitment issues in respect of care workers has increased the reliance on Agency staff Service provision has been reconfigured post-Covid and other opportunities e.g. Direct Payments are explored. Commissioned LD day services is reduced compared to pre-pandemic levels. Utilisation of external funding to reduce pressure on core budgets	Demand for S Service provis	upported Living placements is lower than pre-pandemic. ion has been reconfigured post-Covid.
Whilst demand for LD Residential Placements has not increased significantly, the budget has been reduced to reflect efficiency proposals. The delivery of this has been delayed. Annual audits of Direct Payments balances has recovered significantly more income in 2022/23. Whilst demand for LD Supported Accommodation has not increased significantly, the budget has been reduced to reflect efficiency proposals. The delivery of this has been delayed. Recruitment issues in respect of care workers has increased the reliance on Agency staff Service provision has been reconfigured post-Covid and other opportunities e.g. Direct Payments are explored. Commissioned LD day services is reduced compared to pre-pandemic levels. Utilisation of external funding to reduce pressure on core budgets	Demand for S Service provis	upported Living placements is lower than pre-pandemic. ion has been reconfigured post-Covid.
Whilst demand for LD Residential Placements has not increased significantly, the budget has been reduced to reflect efficiency proposals. The delivery of this has been delayed. Annual audits of Direct Payments balances has recovered significantly more income in 2022/23. Whilst demand for LD Supported Accommodation has not increased significantly, the budget has been reduced to reflect efficiency proposals. The delivery of this has been delayed. Recruitment issues in respect of care workers has increased the reliance on Agency staff Service provision has been reconfigured post-Covid and other opportunities e.g. Direct Payments are explored. Commissioned LD day services is reduced compared to pre-pandemic levels. Utilisation of external funding to reduce pressure on core budgets	Demand for S Service provis	upported Living placements is lower than pre-pandemic. ion has been reconfigured post-Covid.
Whilst demand for LD Residential Placements has not increased significantly, the budget has been reduced to reflect efficiency proposals. The delivery of this has been delayed. Annual audits of Direct Payments balances has recovered significantly more income in 2022/23. Whilst demand for LD Supported Accommodation has not increased significantly, the budget has been reduced to reflect efficiency proposals. The delivery of this has been delayed. Recruitment issues in respect of care workers has increased the reliance on Agency staff Service provision has been reconfigured post-Covid and other opportunities e.g. Direct Payments are explored. Commissioned LD day services is reduced compared to pre-pandemic levels. Utilisation of external funding to reduce pressure on core budgets	Demand for S Service provis	upported Living placements is lower than pre-pandemic. ion has been reconfigured post-Covid.
delayed. Annual audits of Direct Payments balances has recovered significantly more income in 2022/23. Whilst demand for LD Supported Accommodation has not increased significantly, the budget has been reduced to reflect efficiency proposals. The delivery of this has been delayed. Recruitment issues in respect of care workers has increased the reliance on Agency staff Service provision has been reconfigured post-Covid and other opportunities e.g. Direct Payments are explored. Commissioned LD day services is reduced compared to pre-pandemic levels. Utilisation of external funding to reduce pressure on core budgets	Demand for S Service provis Demand for D	upported Living placements is lower than pre-pandemic. ion has been reconfigured post-Covid. irect Payments remains high as an alternative to other service provisior
Annual audits of Direct Payments balances has recovered significantly more income in 2022/23. Whilst demand for LD Supported Accommodation has not increased significantly, the budget has been reduced to reflect efficiency proposals. The delivery of this has beer delayed. Recruitment issues in respect of care workers has increased the reliance on Agency staff Service provision has been reconfigured post-Covid and other opportunities e.g. Direct Payments are explored. Commissioned LD day services is reduced compared to pre-pandemic levels. Utilisation of external funding to reduce pressure on core budgets	Demand for S Service provis Demand for D	upported Living placements is lower than pre-pandemic. ion has been reconfigured post-Covid. irect Payments remains high as an alternative to other service provision D day services is reduced compared to pre-pandemic levels.
in 2022/23. Whilst demand for LD Supported Accommodation has not increased significantly, the budget has been reduced to reflect efficiency proposals. The delivery of this has been delayed. Recruitment issues in respect of care workers has increased the reliance on Agency staff Service provision has been reconfigured post-Covid and other opportunities e.g. Direct Payments are explored. Commissioned LD day services is reduced compared to pre-pandemic levels. Utilisation of external funding to reduce pressure on core budgets	Demand for S Service provis Demand for D Provision of LI Whilst demand	upported Living placements is lower than pre-pandemic. ion has been reconfigured post-Covid. irect Payments remains high as an alternative to other service provision D day services is reduced compared to pre-pandemic levels. If for LD Residential Placements has not increased significantly, the
Whilst demand for LD Supported Accommodation has not increased significantly, the budget has been reduced to reflect efficiency proposals. The delivery of this has beer delayed. Recruitment issues in respect of care workers has increased the reliance on Agency staff Service provision has been reconfigured post-Covid and other opportunities e.g. Direct Payments are explored. Commissioned LD day services is reduced compared to pre-pandemic levels. Utilisation of external funding to reduce pressure on core budgets	Demand for S Service provis Demand for D Provision of LI Whilst demand budget has be delayed.	upported Living placements is lower than pre-pandemic. ion has been reconfigured post-Covid. irect Payments remains high as an alternative to other service provision D day services is reduced compared to pre-pandemic levels. If for LD Residential Placements has not increased significantly, the en reduced to reflect efficiency proposals. The delivery of this has been
budget has been reduced to reflect efficiency proposals. The delivery of this has beer delayed. Recruitment issues in respect of care workers has increased the reliance on Agency staff Service provision has been reconfigured post-Covid and other opportunities e.g. Direct Payments are explored. Commissioned LD day services is reduced compared to pre-pandemic levels. Utilisation of external funding to reduce pressure on core budgets	Demand for S Service provis Demand for D Provision of LI Whilst demand budget has be delayed.	upported Living placements is lower than pre-pandemic. ion has been reconfigured post-Covid. irect Payments remains high as an alternative to other service provision D day services is reduced compared to pre-pandemic levels. If for LD Residential Placements has not increased significantly, the en reduced to reflect efficiency proposals. The delivery of this has been
delayed. Recruitment issues in respect of care workers has increased the reliance on Agency staff Service provision has been reconfigured post-Covid and other opportunities e.g. Direct Payments are explored. Commissioned LD day services is reduced compared to pre-pandemic levels. Utilisation of external funding to reduce pressure on core budgets	Demand for S Service provis Demand for D Provision of LI Whilst demand budget has be delayed. Annual audits in 2022/23.	upported Living placements is lower than pre-pandemic. ion has been reconfigured post-Covid. irect Payments remains high as an alternative to other service provision D day services is reduced compared to pre-pandemic levels. If for LD Residential Placements has not increased significantly, the en reduced to reflect efficiency proposals. The delivery of this has been of Direct Payments balances has recovered significantly more income
Recruitment issues in respect of care workers has increased the reliance on Agency staff Service provision has been reconfigured post-Covid and other opportunities e.g. Direct Payments are explored. Commissioned LD day services is reduced compared to pre-pandemic levels. Utilisation of external funding to reduce pressure on core budgets	Demand for S Service provis Demand for D Provision of LI Whilst demand budget has be delayed. Annual audits in 2022/23. Whilst demand	upported Living placements is lower than pre-pandemic. ion has been reconfigured post-Covid. irect Payments remains high as an alternative to other service provision D day services is reduced compared to pre-pandemic levels. If for LD Residential Placements has not increased significantly, the en reduced to reflect efficiency proposals. The delivery of this has been of Direct Payments balances has recovered significantly more income
staff Service provision has been reconfigured post-Covid and other opportunities e.g. Direct Payments are explored. Commissioned LD day services is reduced compared to pre-pandemic levels. Utilisation of external funding to reduce pressure on core budgets	Demand for S Service provis Demand for D Provision of LI Whilst demand budget has be delayed. Annual audits in 2022/23. Whilst demand budget has be	upported Living placements is lower than pre-pandemic. ion has been reconfigured post-Covid. irect Payments remains high as an alternative to other service provision D day services is reduced compared to pre-pandemic levels. If for LD Residential Placements has not increased significantly, the en reduced to reflect efficiency proposals. The delivery of this has been of Direct Payments balances has recovered significantly more income
Service provision has been reconfigured post-Covid and other opportunities e.g. Direct Payments are explored. Commissioned LD day services is reduced compared to pre-pandemic levels. Utilisation of external funding to reduce pressure on core budgets	Demand for S Service provis Demand for D Provision of LI Whilst demand budget has be delayed. Annual audits in 2022/23. Whilst demand budget has be delayed.	upported Living placements is lower than pre-pandemic. ion has been reconfigured post-Covid. irect Payments remains high as an alternative to other service provision D day services is reduced compared to pre-pandemic levels. If for LD Residential Placements has not increased significantly, the en reduced to reflect efficiency proposals. The delivery of this has been In the for LD Supported Accommodation has not increased significantly, the en reduced to reflect efficiency proposals. The delivery of this has been
Direct Payments are explored. Commissioned LD day services is reduced compared to pre-pandemic levels. Utilisation of external funding to reduce pressure on core budgets	Demand for S Service provis Demand for D Provision of LI Whilst demand budget has be delayed. Annual audits in 2022/23. Whilst demand budget has be delayed. Recruitment is	upported Living placements is lower than pre-pandemic. ion has been reconfigured post-Covid. irect Payments remains high as an alternative to other service provision D day services is reduced compared to pre-pandemic levels. If for LD Residential Placements has not increased significantly, the en reduced to reflect efficiency proposals. The delivery of this has been In the for LD Supported Accommodation has not increased significantly, the en reduced to reflect efficiency proposals. The delivery of this has been
Commissioned LD day services is reduced compared to pre-pandemic levels. Utilisation of external funding to reduce pressure on core budgets	Demand for S Service provis Demand for D Provision of LI Whilst demand budget has be delayed. Annual audits in 2022/23. Whilst demand budget has be delayed. Recruitment is staff	upported Living placements is lower than pre-pandemic. ion has been reconfigured post-Covid. irect Payments remains high as an alternative to other service provision D day services is reduced compared to pre-pandemic levels. If for LD Residential Placements has not increased significantly, the en reduced to reflect efficiency proposals. The delivery of this has been of Direct Payments balances has recovered significantly more income of for LD Supported Accommodation has not increased significantly, the en reduced to reflect efficiency proposals. The delivery of this has been sues in respect of care workers has increased the reliance on Agency
Utilisation of external funding to reduce pressure on core budgets	Demand for S Service provis Demand for D Provision of LI Whilst demand budget has be delayed. Annual audits in 2022/23. Whilst demand budget has be delayed. Recruitment is staff Service provis	upported Living placements is lower than pre-pandemic. ion has been reconfigured post-Covid. irect Payments remains high as an alternative to other service provision D day services is reduced compared to pre-pandemic levels. If for LD Residential Placements has not increased significantly, the en reduced to reflect efficiency proposals. The delivery of this has been of Direct Payments balances has recovered significantly more income of for LD Supported Accommodation has not increased significantly, the en reduced to reflect efficiency proposals. The delivery of this has been sues in respect of care workers has increased the reliance on Agency ion has been reconfigured post-Covid and other opportunities e.g.
	Demand for S Service provis Demand for D Provision of LI Whilst demand budget has be delayed. Annual audits in 2022/23. Whilst demand budget has be delayed. Recruitment is staff Service provis Direct Paymer	upported Living placements is lower than pre-pandemic. ion has been reconfigured post-Covid. irect Payments remains high as an alternative to other service provision D day services is reduced compared to pre-pandemic levels. If for LD Residential Placements has not increased significantly, the en reduced to reflect efficiency proposals. The delivery of this has been of Direct Payments balances has recovered significantly more income of for LD Supported Accommodation has not increased significantly, the en reduced to reflect efficiency proposals. The delivery of this has been sues in respect of care workers has increased the reliance on Agency ion has been reconfigured post-Covid and other opportunities e.g.
	Demand for S Service provis Demand for D Provision of LI Whilst demand budget has be delayed. Annual audits in 2022/23. Whilst demand budget has be delayed. Recruitment is staff Service provis Direct Paymer Commissioned	upported Living placements is lower than pre-pandemic. ion has been reconfigured post-Covid. irect Payments remains high as an alternative to other service provision D day services is reduced compared to pre-pandemic levels. If for LD Residential Placements has not increased significantly, the en reduced to reflect efficiency proposals. The delivery of this has been of Direct Payments balances has recovered significantly more income of for LD Supported Accommodation has not increased significantly, the en reduced to reflect efficiency proposals. The delivery of this has been sues in respect of care workers has increased the reliance on Agency ion has been reconfigured post-Covid and other opportunities e.g. at are explored. It LD day services is reduced compared to pre-pandemic levels.

Budget Monitoring	 Actual 2022/23 	- Main Variances
-------------------	------------------------------------	------------------

	Working	Budget	Act	ual	EOY
Division	Expenditure ວິ	Income 600	Expenditure ಆ	Income £'000	Forecasted Ovariance for Wariance for Wariance for War War
Mantal Hackb					
Mental Health					
M Health - Commissioning	1,554	-139	1,363	-122	-175
M Health - Private/Vol Homes	7,310	-3,377	6,953	-2,780	239
M Health - Private/Vol Homes (Substance Misuse)	159	-34	310	0	186
M Health - Direct Payments	283	-45	279	-98	-57
M Health - Community Support	769	-78	613	-76	-154
M Health - Other variances					23
Support					
Departmental Support	-1,096	-3,000	-1,590	-2,163	342
Support - Other variances					14
Children's Services					
Commissioning and Social Work	7,841	-109	8,868	-262	873
Corporate Parenting & Leaving Care	1,067	-154	1,072	-393	-233
Fostering & Other Children Looked After Services	4,326	0	5,232	-115	790
Adeption Services	564	0	1,178	-544	69
Of County Placements (CS)	446	0	1,576	-31	1,098
Residential Units	849	-365	2,579	-1,053	1,041

	Feb 2023
Notes	Forecasted Ovariance for Sear
	£ 000
Recruitment issues re Social Workers. Additional budget has been allocated in 2022/23 and a wide range of initiatives are being launched to increase recruitment. Whilst demand for MH Residential Placements has not increased significantly, the	-301
budget has been reduced to reflect efficiency proposals. The delivery of this has been delayed.	573
Demand for residential and residential respite placements for mental health increasing	0
Annual audits of Direct Payments balances has recovered significantly more income in 2022/23.	31
Community Support Provision is reduced compared to pre-pandemic levels.	-179 132
Higher than anticipated legal fees (£183k) and undelivered efficiency (£98k)	24 52
Increased agency staff costs £594k re additional demand & difficulty recruiting permanent staff, legal costs £358k with additional external provision due to increased complexity of cases and increased demand for assistance to clients and their families £199k. This is partly offset by other net savings - £278k - staffing budget due to vacancies as not able to recruit and additional grant income. £140k vired Corporately at year end re pay award - not committed in February 2023 return	1,013
Maximisation of grant income supporting priorities the service had already identified and have staff working on	-245
Specialist support (mainly agency) for 2 young people with highly complex needs £419k. Boarded out costs re demand, allowance increases and additional payments to connected carers £285k. Enhancement costs re more complex children in placements £53k, transport to school costs £64k re demand & increased fuel costs, panel & other staff costs £49k, promotion costs £9k. Increase in Special Guardianship Orders (SGO's) £27k. This is offset by additional WG grant £116k	702
Increased staffing costs including agency staff re ongoing service demands and	56
maternity leave cover required for 3 members of the team 3 new highly complex placements in 2022/23	1,105
£787k Garreglwyd - significant agency staff costs due to difficulty recruiting to vacant posts & sickness cover. £254k overspend at the new Ty Magu Residential Unit - increased staffing costs re complex placements £412k (including £77k agency staff costs) and other running costs £62k, with no budget for non-staffing costs. This is offset by £220k WG grant	954

Budget Monitoring - Actual 2022/23 - Main Variances

	Working	g Budget	Act	tual	EOY
Division	Expenditure ເວ	Income £'000	Expenditure 00	Income £'000	Forecasted ovariance for Survey
Respite Units	1,064	-12	1,090	-8	3.
Supporting Childcare	1,708	-1,096	1,810	-1,455	-25
Short Breaks and Direct Payments	689	-59	1,563	-446	487
Other Family Services incl Young Carers and ASD	946	-577	1,107	-820	-83
Children's Services Mgt & Support (inc Eclipse)	1,165	-164	1,602	-689	-88
Children's Services - Other Variances					4
Grand Total					6,254

Forecasted o Variance for Survey Year
31
-257
487
-83
-88
4
6,254

Overspend mainly in relation to back-dated Covid19 related enhancement payments for residential staff Maximisation of grant income supporting priorities the service had already identified and have staff working on Increased demand for Direct Payments since change in legislation, further pressures linked to Covid19 & lack of commissioned services available £218k. Also increased demand for 1-2-1 support under Short Breaks due to lack of available location based services £441k, partly offset by WG grant - £172k Maximisation of grant income, partially offsetting overspends elsewhere within the division 1 Service Manager reducing their hours and 2 others being on a lower point in the grade with budget held at top of grade £22k, reduced expenditure re delayed activity until 2023/24 £20k & maximisation of grant income, partially offsetting overspends	N	lotes
Maximisation of grant income supporting priorities the service had already identified and have staff working on Increased demand for Direct Payments since change in legislation, further pressures linked to Covid19 & lack of commissioned services available £218k. Also increased demand for 1-2-1 support under Short Breaks due to lack of available location based services £441k, partly offset by WG grant - £172k Maximisation of grant income, partially offsetting overspends elsewhere within the division 1 Service Manager reducing their hours and 2 others being on a lower point in the grade with budget held at top of grade £22k, reduced expenditure re delayed activity until 2023/24 £20k & maximisation of grant income, partially offsetting overspends		
linked to Covid19 & lack of commissioned services available £218k. Also increased demand for 1-2-1 support under Short Breaks due to lack of available location based services £441k, partly offset by WG grant - £172k Maximisation of grant income, partially offsetting overspends elsewhere within the division 1 Service Manager reducing their hours and 2 others being on a lower point in the grade with budget held at top of grade £22k, reduced expenditure re delayed activity until 2023/24 £20k & maximisation of grant income, partially offsetting overspends	Ν	Maximisation of grant income supporting priorities the service had already identified
Maximisation of grant income, partially offsetting overspends elsewhere within the division 1 Service Manager reducing their hours and 2 others being on a lower point in the grade with budget held at top of grade £22k, reduced expenditure re delayed activity until 2023/24 £20k & maximisation of grant income, partially offsetting overspends	liı d	nked to Covid19 & lack of commissioned services available £218k. Also increased lemand for 1-2-1 support under Short Breaks due to lack of available location based
grade with budget held at top of grade £22k, reduced expenditure re delayed activity until 2023/24 £20k & maximisation of grant income, partially offsetting overspends	N	Maximisation of grant income, partially offsetting overspends elsewhere within the
eisewhere within the division £46k	g u	rade with budget held at top of grade £22k, reduced expenditure re delayed activity

_	
	Feb 2023
	Forecasted Ovariance for Wariance for Wariance for War Year
	41
	-60
	538
	-78
	-24
	10
	6,920

		Working	Budget			EOY			
Division	Expenditure ೦೦	ຕ Goome Oo	Net non- controllable	₽,000	Expenditure ೦೦	ຕິ Gome Oo Oo	Net non- controllable ີ	£'000	Forecasted o
Adult Services								2000	
Older People									
Older People - Commissioning	4,665	-912	1,441	5,195	4,443	-814	1,441	5,070	-125
Older People - LA Homes	11,325	-4,917	2,904	9,311	11,252	-4,426	2,904	9,729	418
Older People - Supported Living	106	0	0	106	85	0	0	85	-21
Older People - Private/ Vol Homes	29,412	-13,241	328	16,499	30,975	-14,694	328	16,610	111
Older People - Private Day Care	34	0	0	34	54	0	0	54	19
Older People - Extra Care	927	0	10	937	933	0	10	943	7
Older People - LA Home Care	8,641	0	2,197	10,838	8,926	-225	2,197	10,898	60
Older People - MOW's	0	0	0	0	0	0	0	0	0
Older People - Direct Payments	1,338	-313	6	1,031	1,468	-679	6	795	-236
Older People - Grants	2,963	-2,538	16	440	3,496	-3,140	16	372	-68
Older People - Private Home Care	9,755	-2,638	116	7,233	10,331	-3,196	116	7,250	17
Older People - Ssmmss	736	-349	267	653	575	-274	267	567	-86
Older People - Careline	2,219	-1,037	1	1,184	3,382	-2,201	1	1,182	-1
Older People - Enablement	2,143	-485	473	2,131	1,860	-489	473	1,844	-287
Older People - Day Services	545	-17	163	691	634	-12	163	784	93
Older People - Private Day Services	239	0	0	239	77	0	0	77	-162
Older People Total	75,049	-26,448	7,922	56,522	78,490	-30,151	7,922	56,261	-261
•									
Physical Disabilities									
Phys Dis - Commissioning & OT Services	891	-301	142	732	674	-168	142	648	-84
Phys Dis - Private/Vol Homes	1,604	-313	13	1,304	1,233	-98	13	1,148	-156
Phys Dis - Group Homes/Supported Living	1,479	-174	12	1,317	904	-123	12	793	-524
Phys Dis - Community Support	191	0	1	193	142	0	1	143	-50
Phys Dis - Private Home Care	359	-92	3	269	671	-120	3	554	285
Phys Dis - Aids & Equipment	904	-424	252	732	1,316	-814	252	755	23
Phys Dis - Grants	174	0	0	174	158	0	0	158	-17
Phys Dis - Direct Payments	3,276	-603	14	2,687	3,550	-500	14	3,064	377
Ph ys Dis - Manual Handling	4	0	0	4	0	0	0	0	-4
Phes Dis - Independent Living Fund	37	0	0	37	37	0	0	37	0
Physical Disabilities Total	8,919	-1,909	439	7,449	8,685	-1,824	439	7,300	-149
<u> </u>									
÷									

1		Feb 2023
	Notes	Forecasted o
	Recruitment issues re Social Workers. Additional budget has been allocated in 2022/23 and a wide range of initiatives are being launched to increase recruitment.	-110
	Cost pressures re staffing - both in year unfunded pay award	664
1	and increased use of agency staff	0
		448
		21
+		128
1		0
	Annual audits of Direct Payments balances has recovered significantly more income in 2022/23.	172
		-11
		-96
		0
	Demand for reablement services remains high but capacity to deliver is constrained by staff recruitment issues. A wide range of initiatives have been launched to address this.	-412
	of initiatives have been launched to address this.	-317
	Service provision has been reconfigured post-Covid and other opportunities e.g. Direct Payments are explored.	-0
		758
		-68
	Demand for residential placements is lower than pre-pandemic. Demand levels are increasing slowly.	-301
	Demand for Supported Living placements is lower than pre- pandemic.	-438
	Coming any delay has been reconfirmed and Could	-46
	Service provision has been reconfigured post-Covid.	0 -4
		-1
	Demand for Direct Payments remains high as an alternative to other service provision	486
		0
-		-22
		-394

	Working Budget				EOY				
Division	Expenditure	Income	Net non- controllable	Net	Expenditure	Income	Net non- controllable	Net	Forecasted Variance for Year
	£'000	£'000	£'000	£'000	£'000	£'000	£'000	£'000	£'000
Learning Disabilities									
Learn Dis - Employment & Training	1,819	-141	528	2,206	1,640	-64	528	2,104	-102
Learn Dis - Commissioning	1,100	-62	307	1,345	1,018	-63	307	1,262	-84
Learn Dis - Private/Vol Homes	14,092	-4,482	81	9,690	15,026	-4,324	81	10,783	1,093
Learn Dis - Direct Payments	4,677	-572	23	4,128	5,534	-1,532	23	4,026	-103
Learn Dis - Group Homes/Supported Living	11,399	-990	84	10,493	15,730	-3,515	84	12,299	1,806
Learn Dis - Adult Respite Care	1,191	-812	299	678	1,312	-812	299	799	121
Learn Dis - Home Care Service	367	-161	4	210	398	-343	4	59	-151
Learn Dis - Day Services	2,451	-211	723	2,963	2,345	-114	723	2,954	-9
Learn Dis - Private Day Services	490	-84	11	418	357	-57	11	312	-106
Learn Dis - Transition Service	563	0	197	760	619	0	197	816	56
Learn Dis - Community Support	2,710	-162	24	2,572	2,768	-260	24	2,532	-39
Learn Dis - Grants	166	125	5	296	370	-181	5	194	-102
Learn Dis - Adult Placement/Shared Lives	2,609	-1,900	207	916	2,395	-1,690	207	911	-5
Learn Dis/M Health - Ssmss	-145	-138	160	-123	-8	-139	160	14	136
Learn Dis - Independent Living Fund	0	0	0	0	0	0	0	0	0
Learning Disabilities Total	43,490	-9,590	2,653	36,552	49,504	-13,092	2,653	39,064	2,512
Mental Health									
M Health - Commissioning	1,554	-139	302	1,717	1,363	-122	302	1,542	-175
M Health - Private/Vol Homes	7,310	-3,377	41	3,975	6,953	-2,780	41	4,214	239
M Health - Private/Vol Homes (Substance Misuse)	159	-34	0	125	310	0	0	310	186
M Health - Group Homes/Supported Living	2,212	-466	7	1,753	2,270	-505	7	1,771	18
M Realth - Direct Payments	283	-45	1	239	279	-98	1	182	-57
M Bealth - Community Support	769	-78	13	704	613	-76	13	550	-154
M G ealth - Day Services	40	0	1	41	40	0	1	41	-0
M Health - Private Day Services M Health - Private Home Care	0 199	-29	0	0 171	333	-87	<u>0</u>	0 247	0 75
M Health - Substance Misuse Team	397	-141	144	400	334	-149	144	329	-71
Mental Health Total	12,924	-4,309	509	9,124	12,495	-3,817	509	9,187	63

	Feb 2023
Notes	Forecasted Variance for Year
	£'000
Provision of LD day services is reduced compared to pre- pandemic levels.	-188
	-91
Whilst demand for LD Residential Placements has not increased significantly, the budget has been reduced to reflect efficiency proposals. The delivery of this has been delayed.	1,132
Annual audits of Direct Payments balances has recovered significantly more income in 2022/23.	465
Whilst demand for LD Supported Accommodation has not increased significantly, the budget has been reduced to reflect efficiency proposals. The delivery of this has been delayed.	1,894
Recruitment issues in respect of care workers has increased the reliance on Agency staff	103
Service provision has been reconfigured post-Covid and other opportunities e.g. Direct Payments are explored.	-0
	-249
Commissioned LD day services is reduced compared to pre- pandemic levels.	-362
	39 -0
Utilisation of external funding to reduce pressure on core budgets	-0
adagoto	-566
Undelivered efficiency re management from 2018/19, 2020/21 and 2021/22	35
	0
	2,212
Recruitment issues re Social Workers. Additional budget has been allocated in 2022/23 and a wide range of initiatives are being launched to increase recruitment.	-301
Whilst demand for MH Residential Placements has not increased significantly, the budget has been reduced to reflect efficiency proposals. The delivery of this has been delayed.	573
Demand for residential and residential respite placements for mental health increasing	0
Applied guidite of Direct Douments belonges has recovered	192
Annual audits of Direct Payments balances has recovered significantly more income in 2022/23.	31
Community Support Provision is reduced compared to pre- pandemic levels.	-179
	- <u>0</u>
	-0
	-60
	257

		Working	Budget			Act	ual		EOY		Feb 2023
Division	Expenditure ວິດ	Income £'000	Net non- 00 controllable ຜິ	£'000	Expenditure 00	Income 600	Net non- controllable นี	£'000	Forecasted ovariance for Survey Year	Notes	Forecasted overiance for 60 Year
O											
Support										Higher than anticipated legal fees (£183k) and undelivered	
Departmental Support	-1,096	-3,000	1,456	-2,639	-1,590	-2,163	1,456	-2,297	342	efficiency (£98k)	24
Performance, Analysis & Systems	-34	-85	145	27	-42	-87	145	16	-11		38
VAWDASV Adult Safeguarding & Commissioning	1,004	-980	24	49	1,052	-1,026	24	50	1		-0
Team	2,133	-243	450	2,339	2,164	-216	450	2,398	59		15
Regional Collaborative	1,335	-1,331	869	873	1,069	-1,103	869	836	-37		-0
Holding Acc-Transport Support Total	249 3.592	-296 -5.934	176 3.120	129 778	159 2.812	-204 -4.799	176 3.120	131 1.134	356		- <u>1</u> 76
Support Total	3,392	-5,954	3,120	110	2,012	-4,799	3,120	1,134	330		10
Children's Services											
Commissioning and Social Work	7,841	-109	2,958	10,690	8,868	-262	2,958	11,564	873	Increased agency staff costs £594k re additional demand & difficulty recruiting permanent staff, legal costs £358k with additional external provision due to increased complexity of cases and increased demand for assistance to clients and their families £199k. This is partly offset by other net savings - £278k - staffing budget due to vacancies as not able to recruit and additional grant income. £140k vired Corporately at year end re pay award - not committed in February 2023 return	1,013
Corporate Parenting & Leaving Care	1,067	-154	176	1,089	1,072	-393	176	856	-233	Maximisation of grant income supporting priorities the service had already identified and have staff working on	-245
Fostering & Other Children Looked After Services	4,326	0	223	4,549	5,232	-115	223	5,339	790	Specialist support (mainly agency) for 2 young people with highly complex needs £419k. Boarded out costs re demand, allowance increases and additional payments to connected carers £285k. Enhancement costs re more complex children in placements £53k, transport to school costs £64k re demand & increased fuel costs, panel & other staff costs £49k, promotion costs £9k. Increase in Special Guardianship Orders (SGO's) £27k. This is offset by additional WG grant £116k	702
Adoption Services	564	0	172	736	1,178	-544	172	805	69	Increased staffing costs including agency staff re ongoing service demands and maternity leave cover required for 3 members of the team	56
Out of County Placements (CS)	446	0	4	450	1,576	-31	4	1,549	1,098	3 new highly complex placements in 2022/23	1,105
Residential Units ດ ນ ດ	849	-365	386	871	2,579	-1,053	386	1,911	1,041	£787k Garreglwyd - significant agency staff costs due to difficulty recruiting to vacant posts & sickness cover. £254k overspend at the new Ty Magu Residential Unit - increased staffing costs re complex placements £412k (including £77k agency staff costs) and other running costs £62k, with no budget for non-staffing costs. This is offset by £220k WG grant	954
Respite Units	1,064	-12	279	1,331	1,090	-8	279	1,362	31	Overspend mainly in relation to back-dated Covid19 related enhancement payments for residential staff	41
Supporting Childcare	1,708	-1,096	495	1,106	1,810	-1,455	495	849	-257	Maximisation of grant income supporting priorities the service had already identified and have staff working on	-60

	Working Budget Actual							EOY	
Division	Expenditure ಲಿ	Income £'000	Net non- 00 controllable ຜິ	Net £'000	Expenditure 00	Income 500	Net non- 00 controllable ຜິ	£'000	Forecasted ovariance for Syear
	2 000	£ 000	2.000	£ 000	£ 000	£ 000	£ 000	2 000	2 000
Short Breaks and Direct Payments	689	-59	21	651	1,563	-446	21	1,138	487
Children's/Family Centres and Playgroups	962	-667	280	575	1,011	-713	280	578	3
CCG - Flying Start & Families First Grant	5,405	-5,397	407	414	5,302	-5,294	407	415	1
Other Family Services incl Young Carers and ASD	946	-577	148	517	1,107	-820	148	434	-83
Children's Services Mgt & Support (inc Eclipse)	1,165	-164	211	1,212	1,602	-689	211	1,124	-88
Children's Services Total	27,032	-8,600	5,760	24,192	33,989	-11,824	5,760	27,925	3,733
TOTAL 500 HEALTH & 000 H									
TOTAL FOR HEALTH & SOCIAL SERVICES	171,005	-56,791	20,402	134,617	185,975	-65,507	20,402	140,870	6,254

Notes	Per Year Year
Increased demand for Direct Payments since change in legislation, further pressures linked to Covid19 & lack of commissioned services available £218k. Also increased demand for 1-2-1 support under Short Breaks due to lack of available location based services £441k, partly offset by WG grant - £172k	538
	10
	0
Maximisation of grant income, partially offsetting overspends elsewhere within the division	-78
1 Service Manager reducing their hours and 2 others being on a lower point in the grade with budget held at top of grade £22k, reduced expenditure re delayed activity until 2023/24 £20k & maximisation of grant income, partially offsetting overspends elsewhere within the division £46k	-24
	4,011
	6,920

2022/23 Savings Monitoring Report Health & Social Services Scrutiny Committee 4th October 2023

1 Summary position as at : 31st March 2023 £265 k variance from delivery target

	2022/23 Savings monitoring			
	2022/23	2022/23	2022/23	
	Target	Delivered	Variance	
	£'000	£'000	£'000	
ducation & Children	150	0	150	
ommunities	1,453	1,338	115	
	1,603	1,338	265	

2 Analysis of delivery against target for managerial and policy decisions:

Managerial £265 k Off delivery target Policy £0 k ahead of target

	MANAGERIAL						
	2022/23	2022/23	2022/23				
	Target	Delivered	Variance				
	£'000	£'000	£'000				
Education & Children	150	0	150				
Communities	1,453	1,338	115				
	1,603	1,338	265				

POLICY						
2022/23	2022/23	2022/23				
Target	Delivered	Variance				
£'000	£'000	£'000				
0	0	0				
0	0	0				
0	0	0				

3 Appendix D (i): Savings proposals not on target

Appendix D (ii): Savings proposals on target (for information)

DEPARTMENT	2021/22		2022/23	2022/23	2022/23		
DEPARTIMENT	Budget	FACT FILE	Proposed	Delivered	Variance	EFFICIENCY DESCRIPTION	REASON FOR VARIANCE
	£'000		£'000	£'000	£'000		

Managerial - Off Target

Education & Children

Children's Services

011111	101 01 0 001 11000						
Garr	reglwyd ASD Residential Setting	Provision of residential care for children aged 11-19 who are autistic and have very complex needs at Garreglwyd Special Residential Unit.	150	0		The intention is to generate income at Garreglwyd from the sale of beds / residential places to neighbouring Authorities. There will be 2 spare places / beds from April 2022, which should generate sufficient income to meet the identified efficiency saving if sold at market rate.	Provision required for CCC pupils, therefore income not achievable
Tota	al Children's Services		150	0	150		

Education & Children Total 150 0 150

Communities

Adult Social Care

Residential and Supported Living	Supported Living is provided for those individuals with Learning Disabilities or Mental Health issues who need support with daily living tasks to remain in the community. Support is provided from staff in the setting which can range from a few hours to 24/7 in some circumstances. Promoting independence is a key aspect of supported living.	165	50	115	Rightsizing of placements to maximise independence and mitigate against over provision, deregistration of residential care to Supported Living. Collaborative opportunities for income including grants	Accommodation projects have been on hold and we have been unable to undertake reviews for rightsizing or progress the deregistration with providers. This work is being picked up at pace but there will not be a full effect of the year's savings due to the months where essential business and safeguarding was prioritised over strategic work.
Total Adult Social Care		165	50	115	5	•

Policy - Off Target

NOTHING TO REPORT

DEPARTMENT 22 B	2021/22 Budget	FACT FILE	2022/23 Proposed	2022/23 Delivered	2022/23 Variance	EFFICIENCY DESCRIPTION
	£'000		£'000	£'000	£'000	

Managerial - On Target

Communities

Integrated Services						
Domiciliary Care	13,980	Domiciliary Care is provided to approx. 1,000 individuals in the county in. On average over 11,000 hours per week are delivered by in-house and independent domiciliary care agencies. - Around 250 individuals receive care from two carers (known as "double handed" care) Approx. 170 individuals receive a large package of care involving 4 calls per day Fulfilled Lives is a model of domiciliary care which has been developed for individuals living with dementia which has demonstrated that the service can maintain people living at home for longer than traditional domiciliary care. The plan is to expand the service to cover the entire county The Reablement Service provides short term domiciliary care. The number of clients who receive Reablement is over 500 and 55% leave the service with no long term care package Information, Advice and Assistance (IAA) and the Carmarthenshire United Support Project (CUSP) are both preventative services which support individuals to maintain their independence without the need for statutory social services. By increasing the proportion of referrals that go through IAA or CUSP, it reduces the demand on statutory services The specialist Continence service has been established within Community Nursing. By providing the right continence products to meet the individual's continence needs, it is possible to reduce the number of visits per day of domiciliary care.	510	510	0	-To reduce the number of clients receiving small packages by 125 people (50%), in line with recommendations of Prof Bolton '-Reduce the number of people receiving 4 calls per day or more by 1%. This equates to 11 people per year. '-Increase number of people with dementia receiving Fulfilled Lives service from 85 (July 2021) to 105 in Year 1, 125 in Year 2, 140 in Year 3. (The figure in March 2019 was 39) '-To increase the number of people not requiring a long term service - To reduce double handed care by a further 20 cases in Year 1; 20 in Year 2; Maintain in Year 3.
Extra Care		Extra Care facilities provide supported accommodation as an alternative to a residential care home placement. There are 4 extra care facilities (Cartref Cynnes, Ty Dyffryn, Plas y Môr and Cwm Aur) for older people. A domiciliary care service is provided to those tenants living in the Extra Care facilities who require care and support. The aim of Extra Care is to avoid or delay the need for a residential care placement. Residential care is provided in local authority and private sector care homes for individuals who can no longer live independently in the community. Depending on the nature of their needs, their placement may be made by the local authority or jointly with the health board, or entirely by the health board if they qualify for free continuing health care (CHC).	50	50	0	EXTRA CARE Increase in number of Extra Care Category A residents with complex care needs. Extra Care is a strategy to reduce residential placements. TARGET: Increase number of people in Cat A flats from 68 (average 2020/21) to 77 by 2024/25, thereby preventing 9 placements.
Residential Homes		Residential care homes provide accommodation as well as 24-hour personal care and support for older people and adults who struggle to live independently, but do not need nursing care. Residential care homes help people manage daily life, such as assisting with getting dressed, washing and eating.	50	50	0	Residential Care Manage Demand from hospital including CHC + Out of County placement
Cross Departmental - Print		Reduction in print budgets following better ways of working	2	2	0	Reduction in print budgets following better ways of working
Cross Departmental - Travel		Reduction in travel budgets following better ways of working	25	25	0	Reduction in travel budgets following better ways of working
Total Integrated Services			637	637	0	
Adult Social Care		Shared Lives provides placements for individuals with Learning Disabilities or Mental Health issues with families that have				

<u> </u>					
Shared Lives	Shared Lives provides placements for individuals with Learning Disabilities or Mental Health issues with families that have been approved as Shared Lives Carers.	110	110	0	Shared Lives – Stepping down two individuals from residential care
Day Services	Day services are provided for individuals with a Learning Disability by a number of external providers, particularly those with the most complex needs. The vision for the in house day service is that our building based service will cater for those with the most complex needs, thus reducing the reliance on external provision.	330	330	0	Accommodating individuals with complex needs in house provision in line with transformation plans to accommodate those with the most complex needs in building based services, and maximise use of community and local authority provision to promote independence.
Print	Reduction in print budgets following better ways of working	3	3	0	Based on 50% reduction of 2021/22 budgets
Travel	Reduction in travel budgets following better ways of working	32	32	0	Based on 50% reduction of 2021/22 budgets
Total Adult Social Care		475	475	0	-

Support Services					
Print	Reduction in print budgets following better ways of working	18	18	0	Based on 50% reduction of 2021/22 budgets
Travel	Reduction in travel budgets following better ways of working	7	7	0	Based on 50% reduction of 2021/22 budgets
Postages	Reduction in postage budgets	4	4	0	Reduction in postage budgets
Departmental Managerial Restructure	The service provides business support for Social Care. The functions include payment of creditors, management of transport and premises; the assessment and collection of income for residential and non residential services; and general business support	75	75	0	Review of Managerial posts across Communities Department
Transport	The service provides transport support for Social Care.	70	70		Review of Transport for service users, making better use of the buses available, and increasing contracted in work
Print	Reduction in print budgets following better ways of working	1	1	0	Based on 50% reduction of 2021/22 budgets
Travel	Reduction in travel budgets following better ways of working	1	1	0	Based on 50% reduction of 2021/22 budgets
Total Support Services		176	176	0	

1,288 1,288 **Communities Total** 0

Tourish the second seco

Mae'r dudalen hon yn wag yn fwriadol

PWYLLGOR CRAFFU IECHYD A GWASANAETHAU CYMDEITHASOL 4^{ydd} HYDREF 2023

Adroddiad Monitro Cyllideb Cyfalaf a Refeniw 2023/24

GOFYNNIR I'R PWYLLGOR CRAFFU:

 derbyn yr Adroddiad Monitro Cyllideb ar gyfer y Gwasanaethau lechyd a Gwasanaethau Cymdeithasol, ac yn ystyried y sefyllfa cyllidebol.

Y Rhesymau:

 I ddatgan sefyllfa bresennol y gyllideb i'r Pwyllgor ar 30^{ain} Mehefin 2023, ynglyn â 2023/24.

AELODAU'R CABINET SY'N GYFRIFOL AM Y PORTFFOLIO:

- Cyng. Jane Tremlett (lechyd a Gwasanaethau Cymdeithasol)
- Cyng. Alun Lenny (Adnoddau)

Y Gyfarwyddiaeth: Gwasanaethau Corfforaethol	Swydd:	Rhif Ffôn / Cyfeiriad E-bost:
Enw Cyfarwyddwr y Gwasanaeth: Chris Moore	Cyfarwyddwr y Gwasanaethau Corfforaethol	01267 224120 CMoore@sirgar.gov.uk
Awdur yr adroddiad: Chris Moore		

EXECUTIVE SUMMARY

HEALTH & SOCIAL SERVICES SCRUTINY COMMITTEE 4th OCTOBER 2023

Revenue & Capital Budget Monitoring Report 2023/24

The Financial Monitoring Report is presented as follows:

Revenue Budgets

Appendix A

Summary position for the Health and Social Services Scrutiny Committee. Services are forecasting a £7,325k overspend.

Appendix B

Report on Main Variances on agreed budgets.

Appendix C

Detailed variances for information purposes only.

Capital Budgets

Appendix D

Details the main variances on capital schemes, which shows a forecasted variance of £44k against a net budget of £1,157k on social care projects, and a £1k variance against the Children Services projects net budget of £517k.

Appendix E

Details all Social Care and Children's Residential capital projects.

Savings Monitoring

Appendix F

The savings monitoring report.

DETAILED REPORT ATTACHED?

YES – A list of the main variances is attached to this report



IMPLICATIONS

I confirm that other than those implications which have been agreed with the appropriate Directors / Heads of Service and are referred to in detail below, there are no other implications associated with this report.

Signed:	gned: Chris Moore Director of Corporate Services						
Policy, Crime & Disorder and Equalities	Legal	Finance	ICT	Risk Management Issues	Staffing Implications	Physical Assets	
NONE	NONE	YES	NONE	NONE	NONE	YES	

3. Finance

Revenue – Health & Social Services is projecting that it will be over its approved budget by £7,325k.

<u>Capital</u> – The capital programme shows a variance of £45k against the 2023/24 approved budget.

Savings Report

The expectation is that at year end £1,582k of Managerial savings against a target of £2,027k are forecast to be delivered. There are no Policy savings put forward for 2023/24.

7. Physical Assets

The expenditure on the capital programme will result in the addition of new assets or enhancement to existing assets on the authority's asset register.

CABINET MEMBE HOLDERS AWAR YES		(Include any observations here)					
Section 100D Local Government Act, 1972 – Access to Information List of Background Papers used in the preparation of this report: THESE ARE DETAILED BELOW:							
Title of Document	_	nat the papers are available for public inspection					
5. 2 3 damone		at the papers and aramazioner public inoposition					
2023/24 Budget	Corporate Services Department	artment, County Hall, Carmarthen					
2023-28 Capital Programme	Online via corporate website – Minutes of County Council Meeting 1 st March 2023						



Health & Social Services Scrutiny Report Budget Monitoring as at 30th June 2023 - Summary

		Working	g Budget		June 2023 Forecasted				
Division	Expenditure £'000	Income £'000	Net non- controllable £'000	Net £'000	Expenditure £'000	Income £'000	Net non- controllable £'000	Net £'000	Variance for Year £'000
Adult Services Older People	76,601	-26,372	3,618	53,847	76,649	-25,818	3,618	54,449	602
Physical Disabilities	9,129	-1,910	276	7,496	9,655	-2,620	276	7,311	-185
Learning Disabilities	48,323	-11,976	1,475	37,821	48,499	-11,304	1,475	38,670	848
Mental Health	11,946	-4,323	234	7,858	12,531	-4,269	234	8,496	638
Support	11,379	-7,483	1,198	5,094	11,416	-7,468	1,198	5,146	53
Children's Services Children's Services	20,504	-995	2,630	22,139	35,366	-10,488	2,630	27,507	5,368
GRAND TOTAL	177,883	-53,059	9,430	134,254	194,116	-61,968	9,430	141,579	7,325

Budget Monitoring as at 30th June 2023 - Main Variances

	Working	Budget	Forec	June 2023	
Division	Expenditure ១០	Income £'000	Expenditure ວິດ ພັ	Income	Forecasted ovariance for So
Adult Services					
Older People					
Older People - LA Homes	10,354	-4,554	10,354	-4,080	474
Older People - Private/ Vol Homes	31,792	-14,062	32,030	-14,062	238
Older People - LA Home Care	8,387	0	7,646	-0	-741
Older People - Direct Payments	1,349	-313	1,550	-313	201
Older People - Private Home Care	10,038	-2,638	11,019	-2,638	981
Older People - Enablement	2,225	-515	1,841	-514	-382
Older People - Other variances	, -		,-		-168
Physical Disabilities					
Phys Dis - Private/Vol Homes	1,652	-314	1,535	-314	-117
Phys Dis - Group Homes/Supported	1,520	-174	1,343	-174	-177
Living Phys Dis - Direct Payments			·		
Phys Dis - Other variances	3,164	-603	3,344	-603	180 -71
Phys Dis - Other variances					-/1
Learning Disabilities					
Learn Dis - Employment & Training	2,077	-352	1,703	-207	-229
Learn Dis - Private/Vol Homes	13,970	-4,524	14,477	-4,524	507
Learn Dis - Group Homes/Supported Living	11,515	-2,295	12,296	-2,295	781
Learn Dis - Private Day Services	981	-84	829	-84	-152
Lean Dis - Other variances					-59

Notes	
Agency costs	s projected at £436k
Numbers on	waiting lists are reducing as assessed needs are being met in alternativer care packages are increasing as capacity develops in care sector.
Staffing vaca	ncies ssures from previous years remain.
Numbers on	waiting lists are reducing as assessed needs are being met in alternativer care packages are increasing as capacity develops in care sector.
Staffing vaca	ncies
Demand led	- projection based on care packages as at June 2023
Demand led	- projection based on care packages as at June 2023 - projection based on care packages as at June 2023 ssures from previous years remain.
Demand led	- projection based on care packages as at June 2023
Demand led	- projection based on care packages as at June 2023
Demand led Financial pre	- projection based on care packages as at June 2023 ssures from previous years remain.
Demand led Financial pre Provision of I	- projection based on care packages as at June 2023 ssures from previous years remain. D day services is reduced compared to pre-pandemic levels.
Demand led Financial pre Provision of I Progress bei	- projection based on care packages as at June 2023 ssures from previous years remain.
Demand led Financial pre Provision of I Progress bei alternatives t	- projection based on care packages as at June 2023 ssures from previous years remain. _D day services is reduced compared to pre-pandemic levels. ng made in the right sizing of individual packages and in developing or residential care. This is mitigated by an increase in demand and
Demand led Financial pre Provision of I Progress bei alternatives t complexity in	- projection based on care packages as at June 2023 ssures from previous years remain.
Demand led Financial pre Provision of I Progress bei alternatives t complexity in high cost ind	- projection based on care packages as at June 2023 ssures from previous years remain. _D day services is reduced compared to pre-pandemic levels. ng made in the right sizing of individual packages and in developing or residential care. This is mitigated by an increase in demand and
Demand led Financial pre Provision of I Progress bei alternatives t complexity in high cost ind allocation do	- projection based on care packages as at June 2023 ssures from previous years remain. D day services is reduced compared to pre-pandemic levels. In made in the right sizing of individual packages and in developing or residential care. This is mitigated by an increase in demand and those with a learning disability or mental health issue. In the meantime ependent providers are being commissioned and the current budget
Provision of I Progress bei alternatives t complexity in high cost ind allocation do Progress bei	- projection based on care packages as at June 2023 ssures from previous years remain. D day services is reduced compared to pre-pandemic levels. In grade in the right sizing of individual packages and in developing to residential care. This is mitigated by an increase in demand and those with a learning disability or mental health issue. In the meantime appendent providers are being commissioned and the current budget as not reflect this demand.
Provision of I Progress bei alternatives t complexity in high cost ind allocation do Progress bei alternatives t	- projection based on care packages as at June 2023 ssures from previous years remain. D day services is reduced compared to pre-pandemic levels. In grade in the right sizing of individual packages and in developing or residential care. This is mitigated by an increase in demand and those with a learning disability or mental health issue. In the meantime ependent providers are being commissioned and the current budget es not reflect this demand. In grade in the right sizing of individual packages and in developing
Provision of I Progress bei alternatives t complexity in high cost ind allocation do Progress bei alternatives t	- projection based on care packages as at June 2023 sources from previous years remain. D day services is reduced compared to pre-pandemic levels. In grade in the right sizing of individual packages and in developing or residential care. This is mitigated by an increase in demand and those with a learning disability or mental health issue. In the meantime ependent providers are being commissioned and the current budget eas not reflect this demand. In grade in the right sizing of individual packages and in developing to residential care. This is mitigated by an increase in demand and
Provision of I Progress bei alternatives t complexity in high cost ind allocation do Progress bei alternatives t complexity in high cost ind allocation do	- projection based on care packages as at June 2023 sources from previous years remain. - D day services is reduced compared to pre-pandemic levels. In g made in the right sizing of individual packages and in developing or residential care. This is mitigated by an increase in demand and those with a learning disability or mental health issue. In the meantime expendent providers are being commissioned and the current budget eas not reflect this demand. In g made in the right sizing of individual packages and in developing or residential care. This is mitigated by an increase in demand and those with a learning disability or mental health issue. In the meantime expendent providers are being commissioned and the current budget eas not reflect this demand.
Provision of I Progress bei alternatives t complexity in high cost ind allocation do Progress bei alternatives t complexity in high cost ind allocation do high cost ind allocation do As part of the	- projection based on care packages as at June 2023 sources from previous years remain. D day services is reduced compared to pre-pandemic levels. In grade in the right sizing of individual packages and in developing or residential care. This is mitigated by an increase in demand and those with a learning disability or mental health issue. In the meantime rependent providers are being commissioned and the current budget as not reflect this demand. In grade in the right sizing of individual packages and in developing to residential care. This is mitigated by an increase in demand and those with a learning disability or mental health issue. In the meantime rependent providers are being commissioned and the current budget as not reflect this demand.
Provision of I Progress bei alternatives t complexity in high cost ind allocation do Progress bei alternatives t complexity in high cost ind allocation do high cost ind allocation do As part of the	- projection based on care packages as at June 2023 sources from previous years remain. - D day services is reduced compared to pre-pandemic levels. In g made in the right sizing of individual packages and in developing or residential care. This is mitigated by an increase in demand and those with a learning disability or mental health issue. In the meantime expendent providers are being commissioned and the current budget eas not reflect this demand. In g made in the right sizing of individual packages and in developing or residential care. This is mitigated by an increase in demand and those with a learning disability or mental health issue. In the meantime expendent providers are being commissioned and the current budget eas not reflect this demand.
Provision of I Progress bei alternatives t complexity in high cost ind allocation do Progress bei alternatives t complexity in high cost ind allocation do As part of the complex nee	- projection based on care packages as at June 2023 sources from previous years remain. D day services is reduced compared to pre-pandemic levels. In grade in the right sizing of individual packages and in developing or residential care. This is mitigated by an increase in demand and those with a learning disability or mental health issue. In the meantime rependent providers are being commissioned and the current budget as not reflect this demand. In grade in the right sizing of individual packages and in developing to residential care. This is mitigated by an increase in demand and those with a learning disability or mental health issue. In the meantime rependent providers are being commissioned and the current budget as not reflect this demand.
Provision of I Progress bei alternatives t complexity in high cost ind allocation do Progress bei alternatives t complexity in high cost ind allocation do As part of the complex nee independent	- projection based on care packages as at June 2023 sources from previous years remain. D day services is reduced compared to pre-pandemic levels. In grade in the right sizing of individual packages and in developing or residential care. This is mitigated by an increase in demand and those with a learning disability or mental health issue. In the meantime rependent providers are being commissioned and the current budget as not reflect this demand. In grade in the right sizing of individual packages and in developing to residential care. This is mitigated by an increase in demand and those with a learning disability or mental health issue. In the meantime rependent providers are being commissioned and the current budget as not reflect this demand.

Budget Monitoring as at 30th June 2023 - Main Variances

	Working	Budget	Forec	asted	June 2023
Division	Expenditure ວິດ ພັ	Income	Expenditure ວິ0	Income 600	Forecasted o
Mental Health	2 000	2 000	2 000	2 000	2000
M Health - Private/Vol Homes	6,986	-3,394	7,378	-3,394	393
M Health - Group Homes/Supported Living	1,707	-446	2,232	-446	525
M Health - Other variances					-279
Support					
Support - Other variances					53
Children's Services					
Commissioning and Social Work	8,019	-115	9,282	-392	985
Corporate Parenting & Leaving Care	1,005	-61	947	-61	-58
Fostering & Other Children Looked After Services	4,843	0	5,952	-215	894
Adoption Services	591	0	670	0	80
Out of County Placements (CS)	469	0	2,376	0	1,907
Residential Settings	1,023	-361	2,016	-856	499
Sint Breaks and Direct Payments	657	0	1,719	-80	982
Other Family Services incl Young Caters and ASD	674	-294	588	-276	-68

Notes	
alternatives to recomplexity in the high cost independent of the high cost	made in the right sizing of individual packages and in developing esidential care. This is mitigated by an increase in demand and ose with a learning disability or mental health issue. In the meantime endent providers are being commissioned and the current budget not reflect this demand. made in the right sizing of individual packages and in developing esidential care. This is mitigated by an increase in demand and ose with a learning disability or mental health issue. In the meantime endent providers are being commissioned and the current budget not reflect this demand.
anocation does	lot renest this demand.
Increased agend	ev statt costs forecast F607k re additional demand & difficulty
	cy staff costs forecast £607k re additional demand & difficulty
recruiting perma	nent staff, legal costs £306k with additional external provision due to
recruiting permaincreased comp	inent staff, legal costs £306k with additional external provision due to lexity of cases and increased demand for assistance to clients and
recruiting perma increased comp their families £1 Maximisation of	unent staff, legal costs £306k with additional external provision due to lexity of cases and increased demand for assistance to clients and 88k. This is partly offset by additional grant income grant income supporting priorities the service had already identified
recruiting perma increased comp their families £1 Maximisation of and have staff w	nent staff, legal costs £306k with additional external provision due to lexity of cases and increased demand for assistance to clients and 88k. This is partly offset by additional grant income grant income supporting priorities the service had already identified yorking on
recruiting perma increased comp their families £1 Maximisation of and have staff w Increased costs	nent staff, legal costs £306k with additional external provision due to lexity of cases and increased demand for assistance to clients and 88k. This is partly offset by additional grant income grant income supporting priorities the service had already identified yorking on associated with providing specialist support and fostering placemen
recruiting permaincreased comp their families £1 Maximisation of and have staff velocities Increased costs for young people	nent staff, legal costs £306k with additional external provision due to lexity of cases and increased demand for assistance to clients and 88k. This is partly offset by additional grant income grant income supporting priorities the service had already identified vorking on associated with providing specialist support and fostering placements / children looked after, some with highly complex needs £445k,
recruiting permaincreased comp their families £1 Maximisation of and have staff v Increased costs for young people Special Guardia	nent staff, legal costs £306k with additional external provision due to lexity of cases and increased demand for assistance to clients and 88k. This is partly offset by additional grant income grant income supporting priorities the service had already identified vorking on associated with providing specialist support and fostering placement of children looked after, some with highly complex needs £445k, inship Orders (SGO's) £43k, Fostering £621k. This is partly offset by
recruiting permaincreased comp their families £1 Maximisation of and have staff vincreased costs for young people Special Guardia additional WG of	unent staff, legal costs £306k with additional external provision due to lexity of cases and increased demand for assistance to clients and 88k. This is partly offset by additional grant income grant income supporting priorities the service had already identified vorking on associated with providing specialist support and fostering placement of children looked after, some with highly complex needs £445k, anship Orders (SGO's) £43k, Fostering £621k. This is partly offset by grant £215k
recruiting permaincreased comptheir families £1 Maximisation of and have staff valoreased costs for young people Special Guardia additional WG of Overspend main	nnent staff, legal costs £306k with additional external provision due to lexity of cases and increased demand for assistance to clients and 88k. This is partly offset by additional grant income grant income supporting priorities the service had already identified vorking on associated with providing specialist support and fostering placemente / children looked after, some with highly complex needs £445k, anship Orders (SGO's) £43k, Fostering £621k. This is partly offset by trant £215k.
recruiting permaincreased comp their families £1 Maximisation of and have staff vincreased costs for young people Special Guardia additional WG of Overspend maintravelling costs	unent staff, legal costs £306k with additional external provision due to lexity of cases and increased demand for assistance to clients and 88k. This is partly offset by additional grant income grant income supporting priorities the service had already identified vorking on associated with providing specialist support and fostering placement of children looked after, some with highly complex needs £445k, anship Orders (SGO's) £43k, Fostering £621k. This is partly offset by grant £215k
recruiting permaincreased comptheir families £1 Maximisation of and have staff values for young people Special Guardia additional WG of Overspend maintravelling costs Several ongoing number of place	unent staff, legal costs £306k with additional external provision due to lexity of cases and increased demand for assistance to clients and 88k. This is partly offset by additional grant income grant income supporting priorities the service had already identified vorking on associated with providing specialist support and fostering placement of children looked after, some with highly complex needs £445k, anship Orders (SGO's) £43k, Fostering £621k. This is partly offset by grant £215k. The providing service demands of the ongoing service demands of the
recruiting permaincreased comptheir families £1 Maximisation of and have staff valenceased costs for young people Special Guardia additional WG of Overspend maintravelling costs Several ongoing number of place £499k Garreglw	ninent staff, legal costs £306k with additional external provision due to lexity of cases and increased demand for assistance to clients and 88k. This is partly offset by additional grant income grant income supporting priorities the service had already identified vorking on associated with providing specialist support and fostering placements / children looked after, some with highly complex needs £445k, inship Orders (SGO's) £43k, Fostering £621k. This is partly offset by grant £215k.
recruiting permaincreased comptheir families £1 Maximisation of and have staff valenceased costs for young people Special Guardia additional WG of Overspend maintravelling costs Several ongoing number of place £499k Garreglw vacant posts &	ninent staff, legal costs £306k with additional external provision due to lexity of cases and increased demand for assistance to clients and 88k. This is partly offset by additional grant income grant income supporting priorities the service had already identified vorking on associated with providing specialist support and fostering placements / children looked after, some with highly complex needs £445k, inship Orders (SGO's) £43k, Fostering £621k. This is partly offset by grant £215k.
recruiting permaincreased comptheir families £1 Maximisation of and have staff wincreased costs for young people Special Guardia additional WG of Overspend maintravelling costs Several ongoing number of place £499k Garreglw vacant posts & residential settir	unent staff, legal costs £306k with additional external provision due to lexity of cases and increased demand for assistance to clients and 88k. This is partly offset by additional grant income grant income supporting priorities the service had already identified vorking on associated with providing specialist support and fostering placements / children looked after, some with highly complex needs £445k, inship Orders (SGO's) £43k, Fostering £621k. This is partly offset by trant £215k. The interval of the providing specialist support and governed by the service demands of the service deman
recruiting permaincreased comptheir families £1 Maximisation of and have staff valenceased costs for young people Special Guardia additional WG of Overspend maintravelling costs Several ongoing number of place £499k Garreglw vacant posts & residential settir Increased demaindressed compthes setting the serior serior setting the serior serior serior setting the serior ser	unent staff, legal costs £306k with additional external provision due to lexity of cases and increased demand for assistance to clients and 88k. This is partly offset by additional grant income grant income supporting priorities the service had already identified vorking on associated with providing specialist support and fostering placements / children looked after, some with highly complex needs £445k, anship Orders (SGO's) £43k, Fostering £621k. This is partly offset by grant £215k. The injury is relation to increased staffing costs, including agency staff and re ongoing service demands grant for the increase in the sements compared with 2022/23 and - significant agency staff costs forecast due to difficulty recruiting sickness cover. £399k forecast overspend for the new Ty Magung being offset by £399k WG grant.
recruiting permaincreased comptheir families £1 Maximisation of and have staff valenceased costs for young people Special Guardia additional WG of Overspend maintravelling costs Several ongoing number of place £499k Garreglw vacant posts & residential settir Increased demailack of commissioners and the service of the se	unent staff, legal costs £306k with additional external provision due to lexity of cases and increased demand for assistance to clients and 88k. This is partly offset by additional grant income grant income supporting priorities the service had already identified vorking on associated with providing specialist support and fostering placements / children looked after, some with highly complex needs £445k, anship Orders (SGO's) £43k, Fostering £621k. This is partly offset by grant £215k. The injury is relation to increased staffing costs, including agency staff and re ongoing service demands grant for the increase in the sements compared with 2022/23 and - significant agency staff costs forecast due to difficulty recruiting sickness cover. £399k forecast overspend for the new Ty Magung being offset by £399k WG grant. The individual services available £363k. Also increased demand for 1-2-1
recruiting permaincreased comptheir families £1 Maximisation of and have staff vincreased costs for young people Special Guardia additional WG of Overspend maintravelling costs Several ongoing number of place £499k Garreglw vacant posts & residential settir Increased demalack of commiss support under S	unent staff, legal costs £306k with additional external provision due to lexity of cases and increased demand for assistance to clients and 88k. This is partly offset by additional grant income grant income supporting priorities the service had already identified vorking on associated with providing specialist support and fostering placements / children looked after, some with highly complex needs £445k, anship Orders (SGO's) £43k, Fostering £621k. This is partly offset by grant £215k. The injury is relation to increased staffing costs, including agency staff and re ongoing service demands grant for the increase in the sements compared with 2022/23 and - significant agency staff costs forecast due to difficulty recruiting sickness cover. £399k forecast overspend for the new Ty Magung being offset by £399k WG grant.

Budget Monitoring as at 30th June 2023 - Main Variances

	Working	g Budget	Forec	asted	
Division	Expenditure	Income	Expenditure	Income	
	£'000	£'000	£'000	£'000	
Children's Services Mgt & Support (inc Eclipse)	1,189	-164	2,222	-1,073	
Children's Services - Other Variances					
Grand Total					

June 2023
Forecasted overlance for Survey
124
22
7,325

Signal Forecasted	Notes
124	Large increase in number of Unaccompanied Children resulting in more expensive placement costs in excess of the fixed income received £203k, additional Carefirst / Eclipse system costs £22k. This is partially offset by savings by not replacing 2 x vacant posts within the management and administration teams £101k
22	
325	

		Working	Budget			June 2023			
Division	Expenditure	Income	Net non- controllable	Net	Expenditure	Income	Net non- controllable	Net	Forecasted Variance for Year
	£'000	£'000	£'000	£'000	£'000	£'000	£'000	£'000	£'000
Adult Services									
Older People									
Older People - Commissioning	4,413	-629	675	4,458	4,393	-595	675	4,473	14
Older People - LA Homes	10,354	-4,554	1,319	7,120	10,354	-4,080	1,319	7,594	474
Older People - Supported Living	109	0	0	109	109	0	0	109	0
Older People - Private/ Vol Homes	31,792	-14,062	328	18,058	32,030	-14,062	328	18,296	238
Older People - Private Day Care	35	0	0	35	48	0	0	48	14
Older People - Extra Care	677	0	10	687	677	0	10	687	0
Older People - LA Home Care	8,387	0	750	9,137	7,646	-0	750	8,396	-741
Older People - MOW's	6	-6	0	-0	6	-6	0	-0	0
Older People - Direct Payments	1,349	-313	6	1,043	1,550	-313	6	1,244	201
Older People - Grants	2,546	-2,182	16	379	2,546	-2,182	16	379	0
Older People - Private Home Care	10,038	-2,638	116	7,516	11,019	-2,638	116	8,497	981
Older People - Ssmmss	1,351	-303	99	1,147	1,335	-303	99	1,131	-17
Older People - Careline	2,219	-1,077	4	1,146	2,219	-1,077	4	1,146	0
Older People - Enablement	2,225	-515	174	1,883	1,841	-514	174	1,501	-382
Older People - Day Services	852	-92	122	882	711	-48	122	785	-96
Older People - Private Day Services	247	0	0	247	165	0	0	165	-83
Older People Total	76,601	-26,372	3,618	53,847	76,649	-25,818	3,618	54,449	602
Physical Disabilities	200	001	40		700	4.55	40	0.10	- 10
Phys Dis - Commissioning & OT Services	883	-301	42	623	726	-155	42	613	-10
Phys Dis - Private/Vol Homes	1,652	-314	13	1,352	1,535	-314	13	1,234	-117
Phys Dis - Group Homes/Supported Living	1,520	-174	12	1,357	1,343	-174	12	1,181	-177
Phys Dis - Community Support	196	0	1	197	144	0	1	145	-52
Phys Dis - Private Home Care	357	-92	3	268	357	-92	3	268	0
Phys Dis - Aids & Equipment	1,129	-424	190	894	1,985	-1,281	190	894	0
Phys Dis - Grants	170	0	0	170	161	0	0	161	-9
Phys Dis - Direct Payments	3,164	-603	14	2,575	3,344	-603	14	2,755	180
Phys Dis - Manual Handling	4	0	0	4	4	0	0	4	0
Phys Dis - Independent Living Fund	55	0	0	55	55	0	0	55	0
Physical Disabilities Total	9,129	-1,910	276	7,496	9,655	-2,620	276	7,311	-185

Notes
Agency costs projected at £436k
Numbers on waiting lists are reducing as assessed needs are being met in alternative ways. However care packages are increasing as capacity develops in care sector.
Staffing vacancies
Financial pressures from previous years remain.
Numbers on waiting lists are reducing as assessed needs are being met in alternative ways. However care packages are increasing as capacity develops in care sector.
Staffing vacancies
Demand led - projection based on care packages as at June 2023
Demand led - projection based on care packages as at June 2023
Financial pressures from previous years remain.

		Working	Budget			Forec	asted		June 2023	
Division	Expenditure 600	Income £'000	Net non- 00 controllable นี	£,000	Expenditure 600	Income £'000	Net non- 00 controllable	£'000	Forecasted overiance for Sear	Notes
Learning Disabilities	2 000	2 000	2 000	2 000	2 000	2 000	2 000	2 000	2 000	
Learn Dis - Employment & Training	2,077	-352	359	2,084	1,703	-207	359	1,855	-229	Provision of LD day services is reduced compared to pre- pandemic levels.
Learn Dis - Commissioning	1,057	-37	144	1,163	1,065	-37	144	1,172	9	
Learn Dis - Private/Vol Homes	13,970	-4,524	81	9,527	14,477	-4,524	81	10,034	507	Progress being made in the right sizing of individual packages and in developing alternatives to residential care. This is mitigated by an increase in demand and complexity in those with a learning disability or mental health issue. In the meantime, high cost independent providers are being commissioned and the current budget allocation does not reflect this demand.
Learn Dis - Direct Payments	5,905	-572	23	5,357	5,895	-572	23	5,346	-11	
Learn Dis - Group Homes/Supported Living	11,515	-2,295	84	9,303	12,296	-2,295	84	10,085	781	Progress being made in the right sizing of individual packages and in developing alternatives to residential care. This is mitigated by an increase in demand and complexity in those with a learning disability or mental health issue. In the meantime, high cost independent providers are being commissioned and the current budget allocation does not reflect this demand.
Learn Dis - Adult Respite Care	1,159	-812	119	467	1,224	-812	119	531	64	
Learn Dis - Home Care Service	365	-161	4	208	365	-161	4	208	0	
Learn Dis - Day Services	3,022	-553	401	2,871	2,625	-255	401	2,771	-100	
Learn Dis - Private Day Services	981	-84	11	909	829	-84	11	757	-152	As part of the transformation of day services, we are providing for those with the most complex needs in our buildings as an alternative to commissioning services from independent providers. This has resulted in significant savings. However due to increased demand and complexity there will need to be further staff resource to continue with this strategy
Learn Dis - Transition Service	570	0	97	667	552	0	97	649	-18	
Learn Dis - Community Support	3,576	-162	24	3,438	3,505	-162	24	3,366	-71	
Learn Dis - Grants	465	-162	5	308	465	-162	5	308	0	
Learn Dis - Adult Placement/Shared Lives	3,095	-2,104	84	1,075	2,868	-1,885	84	1,068	-7	
Learn Dis/M Health - Ssmss	566	-158	38	447	631	-148	38	521	74	
Learn Dis - Independent Living Fund	0 48,323	0 -11.976	0 1,475	0 37,821	0	- 11.304	0 1,475	38,670	848	
Learning Disabilities Total	48,323	-11,976	1,475	31,821	48,499	-11,304	1,475	38,670	848	

		Working	Budget			Forec	asted		June 2023	
Division	Expenditure 600	Income £'000	Net non- 0 controllable นี	£,000	Expenditure 500	Income £'000	Net non- 00 controllable	£'000	Forecasted ovariance for Sear	Notes
Mental Health	2 000	2 000	2 000	2 000	2 000	2 000	2 000	2 000	2 000	
M Health - Commissioning	1,518	-155	83	1.445	1.324	-102	83	1.305	-140	Staff vacancies
M Health - Private/Vol Homes	6,986	-3,394	41	3,632	7,378	-3,394	41	4,025	393	Progress being made in the right sizing of individual packages and in developing alternatives to residential care. This is mitigated by an increase in demand and complexity in those with a learning disability or mental health issue. In the meantime, high cost independent providers are being commissioned and the current budget allocation does not reflect this demand.
M Health - Private/Vol Homes (Substance	158	-34	0	124	158	-34	0	124	0	
Misuse) M Health - Group Homes/Supported Living	1,707	-446	7	1,268	2,232	-446	7	1,793	525	Progress being made in the right sizing of individual packages and in developing alternatives to residential care. This is mitigated by an increase in demand and complexity in those with a learning disability or mental health issue. In the meantime, high cost independent providers are being commissioned and the current budget allocation does not reflect this demand.
M Health - Direct Payments	287	-45	1	242	283	-45	1	238	-4	
M Health - Community Support	816	-78	13	751	728	-78	13	664	-87	
M Health - Day Services	1	0	0	1	1	0	0	1	0	
M Health - Private Day Services	0	0	0	0	0	0	0	0	0	
M Health - Private Home Care	92	-29	1	65	92	-29	1	65	0	
M Health - Substance Misuse Team	381	-141	88	328	334	-141	88	281	-48	
Mental Health Total	11,946	-4,323	234	7,858	12,531	-4,269	234	8,496	638	
0										
Support Deportmental Support	4 227	2.022	700	2,114	4.256	2.022	700	2,132	18	
Departmental Support Performance, Analysis & Systems	4,337 698	-3,022 -162	799 44	580	4,356 698	-3,023 -162	799 44	580	0	
VAWDASV	980	-980	8	8	980	-980	8	8	0	
Adult Safeguarding & Commissioning										
Team	1,859	-70	100	1,889	2,037	-213	100	1,924	35	
Regional Collaborative	1.876	-1.363	148	661	1.876	-1.363	148	661	0	
Holding Acc-Transport	1,629	-1,886	98	-159	1,469	-1.727	98	-159	-0	
Support Total	11,379	-7,483	1,198	5,094	11,416	-7,468	1,198	5,146	53	
Children's Services										
Commissioning and Social Work	8,019	-115	1,691	9,596	9,282	-392	1,691	10,581	985	Increased agency staff costs forecast £607k re additional demand & difficulty recruiting permanent staff, legal costs £306k with additional external provision due to increased complexity of cases and increased demand for assistance to clients and their families £188k. This is partly offset by additional grant income
Coporate Parenting & Leaving Care	1,005	-61	71	1,016	947	-61	71	958	-58	Maximisation of grant income supporting priorities the service had already identified and have staff working on

		Working	Budget			Forec	asted		June 2023	
Division	Expenditure 00	Income £'000	Net non- 00 controllable ฉี	Net £'000	Expenditure ೦೦	Income £'000	Net non- 00 controllable ຜ	Net €1000	Forecasted overlance for Sear	Notes
	£ 000	£ 000	£ 000	£ 000	£ 000	£ 000	£ 000	2.000	£ 000	Increased costs associated with providing specialist support
Fostering & Other Children Looked After Services	4,843	0	44	4,887	5,952	-215	44	5,781	894	and fostering placements for young people / children looked after, some with highly complex needs £445k, Special Guardianship Orders (SGO's) £43k, Fostering £621k. This is partly offset by additional WG grant £215k
Adoption Services	591	0	37	628	670	0	37	708	80	Overspend mainly in relation to increased staffing costs, including agency staff and travelling costs re ongoing service demands
Out of County Placements (CS)	469	0	4	473	2,376	0	4	2,380	1,907	Several ongoing, highly complex placements in 2023/24, with an increase in the number of placements compared with 2022/23
Residential Settings	1,023	-361	115	777	2,016	-856	115	1,275	499	£499k Garreglwyd - significant agency staff costs forecast due to difficulty recruiting to vacant posts & sickness cover. £399k forecast overspend for the new Ty Magu residential setting being offset by £399k WG grant.
Respite Units	1,094	0	117	1,211	1,113	0	117	1,230	19	
Supporting Childcare	620	0	342	962	1,104	-484	342	962	0	
Short Breaks and Direct Payments	657	0	16	672	1,719	-80	16	1,655	982	Increased demand for Direct Payments with further pressures linked to post covid & lack of commissioned services available £363k. Also increased demand for 1-2-1 support under Short Breaks due to lack of available location based services £619k
Children's/Family Centres and Playgroups	313	0	124	437	361	-44	124	440	3	
CCG - Flying Start & Families First Grant	8	0	14	21	7,016	-7,008	14	21	0	
Other Family Services incl Young Carers and ASD	674	-294	24	404	588	-276	24	336	-68	Maximisation of grant income, partially offsetting overspends elsewhere within the division
Children's Services Mgt & Support (inc Eclipse)	1,189	-164	31	1,056	2,222	-1,073	31	1,180	124	Large increase in number of Unaccompanied Children resulting in more expensive placement costs in excess of the fixed income received £203k, additional Carefirst / Eclipse system costs £22k. This is partially offset by savings by not replacing 2 x vacant posts within the management and administration teams £101k
Children's Services Total	20,504	-995	2,630	22,139	35,366	-10,488	2,630	27,507	5,368	
TOTAL FOR HEALTH & SOCIAL SERVICES	177,883	-53,059	9,430	134,254	194,116	-61,968	9,430	141,579	7,325	

Capital Programme 2023/24						
Capital Budget Monitoring - Scrutiny Re	eport fo	r June	2023 -	Main Va	ariance	s
	Wor	king Bu	dget	Forecasted		
DEPARTMENT/SCHEMES	Expenditure £'000	Income £'000	Net £'000	Expenditure £'000	Income	Net £'000
- Social Care	1,238	-81	1,157	1,270	-69	1,201
CHILDREN	960	-443	517	834	-316	518
Flying Start Capital Expansion Programme	190	-190	0	190	-190	0
ICF - WWAL-26 - Ty Magu Safe Accommodation for Children	517	0	517	517	0	517
Flying Start Capital Expansion Programme	253	-253	0	127	-126	1
TOTAL	2,198	-524	1,674	2,104	-385	1,719

Variance for Year £'000	
44	1
1	l
0	
0	
0	۱
45	
	1 0 0

	Comment
44	
1	
0	
0	
0	
45	

Mae'r dudalen hon yn wag yn fwriadol

Social Care

Capital Budget Monitoring - Scrutiny Report For June 2023

	Wor	king Bu	dget	Forecasted		
Scheme	Expenditure £'000	Income £'000	Net £'000	Expenditure £'000	Income £'000	Net £'000
Learning Disabilities Accomodation Developments	156	0	156	156	0	156
Learning Disabilities Developments	156	0	156	156	0	156
Care Home Schemes	240	0	240	240	0	240
Cartref Cynnes Development Carmarthen	240	0	240	240	0	240
Intermediate Care Fund (ICF) - Discretionery Capital Programme	0	0	0	44	0	44
ICF - Digital Transformation & Record Management	0	0	0	35	0	35
ICF - Learning Disabilities Equipment	0	0	0	9	0	(
ICF Main Capital Programme	761	0	761	761	0	76 ⁻
ICF - WWAL-45 - Care Homes Grant Fund	17	0	17	17	0	17
ICF-WWAL-49 - (Cered) Cardigan LD Scheme	421	0	421	421	0	42
ICF-WWAL-15 - (Pembs) Reablement Centre and Accommodation, Haverfordwest	323	0	323	323	0	323
Housing with Care Fund (HCF)	81	-81	0	69	-69	(
HCF - Sensory Bus	81	-81	0	69	-69	(
NET BUDGET	1,238	-81	1,157	1,270	-69	1,20

Variance for Year £'000	Comment
0	
0	
0	
0	
44	
35	
9	
0	
0	
0	
0	
0	
0	
44	

Capital Budget Monitoring - Scrutin	v Report	For Ju	ne 2023	3		
<u> </u>		king Bu		Forecasted		
Scheme	Expenditure £'000	Income £'000	Net £'000	Expenditure £'000	Income £'000	Net £'000
Flying Start Capital Expansion Programme	190	-190	ol	190	-190	(
Flying Start 2022/24	190	-190	0	190	-190	(
Children Services - ICF Funded Projects	517	0	517	517	0	517
ICF - WWAL-26 - Ty Magu Safe Accommodation for Children	517	0	517	517	0	517
Flying Start Capital Expansion Programme	253	-253	0	127	-126	
Flying Start 2020/21	0	0	0	40	-39	•
Flying Start 2021/22	0	0	0	35	-35	(
Flying Start 2022/23	253	-253	0	52	-52	(
NET BUDGET	960	-443	517	834	-316	518

Variance for Year £'000	Comment
0	
0	
0	
0	
1	
1	
0	
0	
1	

45

2023/24 Savings Monitoring Report Health & Social Services Scrutiny Committee 4th October 2023

1 Summary position as at : 30th June 2023 £445 k variance from delivery target

	2023/24 Savings monitoring			
	2023/24	2023/24	2023/24	
	Target	Delivered	Variance	
	£'000	£'000	£'000	
ducation & Children	100	0	100	
ommunities	1,927	1,582	345	
	2,027	1,582	445	

2 Analysis of delivery against target for managerial and policy decisions:

Managerial £445 k Off delivery target
Policy £0 k ahead of target

		MANAGERIAL	
	2023/24	2023/24	2023/24
	Target	Delivered	Variance
	£'000	£'000	£'000
Education & Children	100	0	100
Communities	1,927	1,582	345
	2,027	1,582	445

POLICY								
2023/24	2023/24	2023/24						
Target	Delivered	Variance						
£'000	£'000	£'000						
0	0	0						
0	0	0						
0	0	0						

3 Appendix F (i): Savings proposals not on target

Appendix F (ii): Savings proposals on target (for information)

							APPENDIX F (i) SAVINGS NOT ON TARGE
DEPARTMENT	2022/23 Budget	FACT FILE	2023/24 Proposed	2023/24 Delivered	2023/24 Variance	EFFICIENCY DESCRIPTION	REASON FOR VARIANCE
	£'000		£'000	£'000	£'000	1	
Managerial - Off Target							
Education & Children							
Children's Services							
Children's Services	13,075	Children's' Services encompasses the Social worker teams, Fostering, Adoption, Early years, Family Support Services, Specialist Care Provision, School Safeguarding & Attendance and Educational Psychology.	100	0	100	Continual review of services, maximising grant opportunities and managing vacant posts without putting the service at risk of not meeting its statutory function.	Service pressures with total forecast overspend circa £5m
Total Children's Services		The had not and Eddoulonal Toyonology.	100	0	100		
Education & Children Total			100	0	100	<u> </u>	
Communities						=	
Integrated Services		Residential care homes provide accommodation as well as 24-hour personal care and				Reduction on spend on residential placements, due to robust challenge in	Numbers on waiting lists are reducing as
Residential Homes	37,452	support for older people and adults who struggle to live independently, but do not need nursing care. Residential care homes help people manage daily life, such as assisting with getting dressed, washing and eating.	50	0	50	relation to those who are eligible for Continuing Healthcare and minimisation of out of county placement.	assessed needs are being met in alternative ways. However care packages are increasing as capacity develops in care sector.
Total Integrated Services		assisting with getting dressed, washing and eating.	50	0	50		capacity develops in care sector.
-	•			•		_	
Adult Social Care		T	l		l	1	T
Residential and Supported Living	11,129	Supported Living is provided for those individuals with Learning Disabilities or Mental Health issues who need support with daily living tasks to remain in the community. Support is provided from staff in the setting which can range from a few hours to 24/7 in some circumstances. Promoting independence is a key aspect of supported living.	225	0	225	Step down from residential care to supported living, rightsizing of packages to promote independence, reduction in core costs to mitigate over provision and recovery of non delivery, collaborative opportunities for income generation, use of Shared Lives provision, review of commissioning strategy and charging framework. This is in addition to previous savings not yet delivered due to COVID pressures. Thus overall efficiency required is greater by the service and will need to be performance managed.	Whilst we are making progress in the right sizing of individual packages and in developing alternatives to residential care. This is mitigated by an increase in demand and complexity in those with a learning disability or mental health issue. There is a lack of accommodation, respite and day provision for those with complex needs and behaviours that challenge. A particular pressure is accommodation solutions for those young people in transition. We are working with colleagues in housing and commissioning to develop more in house provision and have an infrastructure to performance manage this, which will positively impact on the budget. In the meantime, we have no options but to commission with high cost independent providers and the current budget allocation does not reflect this demand.
Direct Payments	4,720	Direct Payments allow service users to receive cash payments from the local authority instead of care services. This can allow the service user more flexibility and control of their support package.		0	70	Additional income following new CHC guidance April 2022, better utilise half hour support slots, develop pooled direct payment groups.	Financial pressures from previous years remain
			·	i -	i		•

295

345

0

0

295

345

Policy - Off Target

Total Adult Social Care

Communities Total

NOTHING TO REPORT

DEPARTMENT	2022/23 Budget	FACT FILE	2023/24 Proposed	2023/24 Delivered	2023/24 Variance	EFFICIENCY DESCRIPTION
	£'000		£'000	£'000	£'000	

Managerial - On Target

Communities Budget

Integrated Services						
Domiciliary Care	17,288	Domiciliary Care is provided to approx. 1,000 individuals in the county in. On average over 11,000 hours per week are delivered by in-house and independent domiciliary care agencies. - Around 250 individuals receive care from two carers (known as "double handed" care) Approx. 170 individuals receive a large package of care involving 4 calls per day Fulfilled Lives is a model of domiciliary care which has been developed for individuals living with dementia which has demonstrated that the service can maintain people living at home for longer than traditional domiciliary care. The plan is to expand the service to cover the entire county The Reablement Service provides short term domiciliary care. The number of clients who receive Reablement is over 500 and 55% leave the service with no long term care package Information, Advice and Assistance (IAA) and the Carmarthenshire United Support Project (CUSP) are both preventative services which support individuals to maintain their independence without the need for statutory social services. By increasing the proportion of referrals that go through IAA or CUSP, it reduces the demand on statutory services The specialist Continence service has been established within Community Nursing. By providing the right continence products to meet the individual's continence needs, it is possible to reduce the number of visits per day of domiciliary care.	600	600	0	Through robust and regular review of home based packages including review of double staffed packages and implementation of the releasing tim to care methodology, we will reduce the number of care hours required. Calculations are based on a reduction of 610 care hours per week per yea at a cost of £25 per hour minus an investment of £150K investment in the review team to provide us with additional capacity to conduct reviews. Removal of night service in Extra Care.
Extra Care	857	Extra Care facilities provide supported accommodation as an alternative to a residential care home placement. There are 4 extra care facilities (Cartref Cynnes, Ty Dyffryn, Plas y Môr and Cwm Aur) for older people. A domiciliary care service is provided to those tenants living in the Extra Care facilities who require care and support. The aim of Extra Care is to avoid or delay the need for a residential care placement. Residential care is provided in local authority and private sector care homes for individuals who can no longer live independently in the community. Depending on the nature of their needs, their placement may be made by the local authority or jointly with the health board, or entirely by the health board if they qualify for free continuing health care (CHC).	50	50	0	Review of existing Policy for Extra Care Lettings with a view to increasing Cat A flats, and consequently reducing spend on residential care. Less provision on site of Domiciliary Care .
Cwm Aur	353	Extra Care facilities provide supported accommodation as an alternative to a residential care home placement. There are 4 extra care facilities (Cartref Cynnes, Ty Dyffryn, Plas y Môr and Cwm Aur) for older people. A domiciliary care service is provided to those tenants living in the Extra Care facilities who require care and support. The aim of Extra Care is to avoid or delay the need for a residential care placement. Residential care is provided in local authority and private sector care homes for individuals who can no longer live independently in the community. Depending on the nature of their needs, their placement may be made by the local authority or jointly with the health board, or entirely by the health board if they qualify for free continuing health care (CHC).	200	200	0	Decommissioning the current Block contract model of Care in Cwm Aur wi a view to repurposing accommodation to be let as standard tenancies. The Care provision will be commissioned in from the community Domiciliary Caproviders. This will affect 9 Service users who receive care from the curren provider.
otal Integrated Services			850	850	0	
dult Social Care						•
hared Lives	8,371	Shared Lives provides placements for individuals with Learning Disabilities or Mental Health issues with families that have been approved as Shared Lives Carers.	55	55	0	Reduce offer by providing more efficient alternatives via core services.
Day Services	3,776	As part of the transformation of Learning Disability day service provision, the buildings will provide for those with most complex needs, this will also reduce the reliance on external providers for those with complex needs as more individuals with complex needs are supported by the in-house day service provision.	245	245	0	Fewer buildings will be required as we propose two merge two buildings to create a new skills hub, focusing on training, volunteering, and employmer We also propose to merge one centre into another to maximise use of resources. This will be a more cost effective strategy for the division, but walso maximise the potential, and improve outcomes for those who use our services.
Total Adult Social Care			300	300	0	
Homes and Safer Communities_						
Day Services - Older People	1,133	Day care for adults typically involves planned activities and support with important aspects of social, health, nutrition and daily living. These support services are typically run by social care professionals and volunteers and are often in non-residential, group settings. Day care enables adults who have care needs, and/or who are at risk of social isolation, to engage in social and organised activities, as well as providing a regular break to carers.	100	100	0	Provision of catering at Garnant Day Centre from centralised catering.
		providing a regular break to carers.		1		

DEPARTMENT	2022/23 Budget	FACT FILE	2023/24 Proposed	2023/24 Delivered	2023/24 Variance	EFFICIENCY DESCRIPTION
	£'000		£'000	£'000	£'000	
Business Support and Commissioning			T	1	T	
Business Support	1,000	The Business Support Division is made up of 130 staff, there are 8 core functions which are critical to supporting the Department for Communities: Collections, Payments, Financial Assessments, Audit & Compliance, Blue Badge, Transport, Buildings & Emergency Planning and Diivisional Business Support	40	40	0	Restructure to reduce staffing levels and greater efficiencies in procurement.
Transport	1,605	The service provides transport support for Social Care.	125	125	0	Reduction of fleet, based on demand and efficiencies.
Total Business Support and Commissioning			165	165	0	
Others						_
<u>Other</u>	T	T		ı		
Regional	170	The Regional Collaboration Unit provides support to the West Wales Care Partnership. Funded mainly through Welsh Government Grants, each local authority also makes a contribution to the funding.	17	17	0	Anticipate regional agreement to reduce local authority contribution by 10%
Management and back office review	800	Management and support functions for Communities Department	150	150	0	Management and back office review
Total Other			167	167	0	
						_
Communities Budget Total			1,582	1,582	0	_

Policy - On Target

NOTHING TO REPORT

Savings Monitoring Report - 2022/23 brought forward Health & Social Services Scrutiny Committee 4th October 2023

1 Summary position as at : 30th June 2023 £265 k variance from delivery target

	2022/23 Savings monitoring			
	2022/23	2022/23	2022/23	
	Target	Delivered	Variance	
	£'000	£'000	£'000	
Education & Children	150	0	150	
Communities	115	0	115	
	265	0	265	

2 Analysis of delivery against target for managerial and policy decisions:

Managerial £265 k Off delivery target
Policy £0 k ahead of target

		MANAGERIAL	
	2022/23	2022/23	2022/23
	Target	Delivered	Variance
	£'000	£'000	£'000
Education & Children	150	0	150
Communities	115	0	115
	265	0	265

POLICY								
2022/23	2022/23	2022/23						
Target	Delivered	Variance						
£'000	£'000	£'000						
0	0	0						
0	0	0						
0	0	0						

3 Appendix F (iv): Savings proposals not delivered in 2022/23

							() -																		
DEPARTMENT	2021/22 Budget	FACT FILE	2022/23 Not achieved	Delivered in		2022/23 Not Delivered in		2022/23 Not Delivered in		Delivered in		22/23 Not Delivered in		2022/23 Not Delivered in		2022/23 Not Delivered in		2022/23 Not Delivered in		Delivered in		22/23 Not Delivered in		EFFICIENCY DESCRIPTION	REASON FOR VARIANCE
	£'000		£'000	£'000	£'000																				
Managerial - Off Target																									
ducation & Children																									
Children's Services																									
Garreglwyd ASD Residential Setting		Provision of residential care for children aged 11-19 who are autistic and have very complex needs at Garreglwyd Special Residential Unit.	150	0	150	The intention is to generate income at Garreglwyd from the sale of beds / residentia places to neighbouring Authorities. There will be 2 spare places / beds from April 2022, which should generate sufficient income to meet the identified efficiency saving if sold at market rate.	Provision required for CCC pupils, therefore income not achievable																		
Total Children's Services			150	0	150	-																			

150

150

0

Education & Children Total 150 150 0

Communities

Total Children's Services

Residential and Supported Living	Supported Living is provided for those individuals with Learning Disabilities or Mental Health issues who need support with daily living tasks to remain in the community. Support is provided from staff in the setting which can range from a fer hours to 24/7 in some circumstances. Promoting independence is a key aspect of supported living.			Rightsizing of placements to maximise independence and mitigate against provision, deregistration of residential care to Supported Living. Collaboral opportunities for income including grants	
Total Adult Social Care		115	0 1 ⁻	15	

Policy - Off Target

NOTHING TO REPORT

PWYLLGOR CRAFFU IECHYD & GWASANAETHAU CYMDEITHASOL 4ydd Hydref 2023

EITEMAU AR GYFER Y DYFODOL

Ystyried y materion canlynol a chyflwyno sylwadau arnynt:

 Nodi'r eitemau ar gyfer y dyfodol i'w hystyried yng nghyfarfod nesaf y Pwyllgor Craffu Gofal Cymdeithasol ac lechyd i'w gynnal ar 28ain Tachwedd, 2023.

Rhesymau:

 Mae'n ofynnol yn ôl Cyfansoddiad y Cyngor bod Pwyllgorau Craffu, ar dechrau bob blwyddyn y cyngor, yn datblygu ac yn cyhoeddi Cunllun Gwaith sy'n nodi'r pynciau a'r adroddiadau sydd i'w hystyried yn ystod y blwyddyn.

Angen cyfeirio'r mater at y Cabinet er mwyn gwneud penderfyniad: NAC OES

Yr Aelod Cabinet sy'n gyfrifol am y Portffolio: Cyng. Jane Tremlett (lechyd & Gwasanaethau Cymdeithasol)

Swydd: Rhifau Ffôn / Cyfeiriad E-Bost:

Awdur yr Adroddiad:Swyddog GwasanaethauEmma BryerDemocrataidd

emocrataidd 01267 224029 ebryer@sirgar.gov.uk



EXECUTIVE SUMMARY

HEALTH & SOCIAL SERVICES SCRUTINY COMMITTEE 4th October 2023

FORTHCOMING ITEMS

The Council's Constitution requires Scrutiny Committees, at the commencement of each municipal year, to develop and publish a Forward Work Plan which identifies the issues and reports to be considered at meetings during the course of the year. When formulating the Forward Work Plan the Scrutiny Committee will take into consideration those items included on the Cabinet's Forward Work Plan.

The list of forthcoming items attached includes those items which are scheduled in the Health and Social Services Scrutiny Committee's Forward Work Plan to be considered at the next meeting, to be held on 28th November, 2023.

Also attached for information are the 2023/24 Forward Work Plan in respect of the Health and Social Services Scrutiny Committee and the Cabinet.

DETAILED REPORT	YES:
ATTACHED?	(1) List of Forthcoming Items
	(2) Health and Social Services Scrutiny Committee Forward
	Work Plan
	(3) Cabinet Forward Work Plan



IMPLICATIONS

I confirm that other than those implications which have been agreed with the appropriate Directors / Heads of Service and are referred to in detail below, there are no other implications associated with this report.

Signed: Linda Rees-Jones Head of Administration & Law

Policy, Crime & Disorder and Equalities	Legal	Finance	ICT	Risk Management Issues	Staffing Implications	Physical Assets
NONE	NONE	NONE	NONE	NONE	NONE	NONE

CONSULTATIONS

I confirm that the appropriate consultations have taken in place and the outcomes are as detailed below:

Signed: Linda Rees-Jones Head of Administration & Law

- 1. Local Member(s) N/A
- 2. Community / Town Council N/A
- 3. Relevant Partners N/A
- 4. Staff Side Representatives and other Organisations N/A

CABINET MEMBER PORTFOLIO HOLDER AWARE /	
CONSULTED	

YES

Section 100D Local Government Act, 1972 – Access to Information List of Background Papers used in the preparation of this report:

There are none.

Title of Document

Locations that the papers are available for public inspection





HEALTH & SOCIAL SERVICES SCRUTINY COMMITTEE 4TH OCTOBER 2023

FORTHCOMING ITEMS TO BE HELD ON 28TH November 2023

In order to ensure effective Scrutiny, Members need to be clear as to the purpose of requesting specific information and the outcome they are hoping to achieve as a consequence of examining a report. Limiting the number of agenda items may help to keep meetings focused and easier to manage.

Discussion Topic	Background	Reason for report
Capital Programme 2023/24 Update	To provide an update of the latest budgetary position for the 2023/24 capital programme as at 30th June 2023	The Health & Social Services Scrutiny Committee is being requested to scrutinise the Capital Programme.
Budget Monitoring	This item enables members to undertake their monitoring role of the Health & Social Services revenue and capital budgets.	The Committee is being requested to scrutinise the budget information as part of their scrutiny role.
Youth Justice Plan Domiciliary Care Update	The production of a Youth Justice Plan is a statutory duty of the Local Authority (Part 3; s40) of the Crime and Disorder Act 1998. Therefore, this Plan is approved by the Local Management Board, presented at the Local Authority's Education and Children's Scrutiny Committee and at the Hywel Dda University Health Board. It is formally submitted to the Youth Justice Board for England and Wales as a statutory requirement. It is reported to Fair and Safe Communities and submitted to the Police and Crime Commissioner.	The Committee is being requested to scrutinise the plan as part of their scrutiny role.
Domiciliary Care Update	To provide an update on the current position in relation to domiciliary care in the county.	The Committee requested the report to monitor performance.

Items circulated to the Committee under separate cover since the last meeting

- 2023/24 Quarter 1 Performance Report relevant to this Scrutiny Cabinet Vision Action and Measure
- N.B. Copies of these reports can be obtained by emailing Scrutiny@carmarthenshire.gov.uk

The following document(s) attached for information

- 1. The latest version of the Health & Social Services Scrutiny Committee's Forward Work Plan 2023/24
- 2. The latest version of the Cabinet Forward Work Plan 2023/24

Pwyllgor Craffu lechyd a Gwasanaethau Cymdeithasol – Blaengynllun 2023/24

7 Mehefin 2023	5 Gorffennaf 2023	4 Hydref 2023	28 Tachwedd 2023	18 Rhagfyr 2023	8 Chwefror 2024	21 Mawrth 2024	2 Mai 2024		
Strategaeth Gwasanaethau Cymdeithasol 10 mlynedd (ar ôl ymgynghori) Wedi'i symud i fis Hydref	Adroddiad Blynyddol y Pwyllgor Craffu Iechyd a Gwasanaethau Cymdeithasol 2022/23	Adroddiad Blynyddol Drafft Cyfarwyddwr Statudol y Gwasanaethau Cymdeithasol 22/23	Monitro'r gyllideb	Strategaeth Gwasanaethau Cymdeithasol 10 mlynedd (ar ôl ymgynghori) Wedi'i symud o fis Mehefin a mis Hydref	Monitro'r gyllideb	Monitro'r gyllideb	Monitro'r gyllideb		
Y wybodaeth ddiweddaraf am Ofal Cartref	Dogfen Cynllunio a Chwmpasu Ddrafft y Grŵp Gorchwyl a Gorffen	Monitro'r gyllideb	Y wybodaeth ddiweddaraf am Raglen Gyfalaf 2022/23	Adroddiad Diogelu Blynyddol	Ymgynghoriad ar y Gyllideb Refeniw (DYDDIAD I'W GADARNHAU)				
System lechyd a Gofal i Orllewin Cymru: Pa mor bell, pa mor gyflym?		Adroddiad Alldro Cyllideb Refeniw 2022/23	Cynllun Cyfiawnder Ieuenctid		Diweddariad cynnydd mewn perthynas â Gweledigaethau a Chamau Gweithredu'r Cabinet (I'W GADARNHAU)				
Blaengynllun Gwaith y Pwyllgor Craffu lechyd a Gwasanaethau Cymdeithasol 2023/24		Strategaeth Gwasanaethau Cymdeithasol 10 mlynedd (ar ôl ymgynghori) Wedi'i symud o fis Mehefin / wedi'i symud i fis Tachwedd	Y wybodaeth ddiweddaraf am Ofal Cartref		Adroddiad diweddaru ar y gwaith atal ehangach				

Pwyllgor Craffu lechyd a Gwasanaethau Cymdeithasol – Blaengynllun 2023/24

7 Mehefin 2023	5 Gorffennaf 2023	4 Hydref 2023	28 Tachwedd 2023	18 Rhagfyr 2023	8 Chwefror 2024	21 Mawrth 2024	2 Mai 2024
		Diweddariad cynnydd mewn perthynas â Gweledigaethau a Chamau Gweithredu'r Cabinet (I'W GADARNHAU)					

EITEMAU A DROSGLWYDDWYD O'R RHAGLEN WAITH FLAENOROL:

 Strategaeth Gwasanaethau Cymdeithasol 10 mlynedd – 7 Mehefin 2023 Hydref 2023

SESIYNAU DATBLYGU:

7 Mehefin 2023

 Y Wybodaeth Ddiweddaraf am Awtistiaeth – Amy Hughes / Corinne

4 Hydref 2023

Trosolwg o'r Gwasanaethau Plant

28 Tachwedd 2023

8 Chwefror 2024

21 Mawrth 2024

Grŵp Gorchwyl a Gorffen – Dechrau Egnïol ac lach

CYFARFODYDD WYNEB YN WYNEB YN UNIG

- 5 Mai (10am) cwmpasu
- 18 Mai (2pm) cwmpasu
- 19 Mehefin (2pm) cwmpasu

d • 10 Gorffennaf (10am)

ວັ • 19 Medi (2pm)

型 ● 20 Hydref (10am)

• 14 Tachwedd (10am)

• 13 Rhagfyr (10am)

EITEMAU I'W TROSGLWYDDO I 2024-25

.

BLAENGYNLLUN Y CABINET/CYNGOR

AM Y CYFNOD 18 MEDI 2023 I 31 AWST 2024

Pwnc	Crynodeb o'r adroddiad	Corff Penderfynu a Dyddiadau	Yn eithriedig ?	Aelod y Cabinet sydd yn gyfrifol am y portfolio (os yn berthnasol)	Cyfarwyddwr cyfrifol/ Awdur yr Adroddiad
ADRODDIAD BLYNYDDOL YNGHYLCH RHEOLI'R TRYSORLYS A DANGOSYDDION DARBODAETH 2022/2023	Darparu'r wybodaeth ddiweddaraf i'r aelodau ar weithgareddau rheoli'r Trysorlys ar gyfer 2022-2023	Cabinet 18 Medi 2023	Nac ydy	Adnoddau	Cyfarwyddwr Gwasanaethau Corfforaethol Anthony Parnell, Rheolwr Pensiwn a Buddsodiadau Gyllidol AParnell@carmarth enshire.gov.uk
CAIS I'R GRONFA DDATBLYGU Tudalen	To provide Cabinet with an update on the latest position of the Development Fund, and to seek Cabinet approval of a recent application to the Fund.	Cabinet 18 Medi 2023	Nac ydy	Adnoddau	Cyfarwyddwr Gwasanaethau Corfforaethol Randal Hemingway, Pennaeth Gwasanaethau Ariannol RHemingway@car marthenshire.gov.u k
∞ RHAGOLWG	To provide the Cabinet with an overview of	Cabinet	Nac ydy	Adnoddau	Cyfarwyddwr

Pwnc	Crynodeb o'r adroddiad	Corff Penderfynu a Dyddiadau	Yn eithriedig ?	Aelod y Cabinet sydd yn gyfrifol am y portfolio (os yn berthnasol)	Cyfarwyddwr cyfrifol/ Awdur yr Adroddiad
CYLLIDEB REFENIW	the budget issues and outlook for the forthcoming year.	18 Medi 2023			Gwasanaethau Corfforaethol Randal Hemingway, Pennaeth Gwasanaethau Ariannol RHemingway@car marthenshire.gov.u k
AIL GARTREFI A LLETY GWYLIAU YN SIR GAERFYRDDIN	Cyflwyno adroddiad sy'n tynnu sylw at y newidiadau cefndir a deddfwriaethol a pholisi ar yr ail gartrefi a llety gwyliau ac amlygu'r ystyriaeth, gofynion tystiolaeth a'r camau nesaf wrth nodi a mynd i'r afael â'r heriau i gymunedau Sir Gaerfyrddin.	Cabinet 18 Medi 2023	Nac ydy	Materion Gwledig, Cydlyniant Cymunedol a Pholisi Cynllunio	Cyfarwyddwr Lle a Seilwaith Ian R Llewelyn, Rheolwr Blaen- gynllunio IRLlewelyn@sirgar. gov.uk
ADRODDIAD CHWARTEROL YNGYLCH RHEOLI'R TRYSORLYS A DANGOSYDD DARBODAETH FBRILL 1AF 2023 MEHEFIN 30AIN 2023	I ddarparu y gwybodaeth diweddaraf i aelodau, ynglyn a gweithgareddau'r adran Rheoli'r Trysorlys yn ystod y cyfnod Ebrill 1af 2023 i Mehefin 30ain 2023	Cabinet 18 Medi 2023	Nac ydy	Adnoddau	Cyfarwyddwr Gwasanaethau Corfforaethol Anthony Parnell, Rheolwr Pensiwn a Buddsodiadau Gyllidol AParnell@carmarth enshire.gov.uk

Pwnc	Crynodeb o'r adroddiad	Corff Penderfynu a Dyddiadau	Yn eithriedig ?	Aelod y Cabinet sydd yn gyfrifol am y portfolio (os yn berthnasol)	Cyfarwyddwr cyfrifol/ Awdur yr Adroddiad
DIWEDDARU RHAGLEN GYFALAF 2023/24	I ddarparu'r newyddion ynglyn a sefyllfa gyllideb ddiweddaraf y rhaglen gyfalaf 2023/24, ar 30 Mehefin 2023	Cabinet 2 Hyd 2023	Nac ydy	Adnoddau	Cyfarwyddwr Gwasanaethau Corfforaethol Randal Hemingway, Pennaeth Gwasanaethau Ariannol RHemingway@car marthenshire.gov.u k
ADRODDIAD MONITRO CYLLIDEB REFENIW Y CYNGOR	I ddarparu'r newyddion i'r Cabinet ynglyn a sefyllfa diweddaraf cyllideb 2023/24, ar 30 Mehefin 2023	Cabinet 2 Hyd 2023	Nac ydy	Adnoddau	Cyfarwyddwr Gwasanaethau Corfforaethol Randal Hemingway, Pennaeth Gwasanaethau Ariannol RHemingway@car marthenshire.gov.u k
EFFAITH COVID 19 AR GONTRACTWYR - GWAITH MAWR an en 8	Bydd adroddiad yn cael ei lunio i archwilio'r effaith ariannol ar gontractwyr o ganlyniad i bandemig Covid-19. Bydd yr adroddiad yn cadarnhau'r darpariaethau contract presennol sy'n cael eu gorfodi gan yr Awdurdod o'u cymharu ag amrywiol weithdrefnau cyngor a rhyddhad y llywodraeth. Er mwyn rhoi rhagor o	Cabinet 2 Hyd 2023	Nac ydy	Gwasanaethau Trafnidiaeth, Gwastraff a Seilwaith	Cyfarwyddwr Lle a Seilwaith Jason G. Jones JGJones@carmart henshire.gov.uk

Pwnc	Crynodeb o'r adroddiad	Corff Penderfynu a Dyddiadau	Yn eithriedig ?	Aelod y Cabinet sydd yn gyfrifol am y portfolio (os yn berthnasol)	Cyfarwyddwr cyfrifol/ Awdur yr Adroddiad
	wybodaeth i randdeiliaid, bydd yr adroddiad yn nodi'r goblygiadau posibl ar gyfer mabwysiadu dulliau cymorth contractwyr i liniaru effaith ariannol Covid- 19 a cheisio penderfyniad ynghylch gweithredu'r dulliau hyn.				
ADRODDIAD MONITRO BLYNYDDOL LDP MABWYSIEDIG 202/23	Cyflwyno Adroddiad Monitro Blynyddol ar gyfer LDP mabwysiedig Sir Gaerfyrddin fel rhan o'r gofyniad i Lywodraeth Cymru fonitro ac asesu gweithrediad parhaus y Cynllun.	Cabinet 16 Hyd 2023	Nac ydy	Materion Gwledig, Cydlyniant Cymunedol a Pholisi Cynllunio	Cyfarwyddwr Lle a Seilwaith Ian R Llewelyn, Rheolwr Blaen- gynllunio IRLlewelyn@sirgar. gov.uk
CYMHWYSO BWRIADOLDEB I ANGEN BLAENORIAETHO L (GORCHYMYN DIGARTREFEDD)	ADRODDIAD I OFYN AM GANIATÂD I GYMHWYSO'R PRAWF BWRIADOLDEB O DAN DDEDDF TAI (CYMRU) 2014 I BOB CATEGORI O ANGEN BLAENORIAETHOL. TRWY GYMHWYSO'R PRAWF HWN, NID OES GAN YR AWDURDOD DDYLETSWYDD STATUDOL I SICRHAU LLETY PARHAOL I'R UNIGOLION HYNNY YR ASESIR EU BOD YN FWRIADOL DDIGARTREF.	Cabinet 16 Hyd 2023	Nac ydy	Dirprwy Arweinydd ac Aelod Cabinet dros Gartrefi	Cyfarwyddwr Cymunedau Jonathan Morgan, Pennaeth Tai a Diogelu'r Cyhoedd JMorgan@carmarth enshire.gov.uk
CYNRYCHIOLAET H ARDAL GWELLA BUSNES	Ystyried cynrychiolaeth y Cyngor yng nghyfarfodydd Bwrdd Dosbarth Gwella Busnes Caerfyrddin a Llanelli	Cabinet 16 Hyd 2023	Nac ydy	Adfywio, Hamdden, Diwylliant a Thwristiaeth	Prif Weithredwr Nicola Evans, Rheolwr Cymorth Busnes

Pwnc	Crynodeb o'r adroddiad	Corff Penderfynu a Dyddiadau	Yn eithriedig ?	Aelod y Cabinet sydd yn gyfrifol am y portfolio (os yn berthnasol)	Cyfarwyddwr cyfrifol/ Awdur yr Adroddiad
					njevans@carmarth enshire.gov.uk
ARFARNIADAU O ARDALOEDD CADWRAETH	Mae'r adroddiad hwn yn nodi'r gwaith sy'n cael ei wneud i adolygu deg Ardal Gadwraeth ddynodedig ar draws y Sir. Mae'n nodi canlyniad yr adolygiad a'r ymarfer ymgynghori dilynol gan gynnwys y canlynol: • Arfarniad cymeriad; • Adolygiad o ffiniau a • Chynllun Rheoli. Mae'r adroddiad wrth nodi'r uchod yn nodi canlyniad yr ymarfer ymgynghori cyhoeddus a'r camau nesaf gan gynnwys y prosesau sydd eu hangen i ddiwygio unrhyw un o ddynodiadau'r Ardal Gadwraeth	Cabinet 16 Hyd 2023	Nac ydy	Materion Gwledig, Cydlyniant Cymunedol a Pholisi Cynllunio	Cyfarwyddwr Lle a Seilwaith Rhodri Griffiths, Pennaeth Lle a Chynaliadwyedd RDGriffiths@carma rthenshire.gov.uk
ADRODDIAD BLYNYDDOL Y CYNGOR SIR 2022-23	Mae'r Adroddiad Blynyddol yn rhoi trosolwg o berfformiad y Cyngor yn ystod 2022-23. Dan Ddeddf Llesiant Cenedlaethau'r Dyfodol (Cymru) 2015 mae'n ofynnol i ni gyhoeddi Adroddiad Blynyddol ar ein Amcanion Llesiant. Yn ogystal, dan Ddeddf Llywodraeth Leol ac Etholiadau (Cymru) 2021 mae'n ofynnol i ni adrodd ar berfformiad ar sail arddull hunan-asesu. Mae'r adroddiad hyn yn anelu i gwrdd â'r gofynion hyn o fewn un ddogfen.	Cabinet 16 Hyd 2023	Nac ydy	Trefniadaeth a'r Gweithlu	Prif Weithredwr Gwyneth Ayers, Rheolwr Polisi Corfforaethol a Phartneriaeth GAyers@carmarthe nshire.gov.uk

Pwnc	Crynodeb o'r adroddiad	Corff Penderfynu a Dyddiadau	Yn eithriedig ?	Aelod y Cabinet sydd yn gyfrifol am y portfolio (os yn berthnasol)	Cyfarwyddwr cyfrifol/ Awdur yr Adroddiad
CYNLLUN RHEOLI TRAETHLIN-2; DIWEDDARIAD AR EI GYFLWYNO.	Fel aelod o Grŵp Peirianneg Arfordirol Abertawe a Bae Caerfyrddin ac awdurdod rheoli risg arfordirol, mae gan Sir Gaerfyrddin ddyletswydd i gyflawni camau gweithredu o fewn y CRhT2. Mae'r adroddiad hwn yn tynnu sylw at gamau gweithredu CCC, y perchnogion gweithredu a'n cynnydd a'n dull gweithredu sy'n cael eu cymryd i reoli ein harfordir.	Cabinet 16 Hyd 2023	Nac ydy	Dirprwy Arweinydd ac Aelod Cabinet dros Gartrefi, Newid Hinsawdd, Datgarboneiddio a Chynaliadwyedd	Cyfarwyddwr Lle a Seilwaith Ben Kathrens, Rheolwr Amddiffyn Rhag Llifogydd Ac Amddiffyn yr Arfordir BKathrens@carmar thenshire.gov.uk
ADRODDIAD BLYNYDDOL CYFARWYDDWR STATUDOL Y GWASANAETHAU CYMDEITHASOL 2022/23	Mae'r adroddiad yn archwilio pob maes gwasanaeth o fewn Gofal Cymdeithasol ac yn dangos sut yr ymdrinnir â strategaethau, gweithredoedd, targedau a risgiau'r gwasanaeth a sut y byddant yn cael eu rhoi ar waith. Mae'n cynnwys trosolwg o sut rydym wedi perfformio yn 2022/23, ynghyd ag asesiad ynghylch y dyfodol a'n blaenoriaethau strategol ar gyfer 2023/24.	Cabinet 16 Hyd 2023	Nac ydy	lechyd a Gwasanaethau Cymdeithasol	Cyfarwyddwr Cymunedau Silvana Sauro, Rhelowr Perfformiad, Dadansoddi a Systemau ssauro@carmarthe nshire.gov.uk
STRATEGAETH HAMDDEN, DIWYLLIANT A HAMDDEN AWYR AGORED – ERS MGYNGHORI	Mae'r ddogfen yn darparu fframwaith i'r gwasanaeth weithio gyda rhanddeiliaid allweddol i gyflwyno Strategaeth Hamdden, Diwylliant a Hamdden Awyr Agored wedi'i halinio'n strategol ar gyfer y 10 mlynedd nesaf.	Cabinet 30 Hyd 2023	Nac ydy	Adfywio, Hamdden, Diwylliant a Thwristiaeth	Cyfarwyddwr Cymunedau Ian Jones, Pennaeth Hamdden IJones@carmarthe nshire.gov.uk

Pwnc	Crynodeb o'r adroddiad	Corff Penderfynu a Dyddiadau	Yn eithriedig ?	Aelod y Cabinet sydd yn gyfrifol am y portfolio (os yn berthnasol)	Cyfarwyddwr cyfrifol/ Awdur yr Adroddiad
LLAIN 3 PARC ADWERTHU TROSTRE	Adroddiad sy'n amlinellu cynnig datblygu diwygiedig ar gyfer llain 3 Parc Adwerthu Trostre a thelerau gwerthu i'w hystyried.	Cabinet 30 Hyd 2023	Nac ydy	Adfywio, Hamdden, Diwylliant a Thwristiaeth	Prif Weithredwr Jason Jones (Pennaeth Adfywio), Pennaeth Adfywio JaJones@carmarth enshire.gov.uk
GORCHYMYN DIOGELU GOFOD CYHOEDDUS	Mae'r Gorchymyn, sy'n rhoi pwerau i'r heddlu fynd i'r afael ag ymddygiad gwrthgymdeithasol a throseddau sy'n ymwneud ag alcohol yng nghanol tref Llanelli, yn dod i ben 30 Medi 2023. Cynigir ymestyn y Gorchymyn. Bydd ei effaith yn cael ei werthuso a bydd ystyriaeth o'r ffin daearyddol bresennol yn dilyn ymgynghoriad â rhanddeiliaid allweddol rhwng nawr a Medi 2023.	Cabinet 30 Hyd 2023	Nac ydy	Trefniadaeth a'r Gweithlu	Prif Weithredwr Gwyneth Ayers, Rheolwr Polisi Corfforaethol a Phartneriaeth GAyers@carmarthe nshire.gov.uk
DIWEDDARU RHAGLEN GYFALAF 2023/24 Tudalen 93	I ddarparu'r newyddion ynglyn a sefyllfa gyllideb ddiweddaraf y rhaglen gyfalaf 2023/24, ar 31ain Awst 2023	Cabinet 13 Tach 2023	Nac ydy	Adnoddau	Cyfarwyddwr Gwasanaethau Corfforaethol Randal Hemingway, Pennaeth Gwasanaethau Ariannol RHemingway@car marthenshire.gov.u k

Pwnc	Crynodeb o'r adroddiad	Corff Penderfynu a Dyddiadau	Yn eithriedig ?	Aelod y Cabinet sydd yn gyfrifol am y portfolio (os yn berthnasol)	Cyfarwyddwr cyfrifol/ Awdur yr Adroddiad
ADRODDIAD MONITRO CYLLIDEB REFENIW Y CYNGOR	I ddarparu'r newyddion i'r Cabinet ynglyn a sefyllfa diweddaraf cyllideb 2023/24, ar Awst 312023	Cabinet 13 Tach 2023	Nac ydy	Adnoddau	Cyfarwyddwr Gwasanaethau Corfforaethol Randal Hemingway, Pennaeth Gwasanaethau Ariannol RHemingway@car marthenshire.gov.u k
POLISI YNGHYLCH TALIADAU AM WASANAETHAU	Pwrpas yr adroddiad hwn yw cyflwyno Polisi newydd ynghylch Taliadau am Wasanaethau. Mae'r Polisi yn nodi'r dull o osod a chasglu'r taliadau am wasanaethau. Y nod yw sicrhau bod y Taliadau am Wasanaethau yn glir, yn rhesymol, yn atebol ac yn adlewyrchu costau gwirioneddol.	Cabinet 13 Tach 2023	Nac ydy	Dirprwy Arweinydd ac Aelod Cabinet dros Gartrefi	Cyfarwyddwr Cymunedau Jonathan Morgan, Pennaeth Tai a Diogelu'r Cyhoedd JMorgan@carmarth enshire.gov.uk
CANLLAWIAU CYNLLUNIO ATODOL - CYNLLUN DATBLYGU LEOL DIWYGIEDIG SIR GAERFYRDDIN 2018 - 2033	Cyflwyno cyfres o Ganllawiau Cynllunio Atodol drafft (CCA) i ymhelaethu ar gynnwys y CDLI Diwygiedig a'i gefnogi ar gyfer ymgynghoriad cyhoeddus ffurfiol. CCA drafft i gynnwys (yn amodol ar amseru), ond heb fod yn gyfyngedig i: Yr laith Gymraeg, Asesiadau Cymeriad Tirwedd, Safleoedd o Bwys ar gyfer Cadwraeth Natur.	Cabinet 13 Tach 2023	Nac ydy	Dirprwy Arweinydd ac Aelod Cabinet dros Gartrefi, Newid Hinsawdd, Datgarboneiddio a Chynaliadwyedd	Cyfarwyddwr Lle a Seilwaith Ian R Llewelyn, Rheolwr Blaen- gynllunio IRLlewelyn@sirgar. gov.uk

Pwnc	Crynodeb o'r adroddiad	Corff Penderfynu a Dyddiadau	Yn eithriedig ?	Aelod y Cabinet sydd yn gyfrifol am y portfolio (os yn berthnasol)	Cyfarwyddwr cyfrifol/ Awdur yr Adroddiad
STRATEGAETH GWASANAETHAU CYMDEITHASOL 10 MLYNEDD (CYN- YMGYNGHORI)	Rhoi gweledigaeth i'r aelodau ar sut y byddwn yn darparu swyddogaethau gwasanaethau cymdeithasol statudol yn ystod y degawd nesaf. Bydd y ddogfen yn rhoi manylion am y meysydd canlynol: Cyflwyniad, Datganiad Gweledigaeth, y gwasanaethau mae pobl yn eu derbyn, Modelau gofal Gwaith Cymdeithasol, Diogelu, Integreiddio a Phartneriaethau, Gweithlu a Chynllun Gweithredu	Cabinet 27 Tach 2023	Nac ydy	lechyd a Gwasanaethau Cymdeithasol	Cyfarwyddwr Cymunedau Silvana Sauro, Rhelowr Perfformiad, Dadansoddi a Systemau ssauro@carmarthe nshire.gov.uk
CYNNIG AMGEN I ADDYSG AWYR AGORED	Pwrpas yr adroddiad hwn yw adolygu'r hyn a gynigir ar hyn o bryd gan Gyngor Sir Caerfyrddin o ran Addysg Awyr Agored ac archwilio opsiynau ar gyfer gwasanaeth wedi'i ail-fodelu o fewn yr adnoddau presennol.	Cabinet 27 Tach 2023	Nac ydy	Adfywio, Hamdden, Diwylliant a Thwristiaeth	Cyfarwyddwr Cymunedau Ian Jones, Pennaeth Hamdden IJones@carmarthe nshire.gov.uk
DEFNYDDIAU CANOL TREF AMGEN	Ystyried defnyddiau amgen o fewn canol trefi cynradd	Cabinet 27 Tach 2023	Nac ydy	Adfywio, Hamdden, Diwylliant a Thwristiaeth	Prif Weithredwr Jason Jones (Pennaeth Adfywio), Pennaeth Adfywio JaJones@carmarth enshire.gov.uk
ADOLYGIAD WWASTRAFF SWMPUS	Bydd yr adroddiad hwn yn cynnig gwasanaeth swmpus cost-effeithiol, effeithlon i breswylwyr a fydd yn	Cabinet 27 Tach 2023	Nac ydy	Gwasanaethau Trafnidiaeth, Gwastraff a Seilwaith	Cyfarwyddwr Lle a Seilwaith Daniel John,

Pwnc	Crynodeb o'r adroddiad	Corff Penderfynu a Dyddiadau	Yn eithriedig ?	Aelod y Cabinet sydd yn gyfrifol am y portfolio (os yn berthnasol)	Cyfarwyddwr cyfrifol/ Awdur yr Adroddiad
	ymgorffori'r hierarchaeth wastraff i sicrhau y gellir ailddefnyddio gwastraff mwy swmpus cyn ei ailgylchu a'i waredu. Adolygiad o'r gost, nifer y swmpiau a gesglir fesul maint eitem, system rheoli apwyntiadau a gofynion cerbydau casglu ar gyfer gwasanaeth o'r fath.				Pennaeth Seilwaith Amgylcheddol DWJohn@carmarth enshire.gov.uk
Y WYBODAETH DDIWEDDARAF AM RAGLEN GYFALAF 2022/23	Darparu'r wybodaeth ddiweddaraf o ran sefyllfa y gyllideb ar gyfer rhaglen gyfalaf 2022/23	Cabinet 27 Tach 2023	Nac ydy	Adnoddau	Cyfarwyddwr Gwasanaethau Corfforaethol Randal Hemingway, Pennaeth Gwasanaethau Ariannol RHemingway@car marthenshire.gov.u k
CYNLLUN CYMHELLIANT I DENANTIAID Tudalen 96	Mae'r defnydd o gynlluniau cymhelliant a gwobrwyo gan landlordiaid cymdeithasol yn sail i'r dull ehangach o reoli tenantiaeth. Gellir ystyried cymhellion i annog ymddygiad a ddymunir gyda gwobrau'n cydnabod ymddygiad o'r fath. Mae'r adroddiad yn nodi ein dull o sut y byddwn yn gwobrwyo tenantiaid ond hefyd yn cyflwyno cynllun cymhelliant.	Cabinet 27 Tach 2023	Nac ydy	Dirprwy Arweinydd ac Aelod Cabinet dros Gartrefi	Cyfarwyddwr Cymunedau Les James, Rheolwr Contractau a Datblygu Gwasanaethau LesJames@carmar thenshire.gov.uk

Pwnc	Crynodeb o'r adroddiad	Corff Penderfynu a Dyddiadau	Yn eithriedig ?	Aelod y Cabinet sydd yn gyfrifol am y portfolio (os yn berthnasol)	Cyfarwyddwr cyfrifol/ Awdur yr Adroddiad
ADRODDIAD CHWARTEROL YNGYLCH RHEOLI'R TRYSORLYS A DANGOSYDD DARBODAETH EBRILL 1AF 2023 I MEDI 30AIN 2023	I ddarparu y gwybodaeth diweddaraf i aelodau, ynglyn a gweithgareddau'r adran Rheoli'r Trysorlys yn ystod y cyfnod Ebrill 1af 2023 i Medi 30ain 2023	Cabinet 27 Tach 2023	Nac ydy	Adnoddau	Cyfarwyddwr Gwasanaethau Corfforaethol Randal Hemingway, Pennaeth Gwasanaethau Ariannol RHemingway@car marthenshire.gov.u k
DIWEDDARIAD Y STRATEGAETH WASTRAFF	Mae'r adroddiad yn rhoi trosolwg o'r cam cyntaf o weithredu Strategaeth Wastraff Sir Gar. 2021-2025, gan roi manylion am y newidiadau sydd wedi'u gweithredu, cynnydd mewn perfformiad a strategaeth ailgylchu hyd yn hyn.	Cabinet 27 Tach 2023	Nac ydy	Gwasanaethau Trafnidiaeth, Gwastraff a Seilwaith	Cyfarwyddwr Lle a Seilwaith Daniel John, Pennaeth Seilwaith Amgylcheddol DWJohn@carmarth enshire.gov.uk
CYNLLUN STRATEGOL YNGHYLCH RHEOLI EIN TIR AR GYFER PRYFED PEILLIO CYN SIR AGAERFYRDDIN PN	Mabwysiadu arferion rheoli tir sy'n denu pryfed peillio ar dir a reolir gan y Cyngor lle nad oes gwrthdaro rhwng y rhain a'r defnydd tir presennol, ac fel y cytunwyd â chleientiaid (e.e. Tai) a'r contractwr (Cynnal a Chadw Tiroedd). Byddwn yn sicrhau bod y ffordd rydym yn rheoli ein glaswelltiroedd yn gyson â'r argyfyngau hinsawdd a natur.	Cabinet 11 Rhag 2023	Nac ydy	Gwasanaethau Trafnidiaeth, Gwastraff a Seilwaith	Cyfarwyddwr Lle a Seilwaith Rosie Carmichael, Rheolwr Cadwraeth Gwledig racarmichael@car marthenshire.gov.u k

Pwnc	Crynodeb o'r adroddiad	Corff Penderfynu a Dyddiadau	Yn eithriedig ?	Aelod y Cabinet sydd yn gyfrifol am y portfolio (os yn berthnasol)	Cyfarwyddwr cyfrifol/ Awdur yr Adroddiad
STRATEGAETH FARCHOGAETH	Mae Cynllun Gwella Hawliau Tramwy Sir Gaerfyrddin 2019-2029 wedi'i lunio a'i gyhoeddi yn unol ag adran 60 o Ddeddf Cefn Gwlad a Hawliau Tramwy (2000). Mae'r Cynllun Gwella Hawliau Tramwy yn cyflwyno cynllun Sir Gaerfyrddin ar gyfer rheoli, datblygu, a gwella rhwydwaith Hawliau Tramwy Cyhoeddus y Sir yn strategol hyd at 2029.	Cabinet 11 Rhag 2023	Nac ydy	Gwasanaethau Trafnidiaeth, Gwastraff a Seilwaith	Cyfarwyddwr Lle a Seilwaith Steve Pilliner, Pennaeth Priffyrdd a Thrafnidiaeth SGPilliner@carmart henshire.gov.uk
	Yn ystod yr ymgynghoriad â'r Fforwm Mynediad Lleol, nododd y Fforwm angen i'r awdurdod lleol ymrwymo i lunio Strategaeth Farchogaeth Sir Gaerfyrddin i gydnabod y cyfleoedd a'r heriau o ran mynediad ar gyfer marchogaeth a gyrru car a cheffyl ledled y Sir.				
	Felly mae Strategaeth Farchogaeth i 'hyrwyddo a datblygu rhwydwaith hygyrch at ddefnydd marchogol' wedi cael ei chyhoeddi yng Nghynllun Gwella Hawliau Tramwy Sir Gaerfyrddin 2019-2029.				
Tuc	Mae'r adroddiad yn nodi'r cynnig i fabwysiadu Strategaeth Farchogaeth ar gyfer Sir Gaerfyrddin.				
が 成CYNLLUN BUSNES Y をYFRIF REFENIW	Mae cynllun busnes y cyfrif refeniw tai yn nodi ein blaenoriaethau a'n gweithgareddau ar gyfer tai cyngor	Cabinet 11 Rhag 2023	Nac ydy	Dirprwy Arweinydd ac Aelod Cabinet dros Gartrefi	Cyfarwyddwr Cymunedau Jonathan Morgan,

Pwnc	Crynodeb o'r adroddiad	Corff Penderfynu a Dyddiadau	Yn eithriedig ?	Aelod y Cabinet sydd yn gyfrifol am y portfolio (os yn berthnasol)	Cyfarwyddwr cyfrifol/ Awdur yr Adroddiad
TAI 2024-2027	newydd a thai cyngor sy'n bodoli eisoes yn ystod y tair blynedd nesaf. Mae hefyd yn pennu ein cyllidebau cyfalaf a refeniw ac yn cadarnhau lefelau rhent i denantiaid.				Pennaeth Tai a Diogelu'r Cyhoedd JMorgan@carmarth enshire.gov.uk
STRATEGAETH TOILEDAU LLEOL	Ystyried y wybodaeth a gynhwysir yn yr adroddiad hwn ac i gymeradwyo Strategaeth Toiledau Lleol ddrafft Cyngor Sir Caerfyrddin. Ceisir cymeradwyaeth hefyd gynnal ymarfer ymgynghori cyhoeddus ffurfiol mewn perthynas â'r Strategaeth Toiledau Lleol ddrafft yn unol â gofynion statudol.	Cabinet 11 Rhag 2023	Nac ydy	Gwasanaethau Trafnidiaeth, Gwastraff a Seilwaith	Cyfarwyddwr Lle a Seilwaith Daniel John, Pennaeth Seilwaith Amgylcheddol DWJohn@carmarth enshire.gov.uk
STRATEGAETH GWEITHLU 2023 - 2026	Mae ein Strategaeth Gweithlu yn disgrifio sut rydym yn bwriadu datblygu ein gweithlu presennol ac yn y dyfodol i sicrhau bod ganddynt y sgiliau, yr amgylchedd, a'r gwerthoedd craidd cywir i gyflawni ein Strategaeth Gorfforaethol.	Cabinet 11 Rhag 2023	Nac ydy	Trefniadaeth a'r Gweithlu	Prif Weithredwr Paul R Thomas, Prif Weithredwr Cynorthwyol (Rheoli Pobl a Pherfformiad) prthomas@carmart henshire.gov.uk
STRATEGAETH GWASANAETHAU CYMDEITHASOL 10 MLYNEDD (ÔL- MGYNGHORIAD	Rhoi gweledigaeth i'r aelodau ar sut y byddwn yn darparu swyddogaethau gwasanaethau cymdeithasol statudol yn ystod y degawd nesaf. Bydd y ddogfen yn rhoi manylion am y meysydd canlynol: Cyflwyniad, Datganiad Gweledigaeth, y gwasanaethau mae pobl yn eu derbyn, Modelau gofal Gwaith Cymdeithasol,	Cabinet 18 Rhag 2023	Nac ydy	lechyd a Gwasanaethau Cymdeithasol	Cyfarwyddwr Cymunedau Silvana Sauro, Rhelowr Perfformiad, Dadansoddi a Systemau ssauro@carmarthe

Pwnc	Crynodeb o'r adroddiad	Corff Penderfynu a Dyddiadau	Yn eithriedig ?	Aelod y Cabinet sydd yn gyfrifol am y portfolio (os yn berthnasol)	Cyfarwyddwr cyfrifol/ Awdur yr Adroddiad
	Diogelu, Integreiddio a Phartneriaethau, Gweithlu a Chynllun Gweithredu				nshire.gov.uk
CYNLLUN RHEOLI PERYGL LLIFOGYDD-2	Mae Adran S10.7 Deddf Rheoli Llifogydd a Dŵr 2010 yn ei gwneud yn ofynnol i bob Awdurdod Lleol gyhoeddi eu strategaeth a'u cynllun rheoli perygl llifogydd lleol. Bydd y strategaeth a'r cynllun (y cyfeirir ato fel y cynllun rheoli perygl llifogydd, FRMP-2) yn egluro lle rydym bellach o ran rheoli perygl llifogydd ac erydu arfordirol (FCERM), lle rydym am fod yn 2030 a sut y byddwn yn cyrraedd yno.	Cabinet 19 Chwe 2024	Nac ydy	Newid Hinsawdd, Datgarboneiddio a Chynaliadwyedd	Cyfarwyddwr Lle a Seilwaith Ben Kathrens, Rheolwr Amddiffyn Rhag Llifogydd Ac Amddiffyn yr Arfordir BKathrens@carmar thenshire.gov.uk
RHAGLEN GYFALAF PUM MLYNEDD 2024/25 - 2028/29	Ymgynghori â'r Pwyllgor Craffu Polisi ac Adnoddau ynghylch y Rhaglen Gyfalaf Pum Mlynedd.	Cabinet 19 Chwe 2024	Nac ydy	Cyng. Alun Lenny, Cabinet Member	Cyfarwyddwr Gwasanaethau Corfforaethol Chris Moore, Cyfarwyddwr Gwasanaethau Corfforaethol cmoore@carmarthe nshire.gov.uk
STRATEGAETH SWASANAETHAU CYMDEITHASOL 10 MLYNEDD 8	Rhoi gweledigaeth i'r aelodau ar sut y byddwn yn darparu swyddogaethau gwasanaethau cymdeithasol statudol yn ystod y degawd nesaf. Bydd y ddogfen yn	Cabinet 18 Maw 2024	Nac ydy	Cyng. Jane Tremlett, Aelod o'r Cabinet	Cyfarwyddwr Cymunedau Jake Morgan, Cyfarwyddwr y Gwasanaethau

_	-
Ξ	=
۵	<u>,</u>
7	Ś
<u>"</u>	5
	`
2	
_	5

Pwnc	Crynodeb o'r adroddiad	Corff Penderfynu a Dyddiadau	Yn eithriedig ?	Aelod y Cabinet sydd yn gyfrifol am y portfolio (os yn berthnasol)	Cyfarwyddwr cyfrifol/ Awdur yr Adroddiad
	rhoi manylion am y meysydd canlynol: Cyflwyniad, Datganiad Gweledigaeth, y gwasanaethau mae pobl yn eu derbyn, Modelau gofal Gwaith Cymdeithasol, Diogelu, Integreiddio a Phartneriaethau, Gweithlu a Chynllun Gweithredu				Cymunedau jakemorgan@carm arthenshire.gov.uk
POLISI RHEOLI'R TRYSORLYS A STRATEGAETH 2024/25	Er mwyn cydymffurfio ag adolygiad Cod Darbodaeth CIPFA ac adolygiad Cod Ymarfer CIPFA o ran Rheoli'r Trysorlys 2021.	Cabinet 15 Ebr 2024	Nac ydy	Cyng. Alun Lenny, Cabinet Member	Cyfarwyddwr Gwasanaethau Corfforaethol Anthony Parnell, Rheolwr Pensiwn a Buddsodiadau Gyllidol AParnell@carmarth enshire.gov.uk

Mae'r dudalen hon yn wag yn fwriadol

EITEM Khit 8 PWYLLGOR CRAFFU IECHYD A GWASANAETHAU CYMDEITHASOL

Dydd Mercher, 5 Gorffennaf 2023

YN BRESENNOL: Y Cynghorydd H.A.L. Evans (Cadeirydd)

Y Cynghorwyr:

M. Donoghue, A. Evans, M. James, H. Jones, B.A.L. Roberts, F. Walters, P.T. Warlow ac J. Williams

Hefyd yn bresennol:

Cynghorydd J. Tremlett, Aelod Cabinet dros Iechyd Gwasanaethau Cymdeithasol

Yr oedd y swyddogion canlynol yn gwasanaethu yn y cyfarfod:

R. Page, Uwch Reolwr Cymorth Busnes

S. Rees, Cyfieithydd Ar Y Pryd

J. Hawker, Swyddog Cymorth Digidol

M.S. Davies, Swyddog Gwasanaethau Democrataidd

R. Morris, Swyddog Cefnogi Aelodau

E. Bryer, Swyddog Gwasanaethau Democrataidd

Rhith-Gyfarfod - 10.00 yb - 10.15 yb

1. YMDDIHEURIADAU AM ABSENOLDEB

Derbyniwyd ymddiheuriadau am absenoldeb gan y Cynghorwyr B. Davies a K. Davies.

2. DATGANIADAU O FUDDIANNAU PERSONOL GAN GYNNWYS UNRHYW CHWIPIAU PLEIDIAU A RODDIR MEWN YMATEB I UNRHYW EITEM AR YR AGENDA

Ni chafwyd dim datganiadau ynghylch buddiannau personol na chwip waharddedig.

3. CWESTIYNAU GAN Y CYHOEDD (NID OEDD DIM WEDI DOD I LAW)

Dywedodd y Cadeirydd nad oedd dim cwestiynau wedi dod i law gan y cyhoedd.

4. ADRODDIAD BLYNYDDOL 2022/23 PWYLLGOR CRAFFU IECHYD A GWASANAETHAU CYMDEITHASOL

Cafodd y Pwyllgor Adroddiad Blynyddol ynghylch ei waith yn ystod blwyddyn y cyngor 2022/23. Roedd yr adroddiad wedi'i baratoi'n unol ag Erthygl 6.2 o Gyfansoddiad y Cyngor sy'n ei gwneud yn ofynnol i Bwyllgorau Craffu baratoi adroddiad blynyddol sy'n egluro gweithgareddau'r Pwyllgor dros y flwyddyn flaenorol.

Roedd yr adroddiad yn bwrw golwg gyffredinol ar raglen waith y Pwyllgor a'r materion allweddol a ystyriwyd yn ystod y flwyddyn. Yn ogystal, roedd yr



adroddiad yn rhoi manylion am sesiynau datblygu ac am ymweliadau safle a oedd wedi'u trefnu ar gyfer y Pwyllgor yn ogystal â data am bresenoldeb.

PENDERFYNWYD YN UNFRYDOL dderbyn Adroddiad Blynyddol y Pwyllgor Craffu - Gofal Cymdeithasol ac lechyd 2022/23.

5. GRWP GORCHWYL A GORFFEN Y PWYLLGOR CRAFFU IECHYD & GWASANAETHAU CYMDEITHASOL, DOGFEN CYNLLUNIO A CHWMPASU 2023/24

Atgoffwyd y Pwyllgor gan y Cadeirydd fod y Pwyllgor wedi cytuno i gynnal adolygiad ynghylch cynnydd mewn gordewdra yn ystod plentyndod, a hynny ar ôl cais am awgrymiadau ar gyfer prosiectau posibl y Grŵp Gorchwyl a Gorffen. Y teitl arfaethedig ar gyfer y prosiect oedd "Cychwyn Iach ac Egnïol".

Yn ogystal, roedd angen i'r Pwyllgor gadarnhau'r aelodau a ddylai fod yn rhan o'r Grŵp Gorchwyl a Gorffen, a ddylai gynnwys hyd at 7 aelod sy'n wleidyddol gytbwys.

Nodwyd bod cyfarfod cyntaf y Grŵp Gorchwyl a Gorffen wedi'i gynnal ar 18 Mai, 2023 pan oedd Cadeirydd ac Is-gadeirydd wedi cael eu penodi o blith aelodau'r Grŵp. Bydd swyddogion yr Adran Cymunedau, Addysg a Gwasanaethau Plant a'r Uned Gwasanaethau Democrataidd yn cefnogi gwaith y Grŵp Gorchwyl a Gorffen.

PENDERFYNWYD

- 5.1 cymeradwyo Dogfen Gwmpasu y Grŵp Gorchwyl a Gorffen;
- 5.2 cadarnhau nodau a chwmpas gwaith y Grŵp Gorchwyl a Gorffen;
- 5.2 bod aelodaeth y Grŵp Gorchwyl a Gorffen fel a ganlyn:-
 - Y Cynghorydd Hazel Evans (Cadeirydd)
 - Y Cynghorydd Hefin Jones
 - Y Cynghorydd Meinir James
 - Y Cynghorydd Louvain Roberts (Is-gadeirydd)
 - Y Cynghorydd John Jenkins Annibynnol
 - Y Cynghorydd Michelle Donoghue
 - Y Cynghorydd Rob Evans
- 5.3 Mai "Cychwyn lach ac Egnïol" (grŵp oedran 0-11 mlwydd oed) yw teitl y Ddogfen Gwmpasu.

6. EGLURHAD AM BEIDIO Â CHYFLWYNO ADRODDIAD CRAFFU

Cafodd y Pwyllgor eglurhad am beidio â chyflwyno'r adroddiad craffu canlynol.

Strategaeth Gwasanaethau Cymdeithasol 10 mlynedd

PENDERFYNWYD nodi'r eglurhad am beidio â chyflwyno'r adroddiad.

7. EITEMAU AR GYFER Y DYFODOL

PENDERFYNWYD nodi'r rhestr o eitemau ar gyfer y dyfodol a oedd i'w hystyried yn y cyfarfod nesaf ar 4 Hydref 2023.



8.	LLOFNODI YN GOFNOD CYWIR AR 7FED MEHEFIN, 2023	COFNODION Y CYFARFOD A GYNHALIWYD
	PENDERFYNWYD YN UNFRYDO gynhaliwyd ar 7 Mehefin, 2023 ga	L lofnodi cofnodion cyfarfod y Pwyllgor a an eu bod yn gywir.
	CADEIRYDD	DYDDIAD

